# WWW.SURVIVALEBOOKS.COM 750-136 DEPARTMENT OF THE ARMY TECHNICAL MANUAL

PROCEDURES FOR RAPID DEPLOYMENT, REDEPLOYMENT, AND RETROGRADE SMALL ARMS



HEADQUARTERS, DEPARTMENT OF THE ARMY MAY 1969

Page

TECHNICAL MANUAL No. 750-136 HEADQUARTERS
DEPARTMENT OF THE ARMY
WASHINGTON, D.C., 27 May 1969

Paragraph

### PROCEDURES FOR RAPID DEPLOYMENT, REDEPLOYMENT, AND RETROGRADE

### SMALL ARMS

CHAPTER	1.	INTRODUCTION	· · · · · · · · · · · · · · · · · · ·	1 1	1 1
		Purpose		1-1	1-1
		Scope		1-2	1-1
		Maintenance Form	as and records	13	1–1
		Special tools and e	quipment	1-4	1–1
		Reporting of equip	oment publication improvements	1-5	1-1
	2.	PREPARATION	INSTRUCTIONS FOR SHIPMENT: SURFACE VESSEL TRANS-		
		PORT		0.1	2-1
		General		2-1	2-1 2-1
		Preparation instru	ctions	2–2	
	3.	PROCESSING T	IME		3-1
	4.	LOADING DATA	A	- <b></b>	4-1
APPENDIX	A.	PREPARATION	INSTRUCTIONS FOR SHIPMENT: SURFACE VESSEL TRANS-		A-1
		PORT			
			LIST OF TABLES		_
Number			Title		Page 1-1
			Small Arms	<b></b>	3-1
3-1			Processing Time		3-1 4-1
4-1			Loading Data		A-1-2
A-1			Packaging Materials List		A-1-2 A-2-3
A-2-1			Packaging Materials List		
A-2-2			Preservation for Basic Issue Items		A-2-4
A-3-1			Packaging Materials List		A-3-3
A-3-2			Preservation for Basic Issue Items		A-3-4
A-4			Packaging Materials List	<del>-</del>	A-4-3
A-5			Packaging Materials List		A-5-3
			Packaging Materials List		A-6-3
			Packaging Materials List		A-7-3
			Packaging Materials List		A-8-3
			Packaging Materials List		A-9-3
			Preservation for Basic Issue Items		A-9-4
			Packaging Materials List.		A-10-2
			Packaging Materials List.		A-11-3
			Packaging Materials List.		A-12-3
			Packaging Materials List		A-13-3
			Packaging Materials List		A-14-3
			Packaging Materials List	-	A-15-3
			Preservation for Basic Issue Items.		A-15-4
			Packaging Materials List		A-16-3
			Packaging Materials List		
			Packaging Materials List		A-18-3
			Preservation for Basic Issue Items		
			Preservation for Basic Issue Items		
			Packaging Materials List		
			Preservation for Basic Issue Items		A-20-3
			Packaging Materials List		A-20-4
			Preservation for Basic Issue Items		A-21-3
			Packaging Materials List		A-21-4
A-21-2_			Preservation for Basic Issue Items	<b>-</b>	
			Packaging Materials List		A-22-3
A-22-2			Preservation for Basic Issue Items		A-22-4
A-23-1_			Packaging Materials List		A-23-3
A-23-2			Preservation for Basic Issue Items		A-23-4
A-24			Packaging Materials List		A-24-2
A-25			Packaging Materials List		A-25-3
A-26-1_			Packaging Materials List		A-26-3
			Preservation for Basic Issue Items		A-26-4

<sup>\*</sup>This manual supersedes TM 750-136, 5 September 1968, including all changes.

### William SURVIVALEBOOKS.COM

#### LIST OF TABLES-Continued

Number	Title	Pag
A-27-1		A-27-3
A-27-2	Preservation for Basic Issue Items	A-27-
A-28-1	Packaging Materials List	A-28-3
A-28-2	Preservation for Basic Issue Items	A-28-4
A-29	Packaging Materials List	A-29-3
A-30	Packaging Materials List	A-30-3
A-31	Packaging Materials List	A-31-3
A-32	Packaging Materials List	A-32-3
A-33	Packaging Materials List	A-33-3
A-34	Packaging Materials List	A-34-3
A-35		A-35-3
A-36		A-36-3
A-37		A-37-3
A-38-1		A-38-3
A-38-2		A-38-4
A-39-1		V-30-3
A-39-2		A_30_4
A-40		Δ409
A-41-1		A_41_3
A-41-2		A-41-0
A-42-1		V-41-4
A-42-2		A-42-3
A-43-1		A 49 9
A-43-2		A 49 9
A-44		A 44 9
A-45		A-44-3
A-46		A 46 9
		A-40-2
	LIST OF ILLUSTRATIONS	
A-1 through A-24-1	Shipping Container	A 24 2
A-24-2	Shipping Pallet	A-24-4
A-25 through A-36	Shipping Container A-25-3-	-A-26-4
A-37-1		A-37-4
A-37-2		A-37-4 A-37-5
A-37-3 through A-45		_A_45_9
A-46		-A-40-0

#### **CHAPTER 1**

#### INTRODUCTION

#### WARNING

CLEAR WEAPON before processing. Do not actuate toggles until weapon has been cleared. Inspect chamber to insure that it is empty and check to see that no ammunition is in position to be introduced. Avoid having live ammunition in vicinity of preservation area.

#### 1-1. Purpose

This manual establishes the instructions for a rapid method of preparing small arms for deployment, redeployment, or retrograde. Certain conditions will necessitate removal of military equipment from one geographic area to another within a short time frame. In the event of these conditions, normal packaging and preservation methods will not apply. Alternate methods and preservation procedures contained in Appendix A will be followed to afford protection against corrosion and deterioration for maximum period of 180 days. Application of this manual is prohibited unless directed by theater commander major Army commander, and/or higher headquarters. Small Arms for which instructions do not appear in this manual will be preserved and packaged in accordance with the instructions herein for a like item.

#### 1-2. Scope

This manual describes equipment, material, and packaging and preserving procedures for movement

involving transportation by surface vessel transport for small arms items listed below (See Table 1-1).

#### 1-3. Maintenance forms and records

Department of the Army forms and procedures used for equipment maintenance will be those prescribed by TM 38-750.

#### 1-4. Special tools and equipment

For special tools and equipment referenced in this manual, see TM 750-210.

### 1-5. Reporting of equipment publication improvements

Reporting of errors, omissions, and recommendations for improving this publication by the individual user is encouraged. Reports should be submitted on DA Form 2028 (Recommended Changes to DA Publications) and forwarded directly to the Commanding General, U.S. Army Weapons Command, ATTN: AMSWE-REE-S, Rock Island, Ill. 61201.

Table 1-1, Small Arms

FSN	LIN	Item description	Appendix
1005-014-0369	B49546	Bayonet, M6, W/Scabbard	A-1
1005-017-9701	B49272	Bayonet, M7, W/Scabbard	A-1
1005-072-5011	R95251		
1005-073-9421	R94977	Rifle, 5.56MM, M16A1, W/E	A-3
1005-077-1658	L91016	Machine Gun, Caliber .50 ACT, M3	A-4
1005-214-0934	R91244	Revolver, Cal38, 2" barrel, W/E	A-5
1005-317-2458	B49820	Bayonet M4, W/Scabbard	A-1
1005-317-2464	R91244	Revolver, Cal38, 4" barrel, W/Holster	A-6
1005-317-2468	N96604	Pistol, Cal38, Model M, W/E	A-5
1005-317-2471	R94840	Rifle, Cal22, Winchester Model 75, W/E	A-7
1005-317-2474	N96193		<b>A</b> -8
1005-322-9715	L91975	Machine Gun, Cal50, Browning M2, Heavy Barrel Flexible W/E	A-9
1005-322-9716	M75577	Mount, Tripod, Machine Gun Cal50, M3, W/E	A-10
1005-322-9718	M75440		
1005-322-9736	R95936	Rifle, Cal30-06 Winchester, Model 70	A-12
1005-345-6124	N96878	· · · · · · · · · · · · · · · · · · ·	A-13
1005-561-2003	N96741		A-14
1005-589-1271	R95114	Rifle, 7.62MM, M14, W/E	A-15
1005-602-0898	N96193	Pistol, Cal22, High Standard	A-16
1005-602-2105	L91564		A-17
1005-605-7710	L92386		A-18
1005-670-7670	D06435	Carbine, Cal30, M1 W/E	A-19

### WiWiWisSURVIVALEBOOKS.COM

### Table 1-1. Small Arms—Continued

FSN	LIN	Item description	Appendi
1005-670-7675	D06298	Carbine, Cal30, M2, W/E	A-19
1005-672-1643	L90742		A-19
1005-672-1649	L90742	Machine Gun Cal30, 1919A6, W/E	A-20
1005-672-1767	U56346	Submachine Gun, Cal45, M3, W/E	A-21
005-672-1771	U56346	Submachine Gun, Cal45, M3A1, W/E	A 99
005-673-3246	M74755	Mount, Machine Gun: A.A., Cal50, M63, W/E	A-23
005-673-7955	N96741	Pistol, Cal45, M1911, W/E	A 25
005-673-7965	N96741		A-20
005-674-1309	R96073		A-14
005-674-1425	R95525		A-20
005-677-9130	T39223		A-21
005-677-9140	T39223		A-28
005-677-9150	T39223		A-28
005-678-9828	R95388		A-28 A-29
005-679-6763	L92352	Machine Gun, 7.62MM: M73	A-29
005-691-1288	R91244	Revolver, Cal38, 4" barrel W/Holster	A-30
005-693-4854	L91427	Machine Gun, Cal50 Browning M2 HBTT	A-6
005-694-4123	R94703	Riffe, Cal22, Remington Model 40X, H-1 (M12)	A-17
005-710-5599	M75714	MT, Tripod, Machine Gun 7.62MM, M122.	A-31
005-711-6202	B68766		A-11
005-713-9823	L92386	Machine Gun, 7.62MM, M60	A-32
005-714-2393	L90879	Machine Gun, Cal30 Browning M1919A4 Flexible	A-33
005-716-2946	L90879	Machine Gun, Cal30 M37	A-34
005-726-5666	R91107		A-35
005-726-5687	R91244	Revolver, Cal38, 2" barrel Revolver, Cal38, 4" barrel	A-36
005-726-5786	R91107	Revolver, Cal38, 2" barrel	A-36
005-736-7841	N96330	Pistol, Cal22 Ruger, Mark I	A-36
005-738-3026	N96878	Pistol, Cal45, M1911A1, W/E	A-16
005-831-1267	N96193	Pistol, Cal22 Smith & Wesson M46	A-13
005-840-3758	R94840	Rifle, Cal22, Remington, Model 513T, W/E	A-16
005-840-7304	R91244	Revolver, Cal38, 4" barrel, W/Holster	A-7
005-856-6885	R94967	Rifle, 5.56MM, M16, W/E	A-6
005-869-8816	L92352	Machine Gun, 7.62MM, M73 Fixed W/O Suppressor	A-3
005-903-0751	L92323	Machine Gun, 7.62MM, M134	A-30
005-909-3002	L92260	Machine Gun, 7.62MM, M60D	A-37
005-930-5595	A89819	Sub-Machine Gun, 5.56MM, CAR-15, W/E	A-33
005-937-5839	R91315	Revolver, Cal38, 4" barrel	A-38
005-937-5840	R91308	Revolver, Cal38, 2" barrel	A-30
005-937-7323		Machine Gun, 7.62MM, M73A1	A-30
005-937-8777	Not assigned	Rifle, 7.62MM, M14, W/Telescope M84 and Mount W/E	A-30
005-952-4063	T39223	Shotgun, 12 Gage, Riot Type, Stevens, Model 77E, W/E	
010-691-1382	L44575	Tourshor Cronsda 40MM M70 W/E	A-40
010-912-3014	L44580	Launcher, Grenade, 40MM, M79, W/E Launcher, Grenade, 40MM, XM148	A-41
055-575-0064	L45260	Launcher, Grenade, 40MM, AM148	A-42
055-591-0217	L45260	Launcher, Rocket, 3.5, M20, W/E  Launcher, Rocket, 3.5, M20B1, W/E	A-43
055-840-1841	L45260	Launcher Rocket 25 M20A1 W/F	A-43
055-840-1842	L45260	Launcher, Rocket, 3.5, M20A1, W/E	A-43
095-726-5657	N97152	Launcher, Rocket, 3.5, M20A1B1, W/E	A-43
095-726-5820	N97015	Pistol, Pyrotechnic, AN-M8, W/Mount	A-44
095-897-8755	Q12722	Pistol, Pyrotechnic, AN-M8	A-45
~~~ ONI -0100	Ø-2144	Rack Storage, Small Arms	A-46

#### **CHAPTER 2**

# PREPARATION INSTRUCTIONS FOR SHIPMENT: SURFACE VESSEL TRANSPORT

#### 2-1. General

- a. This chapter provides instructions for preservation, packaging, packing and deprocessing as it applies to rapid deployment, redeployment, and retrograde.
- b. The instructions herein apply to packaging in a limited sense since the packaging will sustain serviceability of the item for a maximum of 180 days. The instructions include:
  - (1) Cleaning and drying.
- (2) Preservative application which is the use of protective measures to prevent deterioration resulting from exposure to atmospheric conditions during shipment and storage.
- (3) Packaging which includes the use and marking of wrapping materials and interior containers.
- (4) Packing which includes the use of exterior shipping containers, assembling items or packages of items therein and marking of shipping containers.

#### 2-2. Preparation instructions

- a. General. Each item will be processed in accordance with the step-by-step procedure outlined in the applicable preparation instructions. The applicable preparation instructions, together with the associated packaging material lists for a specific item, are indicated by the appendix number in table 1-1. Local reproduction of Appendix A (checklist) and/or B, where applicable, is authorized.
- b. List of Materials. A list of the necessary preservation, packaging, and packing material required to process items is included in a table following each end item processing procedure.
  - c. Preparation for Quarantine Inspection.
- (1) All equipment, and/or containers, will be completely free of soil when loaded on ships.
- (2) All containers, such as CONEX, sea vans, and other containers, will be cleared of all spilled grain, food stuff, or soil before being loaded with retrograde cargo or returned empty to CONUS.
- (3) Wood containers and packing material will be inspected for termite, wood borer, or other insect infestation before being packed in larger containers, or loaded on ships. Under no consideration will infested wood or packing material be used.
- (4) All containers and packing material will be inspected immediately prior to packing to assure the absence of rodents, snakes, snails, other animals, or insects.

- (5) Only authorized packing material will be used. In no instance will native grasses or fibers be used. All packing material will be stored to prevent infestation by insects or rodents.
- (6) All open containers more than 10 cubic feet that will be shipped separately will be treated as follows:
- (a) Diazinon dust 2 percent, 6840-753-5038, unit of issue 25-pound pail, will be applied to the interior of each container, at the rate of 4 pounds per 1,000 square feet; precautions should be taken not to exceed this amount. The insecticide should be evenly applied to the floor and the surface of the containers. Application directed toward the walls and upper corners will help reduce the possibility of quarantinable pest insects being transported. Dust can be applied with either duster, manually operated, rotary fan, 3740-132-5935, or duster, manually operated, tubular pump, 3740-132-5936. The latter is more satisfactory for smaller boxes.
- (b) Rodenticide, bait block diphacinonaparaffin, 8 ounce, 6840-089-4664, unit of issue 20-pound box, will be used in containers.
- 1. One block will be placed near the center of each CONEX or applicable smaller container. The red tape attached to the block will be led to the outside of the container in such a manner as to be clearly visible when the container is closed.
- 2. In large container, van, etc., one block will be used for each 5 linear feet, evenly spaced throughout the length of the container. The block nearest the opening will have its red tape led to the outside so as to be clearly visible.

#### NOTE

In the event vans or larger containers are loaded with CONEX or smaller containers that have already been treated, 3 bait blocks will be used, evenly spaced throughout the length of the container. The block nearest the door to have its red tape led to the outside so as to be clearly visible.

- (7) All closed containers more than 10 cubic feet that will be shipped separately will be treated as follows:
- (a) Insecticide dichlorvos strips, 6840-142-9438, 2 inch, unit of issue 144 per case, will be

### WWW<sub>!</sub>SURVIVALEBOOKS.COM

attached to the interior of each closed container at the rate of 5 linear inches of strips, per CONEX. Equal or lesser amounts should be used for smaller containers. Strips should be attached to the ceiling of CONEXES and to areas offering the greatest amount of open space in other containers.

#### NOTE

First procurement will be 2-inch strips which should be used at the rate of 3 per CONEX.

- (b) Instructions on use of rodenticide, bait block in closed containers will have areas treated as shown in paragraph (6)(b).
- (8) Large items of equipment such as tanks, trucks, aircraft, etc., will have inclosed areas treated as in (7) above.
- (9) Supplies and equipment listed should be available in the Command.
- (10) In the event these instructions are at variance with the Command regulations regarding shipment of retrograde cargo, the Command entomologist should be consulted. Technical assistance and advice regarding these instructions should be obtained from the Command entomologist.
- (11) Personnel involved in applying the dust, strips, and bait blocks will wear gloves, protective clothing, and respirators as recommended by the Post Surgeon or Safety Officer.
  - $d. \ Depreservation \ of \ Material.$
- (1) Collection and disposal of insecticides and rodenticides during unpacking operations.
- (a) All containers which have a red tape extending from the container opening have been treated with 2 percent diazinon dust or dichlorvos strip insecticide and contain one or more blocks of rodenticide, diphacinona-paraffin, with a red tape

- attached. Removal of this material is necessary before individual items are unpacked or equipment is processed.
- (b) The following procedures will be followed for removal of dust and bait blocks.
- 1. On opening the container treated with diazinon dust and rodenticide, a vacuum cleaner will be used to collect the diazinon dust as the individual items or packages are removed from the containers. The dust should be removed from each package.
- 2. After all of the contents have been removed and cleaned, the inner surfaces of the container will be vacuumed to remove all remaining dust.
- 3. Rodenticide bait blocks will be removed during the unpacking operation.
- 4. All dust and bait blocks will be stored in separate closed containers for collection by the Post Engineer for proper disposal.
- 5. Personnel involved in removing the dust and bait blocks will wear gloves, protective clothing, and respirators as recommended by the Post Surgeon or Safety Officer.
- (c) The following procedure will be followed for removal of dichlorvos strips and bait blocks.
- 1. Dichlorvos strips and bait blocks will be removed during the unpacking operation.
- 2. All strips and bait blocks will be stored in separate containers for collection by the Post Engineer for proper disposal.
- 3. Personnel in removing the strips and bait blocks will wear gloves, protective clothing, and respirators as recommended by the Post Surgeon or Safety Officer.
- (2) The Post Engineer or Surgeon should be notified immediately of living or dead insects, rodents or other animals that are found during unpacking operations.

### **CHAPTER 3**

### PROCESSING TIME

The man-hour requirements shown in table 3-1 are based on an average for the equipment covered in table 1-1. The use of table 3-1 will help to establish the total time and manpower requirements for processing these items of equipment.

Table 3-1. Processing Time

Table 3-1. Processing Time				
FSN	Item description	Man-hours		
1005-014-0369	Bayonet, M6, W/Scabbard			
1005-017-9701	Bayonet, M7, W/Scabbard			
.005-072-5011	Rifle, 7.62MM, M14A1, W/E	1		
005-073-9421	Rifle, 5.56MM, M16A1, W/E	1		
005-077-1658	Machine Gun, Cal50, ACT M3	1		
005-214-0934	Revolver, Cal38, 2'' barrel, W/E	•		
005-317-2458	Bayonet M4, W/Scabbard			
005-317-2464	Revolver, Cal38, 4'' barrel, W/Holster			
005-317-2468	Pistol, Cal38, Model M, W/E			
005-317-2471	Rifle, Cal22, Winchester Model 75, W/E	1		
005-317-2474	Pistol, Automatic, Cal22, High Standard Supermatic			
005-322-9715	Machine Gun, Cal50. Browning M2, Heavy Barrel, Flexible W/E	1		
005-322-9716	Mount, Tripod Machine Gun, Cal50, M3, W/E	1		
005-322-9718	MT, Tripod, Machine Gun, Cal30 M2, W/E	1		
005-322-9736	Rifle, Cal30–06 Winchester, Model 70	1		
005-345-6124	Pistol, Cal45, M1911A1 NM, W/E			
005-561-2003	Pistol, Cal45, M1911A1, W/E			
005-589-1271	Rifle, 7.62MM, M14 W/E	1		
005-602-0898	Pistol, Cal22 High Standard			
005-602-2105	Machine Gun, Cal50 Browning M2, HB TT (M45)	1		
005-605-7710	Machine Gun, 7.62MM: M60, W/E	1		
005-670-7670	Carbine, Cal30, M1, W/E	1		
005-670-7675	Carbine, Cal30, M2, W/E	1		
005-672-1643	Machine Gun, Cal30 Browning M1919A4, Flexible W/E	1		
005-672-1649	Machine Gun, Cal30, 1919A6, W/E	1		
005-672-1767	Sub-Machine Gun, Cal45, M3, W/E	1		
005-672-1771	Sub-Machine Gun, Cal45, M3A1, W/E	1		
005-673-3246	Mount, Machine Gun: A.A., Cal50, M63, W/E	1		
005-673-7955	Pistol, Cal45, M1911, W/E			
005-673-7965	Pistol, Cal45, M1911A1, W/E			
005-674-1309	Rifle, Cal30, Automatic, Browning M1918, A2, W/E	1		
05-674-1425	Rifle, Cal30, M1, W/E	1		
005-677-9130	Shotgun, 12 Gage, Riot Type, M520A, W/E	1		
005-677-9140	Shotgun, 12 Gage, Riot Type, Stevens M620A, W/E	]		
05-677-9150	Shotgun, 12 Gage, Riot Type, Winchester M1912 W/E	]		
05-678-9828	Rifle, 7.62MM, M14 National Match, W/E	1		
005-679-6763 005-691-1288	Machine Gun, 7.62MM: M73	1		
05-693-4854	Revolver, Cal. 38, 4" barrel W/Holster			
05-694-4123	Machine Gun, Cal50 Browning, M2 HBTT	1		
05-710-5599	Rifle, Cal22, Remington Model 40X, H-1 (M12)MT, Tripod, Machine Gun 7.62MM, M122	]		
05-711-6202	M1, Tripou, Macinie Gui 7.02/MM, M122	]		
05-713-9823	Bipod, Rifle M2 Machine Gun, 7.62MM, M60			
05-714-2393	Machine Gun, Cal30 Browning M1919, A4, Flexible	1		
05-716-2946	Machine Gun, Cal. 30 M27	1		
05-726-5666	Machine Gun, Cal30, M37	1		
005-726-5687	Revolver, Cal38, 4" barrel			
005-726-5786	Revolver, Cal38, 4 barrel			
005-736-7841	Pistol, Cal22 Ruger, Mark I			
005-738-3026	Pistol, Cal. 45, M1911A1, W/E			
005-831-1267	Pistol, Cal22 Smith & Wesson M46			
005-840-3758	Riffe, Cal22, Remington, Model 513T, W/E	1		
005-840-7304	Revolver, Cal38, 4" barrel W/Holster	1		

### 

Table 3-1. Processing Time—Continued

FSN	Item description	Man-hours
1005-856-6885	Rifle, 5.56MM, M16, W/E	1
1005-869-8816		1
1005-903-0751		1
1005-909-3002	Machine Gun, 7.62MM, M60D	1
1005-930-5595		1
1005-937-5839	Revolver, Cal. 38, 4" barrel	1/2
1005-937-5840	Revolver, Cal38, 2" barrel	1,4
1005-937-7323	Machine Gun, 7.62MM, M73A1	1
1005-937-8777		
1005-952-4063	Shotgun, 12 Gage, Riot Type, Stevens Model 77E, W/E	1
1010–691–1382		1
1010-912-3014	Launcher, Grenade, 40MM, XM148	1
1055-575-0064		1
1055-591-0217	Launcher, Rocket 3.5, M20B1, W/E	1
1055-840-1841		1
1055-840-1842	Launcher, Rocket 3.5, M20A1B1, W/E	1
.095-726-5657	Pistol, Pyrotechnic AN-M8, W/Mount	1/2
095-726-5820		3/2
095-897-8755	Rack Storage, Small Arms	1

### **CHAPTER 4**

### LOADING DATA

Table 4-1 contains loading data, i.e., weight and cargo volume to be used by the transport planner to determine surface vessel space requirements.

	Table 4-1. Loading Data						
FSN	Shipping unit	Weight (lbs	Cubic ft	Length (in.)	Width (in.)	Height (in.)	
1005-014-0369	Bayonet, M6, W/Scabbard	1, 000, 00	37. 000	571/4	$47\frac{3}{4}$	25%	
1005-017-9701	Bayonet, M7, W/Scabbard	1, 000, 00	37. 000	571/4	473/4	25%	
1005-072-5011	Rifle, 7.62MM, M14A1, W/E	842. 00	49. 260	49	451/2	401/8	
1005-073-9421	Rifle, 5.56MM, M16A1, W/E	496, 00	51. 079	59	421/2	$35\frac{1}{8}$	
1005-077-1658	Machine Gun Caliber .50, ACT M3	770. 00	30. 000	$63\frac{1}{2}$	$27\frac{1}{4}$	31%	
1005-214-0934	Revolver, Cal38, 2" barrel, W/E	234, 00	16. 580	361/4	$27\frac{3}{4}$	$28\frac{1}{2}$	
1005-214-0954	Bayonet, M4, W/Scabbard	1, 000. 00	37. 000	571/4	473/4	25%	
1005-317-2464	Revolver, Cal38, 4" barrel, W/Holster	315. 00	24. 660	373/4	341/4	$32\frac{1}{2}$	
1005-317-2468	Pistol, Cal38, Model M, W/E	234. 00	16. 580	361/4	273/4	281/2	
1005-317-2471	Rifle, Cal22 Winchester Model 75, W/E	946. 00	58. 520	50	451/2	45%	
1005-317-2474	Pistol, Automatic, Cal22, High Standard Supermatic	507. 00	18. 940	39	$31\frac{1}{4}$	$25\frac{5}{8}$	
1005-322-9715	Machine Gun, Cal50, Browning M2, Heavy barrel Flexi-						
1000 022 3113	ble, W/E	1, 208. 00	37. 000	60¾	301/2	36%	
1005-322-9716	Mount, Tripod, Machine Gun, Cal50, M3, W/E	1, 000. 00	37. 987	511/4	341/2	$35\frac{1}{8}$	
1005-322-9718	Mount, Tripod, Machine Gun, Cal30, M2, W/E	677. 00	34. 062	491/2	33½	351/8	
1005-322-9736	Rifle, Cal30–06 Winchester, Model 70	1, 000. 00	54. 470	51	411/2	451/8	
1005-345-6124	Pistol, Cal45, M1911A1, National Match, W/E	435. 00	16. 580	$36\frac{1}{4}$	$27\frac{3}{4}$	$28\frac{7}{8}$	
1005-561-2003	Pistol, Cal45, M1911A1, W/E	406. 00	16. 580	361/4	$27\frac{3}{4}$	28½	
1005-589-1271	Rifle, 7.62MM, M14, W/E	732. 00	49. 260	49	$45\frac{1}{2}$	$35\frac{1}{8}$	
1005-602-0898	Pistol, Cal22 High, Standard	545. 00	18. 070	39	$31\frac{1}{4}$	25%	
1005-602-2105	Machine Gun, Cal50, Browning M2, HB TT (M45)	868. 00	31. 000	50¾	313/4	35%	
1005-605-7710	Machine Gun, 7.62MM, M60, W/E	725. 00	46. 271	50½	41	$39\frac{1}{8}$	
1005-670-7670	Carbine, Cal30, M1, W/E	886. 00	57. 662	53	451/2	$42\frac{1}{8}$	
1005-670-7675	Carbine, Cal. 30, M2, W/E	886. 00	57. 662	53	$45\frac{1}{2}$	$42\frac{1}{8}$	
1005-672-1643	Machine Gun, Cal30, Browning M1919A4, Flexible W/E	1, 170. 00	46. 231	53	$39\frac{3}{4}$	37%	
1005-672-1649	Machine Gun, Cal30, 1919A6, W/E	1, 195. 00	43. 263	49%	39%	$37\frac{7}{8}$	
1005-672-1767	Submachine Gun, Cal. 45, M3, W/E	1 .	12. 670	$32\frac{3}{4}$	28	$23\frac{7}{8}$	
1005-672-1771	Submachine Gun, Cal45, M3A1, W/E	385. 00	12.670	$32\frac{3}{4}$	28	23%	
1005-673-3246	Mount, Machine Gun: A.A., Cal50, M63, W/E	1, 000. 00	40. 055	47	$36\frac{1}{4}$	39	
1005-673-7955	Pistol, Cal45, M1911, W/E	385. 00	16. 580	$36\frac{1}{4}$	$27\frac{3}{4}$	$28\frac{1}{2}$	
1005-673-7965	Pistol, Cal45, M1911A1, W/E	406. 00	16. 580	$36\frac{1}{4}$	$27\frac{3}{4}$	$28\frac{1}{2}$	
1005-674-1309	Rifle, Cal30, Automatic Browning, M1918, A2, W/E	940. 00	44. 337	52	$44\frac{1}{2}$	331/8	
1005-674-1425	Rifle, Cal30, M1, W/E	990. 00	49. 579	491/2	46	375/8	
1005-677-9130	Shotgun, 12 Gage, Riot Type, M520A, W/E	954. 00	70. 635	53	$45\frac{1}{2}$	$47\frac{1}{8}$	
1005-677-9140	Shotgun, 12 Gage, Riot Type, Stevens M620A, W/E	954. 00	70. 635	53	$45\frac{1}{2}$	471/8	
1005-677-9150	Shotgun, 12 Gage, Riot Type, Winchester M1912, W/E	954, 00	70. 635	53	$45\frac{1}{2}$	$47\frac{1}{8}$	
1005-678-9828	Rifle, 7.62MM, M14 National Match, W/E	706. 00	49. 260	49	$45\frac{1}{2}$	$35\frac{1}{8}$	
1005-679-6763	Machine Gun, 7.62MM, M73	830. 00	28. 519	39¾	$34\frac{1}{4}$	$35\frac{1}{8}$	
1005-691-1288	Revolver, Cal38, 4" barrel W/Holster	315. 00	24. 660	37¾	$34\frac{1}{4}$	$32\frac{1}{2}$	
1005-693-4854			31. 000	50¾	$31\frac{3}{4}$	35%	
1005-694-4123	Rifle, Cal22, Remington Model 40X, H-1 (M12)	1, 000. 00	58. 699	55	411/2	451/8	
1005-710-5599			34. 062	491/2	$33\frac{1}{2}$	351/8	
1005-711-6202		1	50. 455	481/8	40%		
1005-713-9823	* /	642. 00	41. 728	481/2	38	391/8	
1005-714-2393		990. 00	46. 231	53	46	37%	
1005-716-2946			43. 589	461/2	40¾		
1005-726-5666		495. 00	18. 730	39	$29\frac{1}{4}$	28%	
1005-726-5687			18. 730	39	$29\frac{1}{4}$	28%	
1005-726-5786			18. 730	39	291/4		
1005-736-7841		545. 00	18. 070	39	311/4	25%	
1005-738-3026			16. 580	361/4	27¾	28%	
1005-831-1267		545. 00	18. 070	39	311/4		
1005-840-3758		906. 00	58. 520	50	451/2	45%	

Table 4-1. Loading Data—Continued

FSN	Shipping unit	Weight (lbs)	Cubic ft	Length (in.)	Width (in.)	Height (in.)
1005-840-7304 1005-856-6885	Revolver, Cal38, 4" Barrel, W/Holster Rifle, 5.56MM, M16, W/E	315. 00 496. 00	24. 660 51. 079	37¾ 59	34¼ 42½	32½ 35½
1005-869-8816 1005-903-0751 1005-909-3002	Machine Gun, 7.62MM, M73 Fixed W/O Suppressor Machine Gun, 7.62MM, M134	750. 00 457. 00	28. 519 27. 620	$\frac{39\frac{3}{4}}{39\frac{3}{8}}$	$\frac{34\frac{1}{4}}{37\frac{3}{4}}$	$35\frac{1}{8}$ $32\frac{1}{8}$
1005-930-5595 1005-937-5839	Machine Gun, 7.62MM, M60D Sub-Machine Gun, 5.56MM, CAR-15, W/E Revolver, Cal38, 4" Barrel	617. 00 386. 00 566. 00	41. 728 19. 443 18. 730	$   \begin{array}{r}     48\frac{1}{2} \\     33\frac{1}{4} \\     39   \end{array} $	38 30¾ 2014	391/8 321/8
1005-937-5840 1005-937-7323	Revolver, Cal38, 2'' Barrel Machine Gun, 7.62MM, M73A1	495. 00 800. 00	18. 730 18. 730 28. 519	39 39¾	$   \begin{array}{c}     29\frac{1}{4} \\     29\frac{1}{4} \\     34\frac{1}{4}   \end{array} $	28% $28%$ $35%$
1005-937-8777 1005-952-4063 1010-691-1382	Rifle, 7.62MM, M14, W/Telescope M84 and Mount W/EShotgun, 12 Gage, Riot Type Stevens, Model 77E, W/ELauncher, Grenade, 40MM, M79, W/E	822. 00 954. 00 958. 00	49. 260 55. 078 40. 800	49 47	45½ 43½	351/8 451/8
1010-912-3014 1055-575-0064	Launcher, Grenade, 40MM, XM148 Launcher, Rocket 3.5, M20, W/E	330. 00 450. 00	15. 000 45. 000	53 36¼ 57	$45\frac{1}{2}$ $28\frac{3}{4}$ $34\frac{3}{4}$	$37\frac{1}{8}$ $24\frac{1}{8}$ $40\frac{3}{8}$
1055-591-0217 1055-840-1841 1055-840-1842	Launcher, Rocket 3.5, M20B1, W/E Launcher, Rocket 3.5, M20A1, W/E Launcher, Rocket 3.5, M20A1B1, W/E	450. 00 450. 00 450. 00	45. 000 45. 000	57 57	34¾ 34¾	40% 40%
1095-726-5657 1095-726-5820	Pistol, Pyrotechnic, AN-M8, W/Mount	373. 00 293. 00	45. 000 19. 070 19. 070	57 31¾ 34¾	$34\frac{3}{4}$ $31\frac{3}{4}$ $31\frac{3}{4}$	40% $30%$ $29%$
1095-897-8755	Rack Storage, Small Arms	380. 00	90. 000	69	48	45

### APPENDIX A

# PREPARATION INSTRUCTIONS FOR SHIPMENT: SURFACE VESSEL TRANSPORT

Each end item will be processed in accordance with the step-by-step procedure outlined in the applicable preparation instructions (apps. A-1 through A-46).

### APPENDIX A-1

# PREPARATION INSTRUCTIONS FOR SHIPMENT: SURFACE VESSEL TRANSPORT

	FSN ITEM DESCRIPTION		
Г	7 1005-014-0369 Bayonet M6 W/Scabbard.		
Γ	1005-017-9701 Bayonet M7 W/Scabbard.		
į	1005-317-2458 Bayonet M4 W/Scabbard.		
DDE	SERVED:		
rne	(Month) (Day) (Year)		
PRE	SERVED FOR A MAXIMUM OF 180 DAYS		
NOT	E:		
]	Function: Relates to instructions to be accomplished in preparation of the equipment Mech:  For initials of mechanic or responsible processing personnel to indicate completed.	function	has been
-	Insp: For initials of inspector certifying that function has been completed as indicate or processing personnel.	ed by the	meename
Step	Function	Mech	Insp
	a. Unit Responsibility.		
1	Assure that bayonets and scabbards are in good condition.		
2	Deliver bayonets and scabbards to designated processing area.		
3	Unit Commander or representative will remain with equipment until acceptance	i	
9	by responsible preservation site personnel.		
	b. Cleaning, Preservation, Packaging, Packing, and Marking.		
1	Disassemble scabbard and bayonet as necessary to accomplish desired cleaning.		
2	Clean all metallic surfaces by wiping with rag (DDD-R-30) (7920-205-3570) saturated with dry-cleaning solvent (P-D-680) (6850-285-8012).		
3	Drain and dry with compressed air or wiping rag (DDD-R-30) (7920-205-3570).		
4	Fabricate a fiberboard box, (PPP-F-320) (8135-132-9067), 22" x 13" x 11".		
5	Cushioning material shall be located in bottom of container (PPP-C-843) (8135-855-6969) 13" x 22".		
6	Locate paper, volatile packaging (MIL-P-3420) (8135-985-7242) 13" x 22" on top of cushioning.		-
7	Place ten (10) bayonets with scabbards on layer of VCI alternating the bayonet handles end to end.		
8	Repeat the above operation for fifty (50) bayonets with scabbards.		
9	Material needed for 50 bayonets, 6 pieces of cushioning (PPP-C-843) (8135-855-6969), size 13" x 22" and 5 pieces of (MIL-P-3420) (8135-985-7242), 13" x 22", distributed as outlined in steps 5, 6 and 7.		
10	Close and seal all seams and manufacturer's joints of fiberboard box with pressure		
10	sensitive tape (PPP-T-60) (8135-890-9873) 2" x 131".		
11	Apply the following information on each fiberboard container with stencil ink		
11	(TT-I-559) (7510-161-0811):		
	Federal stock number		
	Item description		
	50 Each		
	Preserved on (month-day-year) for a maximum of 180 days		
	Gross Weight 55 Cube 2		

### 

Step	Function	Mech	Insp
12	Assemble exterior shipping container 54%" x 46%" x 22%" (See Figure A-1) with 8D nails (FF-N-105) (5315-010-6507) and apply skids with 10D nails (FF-N-105) (5315-010-6509).		
13	Pack (16) cartons containing (50) bayonet and scabbards into a cleated plywood box.		
14	Close container as specified with 8D nails (FF-N-105) (5315-010-6507).		
15	Apply three (3) steel strapping bands (QQ-S-781) (8135-283-0669), %" x 154" (3 required).		
16	Lock strapping with three (3) seals (8135–239–5293).		
17	Apply the following marking in 1" letters on cleated plywood box with stencil ink (TT-I-559) (7510-161-0811): Federal Stock Number		
İ	Item Description		
	Quantity		
	Preserved on (month-day-year) for a maximum of 180 days Gross Weight 1,000 lbs Cube 37		
18	Preparation instructions sheets shall be completed and placed in a waterproof envelope (MIL-B-131) (8135-282-0565), 10" x 12" and secured to the item/container in a conspicuous location.		
	c. Deprocessing.  Prior to placing this item in service, following receipt, deprocessing action will be in reverse of check list above.		

Table A-1. Packaging Materials List

FSN	Item description	Unit of use qty
**5315-010-6507 **5315-010-6509	Nail, General Purpose (FF-N-105) 8D 2%'' long, 50 pounds per carton	16 lb
**5510-220-6078 **5510-220-6194	Lumber, Soft Wood, (MM-L-751), 1" x 4"  Lumber, Soft Wood, (MM-L-751), 2" x 4"	7½ bf.
**5530-554-8709 6850-285-8012	Plywood, Soft Wood, (NN-P-530) 3/4" x 48" x 96" sheet Solvent, Dry Cleaning (P-D-680) 55 gallon drum	71 of
7510-161-0811 7920-205-3570	ink, Marking, Stencil, Black (TT-1-559) 1 gallon can	1/6 07
*8135-132-9067	Rag, Wiping (DDD-R-30), 50 pound bale Fiberboard, Corrugated (PPP-F-320), 48" x 96" sheet	(***)
**8135-239-5293 **8135-282-0565	Seal, Strapping, Closed Type W/O Ears, ¾'' x 1.7812 x 0.8075 wide 5000 per box Barrier Material, Water-proofed Flexible, (MIL-B-131) 36'' x 200 yard roll	3 ea
*8135-283-0669 *8135-855-6969	Strapping, Steel, Nailless (QQ-S-781) 3/" x 0.023" 100 pound coil	381/6 ft.
*8135-890-9873	Cushioning Material, Cellulosic (PPP-C-843), ¾" x 24" x 167 foot package Pressure Sensitive Tape, (PPP-T-60) 2" x 60 yard roll	33/ vd
*8135-985-7242 9310-160-7858	Paper, Volatile, Packaging (MIL-P-3420), 36" x 100 foot roll—Board, Stencil, UU-S-625, 100 sh———————————————————————————————————	31/6 ft.

<sup>\*</sup>Material requirements for 50 bayonets w/scabbards.

\*\*Material requirements for 800 bayonets with scabbards.

\*\*\*These items will be required in addition to the packaging materials listed above and will be used as needed.

#### Bill of Materials

Name	No. req'd	Material	Dimensions	FSN
Horizontal Cleats Verticle Cleats Ends Sides Top Bottom Skids	4 4 2 2 1 1 3		57¼'' x 47¾'' x ¾'' 57¼'' x 47¾'' x ¾''	5510-220-6078 5510-220-6078 5530-554-8709 5530-554-8709 5530-554-8709 5530-554-8709 5510-220-6194

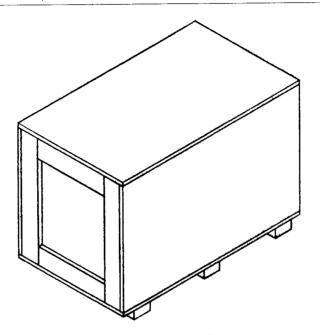


Figure A-1. Shipping container.

### APPENDIX A-2

# PREPARATION INSTRUCTIONS FOR SHIPMENT: SURFACE VESSEL TRANSPORT

	FSN ITEM DESCRIPTION		
	□ 1005–072–5011 Rifle, 7.62 Millimeter, M14A1, W/E.		
PRE	SERVED:		
PRE NOT	SERVED FOR A MAXIMUM OF 180 DAYS		
]	Function: Relates to instructions to be accomplished in preparation of the equipment Mech:  For initials of mechanic or responsible processing personnel to indicate completed.  Insp: For initials of inspector certifying that function has been completed as indicat or processing personnel.	function	has beer
Step	Function	Mech	Insp
	a. Unit Responsibility.		
$rac{1}{2}$	Assure that weapon is in operating condition prior to movement to processing site. Certify that weapon, magazines and containers are free of ammunition.		
3	Deliver weapon, complete with tools and equipment, to designated processing site.		
4	Unit commander or representative will remain with weapons until acceptance by responsible preservation site personnel.		
	b. Cleaning, Preservation, Packaging, Packing, and Marking.		
	WARNING		
	Before cleaning and packaging, be sure weapon is clear. Do not actuate trigger until weapon has been cleared. Inspect chamber to insure that it is empty and check to see that no ammunition is in position to be introduced. Avoid having live ammunition in vicinity of work area.		
1	Remove stabilizer, magazine and bipod.		
$\frac{2}{3}$	Disassemble weapon, as necessary in preparation for thorough cleaning.  Clean exterior surfaces of metal parts with a clean rag, (DDD-R-30) (7920-205-		
	3570) saturated with solvent cleaning compound (MIL-C-372) (6850-753-4806).		
4	Clean barrel bore, chamber and heavy contaminants of exterior surfaces with a snug fitting bristle brushes (1005-556-4174) and (1005-690-8441), saturated with solvent cleaning compound, (MIL-C-372) (6850-753-4806). Use rod furnished as "special tools".		
5	Further cleaning of metal part shall be accomplished by complete immersion in drycleaning solvent, (P-D-680) (6850-285-8012), accompanied by scrubbing and agitating or with a solvent-saturated rag, (DDD-R-30) (7920-205-3570).		
6	Rinse parts with clean dry-cleaning solvent, (P-D-680) (6850-285-8012).		
7	Drain and dry clean parts with dry compressed air or with wiping rags, (DDD-R-30) (7920-205-3570). The barrel bore and chamber shall be dried with cleaning swabs (1005-288-3565). All cleaned surfaces shall be dried prior to preservative application.		
8	Cleaning of canvas, webbing, synthetic materials, and wood shall be by any process or combination of processes which will accomplish thorough cleaning without damage to the item(s) (brushing, wiping, etc.).		

### WTW/5W/3SURVIVALEBOOKS.COM

Step	Function	Mech	Insp
9	Apply general purpose lubricating oil, (VV-L-800) 9150-281-2007, to all metallic surfaces by any applicable procedure. Excess oil shall be drained prior to packag-		
10	ing. Insert a VCI treated bore tube, (1005-336-0225), into bore of barrel bending protruding portion over the muzzle end.		
11	Fold sling and wrap with a piece of volatile paper (MIL-P-3420) (8135-985-7242), 8" x 12".		
12	Wrap weapon with a piece of volatile paper (MIL-P-3420) (8135-985-7242), 18" x 48".		
13	Insert weapon and sling, minus stabilizer and bipod, into a barrier bag (MIL-B-131) (8135-282-0565), 12" x 50".		
14	Close bag by heat sealing.		
15	Wrap stabilizer and bipod in volatile paper (MIL-P-3420) (8135-985-7242), 18" x 36".		
16	Overwrap stabilizer and bipod in cushioning material (PPP-C-843) (8135-855-6969), 18" x 36" (3 pieces required).		
17	Secure cushioning material with pressure sensitive tape (PPP-T-60) (8135-890-9873), $2'' \times 6''$ (4 pieces required).		
18	Insert cushioned stabilizer and bipod in barreir bag (MIL-B-131) (8135-282-0565), 10" x 18".		
19	Close bag by heat sealing.		
20	Wrap each bagged weapon with cushioning material (PPP-C-843) (8135-855-6969), 18" x 48" (3 pieces required).		
21	Secure in place with pressure sensitive tape (PPP-T-60) (8135-890-9873), 2" x 6" (4 pieces required).		
22	Position four (4) bag cushioned weapons alternately in a corrugated fiberboard box (PPP-F-320) (8135-132-9067), 45\%'' x 21\%'' x 5\%''.		
23	Cover weapons with cushioning material (PPP-C-843) (8135-855-6969), 22" x 46".		
24	Position one piece of corrugated fiberboard (PPP-F-320) $(8135-132-9067)$ , $21'' \times 45''$ in container.		
25	Position cushioning material (PPP-C-843) (8135-855-6969), 24" x 48".		
26	Clean, dry, preserve and package Basic Issue Items in accordance with Table A-2-2, and as specified herein.		
27	Wrap items 1, 2, and 3 (table A-2-2) in a piece of volatile paper (MIL-P-3420) (8135-985-7242), 6" x 10".		
28	Place items 1 through 7 (table A-2-2) in a barrier bag (MIL-B-131)(8135-282-0565), 10" x 12".		
29	Wrap magazines, item 8 (table A-2-2) in volatile paper (MIL-P-3420) (8135-985-7242), 9" x 9" (5 pieces required).		
30	Insert magazines in a barrier bag (MIL-B-131) (8135-282-0565), 10" x 12".		
31	Close bag by heat sealing.		
32	Position four (4) sets of bagged bipods and four (4) sets of Basic Issue Items into container.		
33	Cover bagged items with cushioning material (PPP-C-843) (8135-855-6969), 24" x 48".		
34	Close box and seal with pressure sensitive tape (PPP-T-60) (8135-890-9873), 2" x 48" (2 pieces required).		
35	The following marking shall be applied to each unit container with ink, marking, stencil, black (TT-I-559) (7510-161-0811): 1005-072-5011		
	Rifle, 7.62 Millimeter, M14A1, W/E 4 Each		
	Preserved on (month-day-year) for a maximum of 180 days Gross Weight 66.00 Cube 3.500		

Step	Function	Mech	Insp
36	Assemble shipping container $46^{\prime\prime}$ x $44^{\prime\prime}$ x $35^{\prime\prime}$ (see fig. A-2) utilizing 8D nails (FF-N-105) (5315-010-6507).		
37	Pack ten (10) rifle containers, unit packaged as above, in assembled shipping container.		
38	Close container with 8D nails (FF-N-105) (5315-010-6507).		
39	Apply steel strapping (QQ-S-781) (8135-283-0669), "" x 164" (3 pieces required).		
40	Secure strapping with seals (8135–239–5293) (3 required).		
41	The following marking shall be applied to each shipping container with minimum size 1" letters using ink, marking, stencil, black (TT-I-559) (7510-161-0811): 1005-072-5011		
	Rifle, 7.62 Millimeter, M14A1, WE		
	40 Each		
	Preserved on (month-day-year) for a maximum of 180 days		
	Gross Weight 842.00 Cube 49.260		
42	Preparation instructions sheets shall be completed and placed in a waterproof envelope (MIL-B-131) (8135-282-0565), size 10" x 12" and secured to the item/container in a conspicuous location.		
	c. Deprocessing. Prior to placing this item in service, following receipt, deprocessing action will be in reverse of check list above.		

Table A-2-1. Packaging Materials List

FSN	Item description	Unit of use qty
1005 000 2565	Swab, Small Arms Cleaning, 2½" x 2½", 1,000 Per Package	3 ea.
1005-288-3565	Tube, Bore, VCI Treated, .190D x 28½"	1 ea.
1005-336-0225	Brush Cleaning, Small Arms: Bore	1 ea.
*1005-556-4174	Brush, Cleaning, Small Arms: Chamber	1 ea.
*1005-690-8441	Nail, General Purpose (FF-N-105) 8D, 2%" Long, 50 Pound Carton	½ lb.
*5315-010-6507	Nail, General Purpose (FF-N-105), 16D, 3¼" Long, 50 Pound Carton	⅓ lb.
*5315-010-6511	Nail, General Purpose (FF-N-105), 6D, 1%" Long, 50 Pound Carton	⅓ lb.
*5315-161-8607	Nail, General Purpose (FF-N-103), 617, 178 Long, 50 Tound Carvon	8 bf.
*5510-220-6078	Lumber, Soft Wood (MM-L-751), 1" x 4"	13¼ bf.
*5510-220-6226	Lumber, Soft Wood, 4" x 4" (MM-L-751)	, -
*5530-554-8709	Plywood, Soft Wood (NN-P-530) 34" x 48" x 96" Sheet	1 pt.
6850-285-8012	Solvent, Dry Cleaning (P-D-680) 55 Gallon Drum	-
6850-753-4806	Cleaning Compound Solvent (MIL-C-372), 55 Gallon Drum	(***).
7510-161-0811	Ink, Marking, Stencil, Black (TT-I-559), 1 Gallon Can	(***).
7920-205-3570	Rag, Wiping (DDD-R-30), 50 Pound Bale	
**8135-132-9067	Fiberboard, Corrugated (PPP-F-320), 48" x 96" Sheet	$32\frac{1}{2}$ sf.
*8135-239-5293	Seal, Strapping, Closed Type W/O Ears, 3/1 x 1.7812 x 0.8075 Wide, 5,000 Per Box	3 ea.
8135-282-0565	Barrier Material Water-Vaporproofed Flexible (MHL-B-131), 36" x 200 Yard Roll	1 %4yu.
*8135-282-0565	Barrier Material Water-Vaporproofed Flexible (MIL-B-131), 36" x 200 Yard Roll	⅓ yd.
*8135-283-0669	Strapping Steel Nailless (OO-S-781), 3" x 0.023", 100 Pound Coil	41 ft.
8135-855-6969	Cushioning Material, Cellulosic (PPP-C-843), 34" x 24" x 167 Feet Per Package	5¼ ft.
**8135-855-6969	Cushioning Material, Cellulosic (PPP-C-843), 34" x 24" x 167 Feet Per Package	11/2 16.
8135-890-9873	Pressure Sensitive Tape (PPP-T-60), 2'' x 60 Yard Roll.	1⅓ yd.
**8135-890-9873	Pressure Sensitive Tape (PPP-T-60), 2" x 60 Yard Roll	23⁄3 yd.
8135-985-7242	Paper, Volatile, Packaging (MIL-P-3420), 36" x 100 Foot Roll.	4¾ ft.
9150-281-2007	Corrosion, Preventative Compound, Lubricating Oil, General Purpose (VV-L-800), 55 Gallon	1 pt.
3190-201 2001	Drum.	
9310-160-7858	Board, Stencil (UU-S-625), 100 Sheets	(***).
2010 100 1000		

<sup>\*</sup>Material requirements for 40 rifles.

\*\*Material requirements for 4 rifles.

\*\*These items will be required in addition to the packaging materials listed above and will be used as needed.

### WTMV5W36SURVIVALEBOOKS.COM

Table A-2-2. Preservation for Basic Issue Items

Item No.	Item description	Quantity req'd	Cleaning	Drying	Preserva- tive	Container	Mech	Insp
1	Combination Tool	1	C-3	D-1				
2	Rod, Cleaning, Small Arms	4	C-3	D-1				1
3	Swab, Holder Section, Small ArmsCleaning Rod:	1	C-3	D-1				ı
4	Case, Small Arms Cleaning Rod	1	C-1					
5	Case, Lubricant	1	C-1			İ		
$\begin{bmatrix} 6 \\ 7 \end{bmatrix}$	Brush, Cleaning, Small Arms Bore Brush, Cleaning, Small Arms:	1	C-1					
8	Chamber Magazine, Cartridge (20 Cartridge)	1 5	C-1 C-3	D-1				

#### EXPLANATION OF CODES

- C-1 Any applicable method not injurious to the item. Normally accomplished by wiping with a dry rag (DDD-R-30) (7920-205-3570).
- C-3 Wipe or scrub item with a rag (DDD-R-30) (7920-205-3570) saturated with dry-cleaning solvent (P-D-680) (6850-285-8012), or dip in solvent and brush clean.
- D-1 Wipe with clean rag (DDD-R-30) (7920-205-3570) to insure removal of solvent.
- P-9 Apply a light coat of corrosion preventative compound, lubricating oil, general purpose (VV-L-800) (9150-281-2007) by dipping or brushing.
- P-18 Wrap item with paper volatile corrosion inhibitor (MIL-P-3420) (8135-985-7242). Place dull side of material to the inside, the foil side to outside.
- P-19 Apply a light coat of corrosion preventive compound (MIL-C-16173) (8030-526-1604) by dipping or brushing. Allow to dry before handling.

#### CONTAINERS:

E-Bag—Fabricated from (MIL-B-131) (8135-282-0565).

Box—Fabricated from (PPP-F-320) (8135-132-9067).

Bag Closure—Heat seal.

Box closure—RSC Cartons: Seal the center seams of top and bottom with tape (PPP-T-60) (8135-890-9873).

OPF Cartons: Seal the top center seam with tape (PPP-T-60) (8135-890-9873).

#### Bill of Materials

Name	Qty req'd	Material	Dimensions	FSN
Ends	2 2 1 1 3 4 4	Plywood Plywood Plywood Wood	49" x 45½" x ¾" 49" x 45½" x ¾" 4" x 4" x 45½" 1" x 4" x 29¾"	5530-554-8709 5530-554-8709 5530-554-8709 5530-554-8709 5510-220-6226 5510-220-6078 5510-220-6078

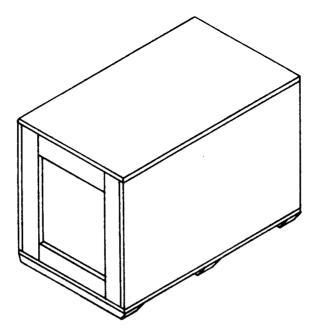


Figure A-2. Shipping Container.

### APPENDIX A-3

# PREPARATION INSTRUCTIONS FOR SHIPMENT: SURFACE VESSEL TRANSPORT

1	FSN ITEM DESCR 1005-073-9421 Rifle, 5.56 Millimeter, M16A1, W/E. 1005-856-6885 Rifle, 5.56 Millimeter, M16, W/E.	PTION	
	SERVED: (Month) (Day) (Year)		
NOT	SERVED FOR A MAXIMUM OF 180 DAYS E: Function: Related to instructions to be accomplished in preparation of the equipment Mech: For initials of mechanic or responsible processing personnel to indicate	t for shipm function	ient. has beer
	completed.  Insp: For initials of inspector certifying that function has been completed as indicated or processing personnel.	ated by the	mechani
Step	Function	Mech	Insp
1 2 3 4	a. Unit Responsibility.  Assure that weapon is in operating condition prior to movement to processing site Certify that weapon, magazine and containers are free of ammunition.  Deliver weapon, complete with tools and equipment, to designated processing site Unit commander or representative will remain with weapons until acceptance by		
	responsible preservation site personnel.  b. Cleaning, Preservation, Packaging, Packing and Marking.		
	WARNING		
	Before cleaning and packaging, BE SURE WEAPON IS CLEAR. Do not actuate trigger until weapon has been cleared. Inspect chamber to insure that it is empty and check to see that no ammunition is in position to be introduced. Avoid having live ammunition in vicinity of work area.		
1 2	Disassemble weapon as necessary in preparation for thorough cleaning.  Clean exterior surfaces of metal parts with cleaning rags (DDD-R-30) (7920-205-3570), saturated with solvent cleaning compound (MIL-C-372) (6850-753-4806)		
3	Clean barrel bore, chamber and heavy contaminants of exterior surfaces with brusl (1005-903-1296), saturated with solvent cleaning compound (MIL-C-372 (6850-753-4806). Use rod furnished as "special tools."	)	
4	Further cleaning of metal parts shall be accomplished by complete immersion in dry cleaning solvent (P-D-680) (6850-285-8012), accompanied by scrubbing an agitation or with a solvent saturated cleaning rag (DDD-R-30) (7920-205-3570)	i	
5 6	Rinse parts with clean drycleaning solvent (P-D-680) (6850-285-8012).  Drain and dry cleaned parts with dry compressed air, or with wiping rags (DDD-R 30) (7920-205-3570). The barrel bore and chamber shall be thoroughly dried prior to preservative application.	- 1	
7	Cleaning of canvas, webbing, synthetic materials, and wood shall be by any process or combination of processes which will accomplish thorough cleaning without damage to the item(s) (brushing, wiping, etc.).	s t	

Step	Function	Mech	Insp
36	The following marking shall be applied to each shipping container with minimum size 1" letters using ink, marking, stencil, black (TT-I-559) (7510-161-0811):  Federal stock number		
	Item description		
	40 Each		
	Preserved on (month-day-year) for a maximum of 180 days		
37	Gross weight 496.00 Cube 51.079 Preparation instructions sheets shall be completed and placed in a waterproof envelope (MIL-B-131) (8135-282-0565), size 10" x 12" and secured to the item/container in a conspicuous location.		
	c. Deprocessing.  Prior to placing the item in service following receipt, deprocessing action in reverse of checklist must be completed.		

Table A-3-1. Packaging Materials List

FSN	Item description	Unit of use qt
1005-288-3565	Swab, Small Arms, Cleaning, 2½'' x 2½'' 1,000 per Package	3 ea.
1005-336-0225	Bore Tube, VCI Treated, .19 O.D. x 28½"	
*1005-903-1296	Brush, Cleaning, Small Arms: Bore	
*5315-010-6507	Nail, General Purpose (FF-N-105) 8D 2¾" Lg., 50 Pounds per Carton	
*5315-010-6511	Nail, General Purpose (FF-N-105) 16D, 3¼" Lg., 50 Pounds per Carton	
*5315-161-8607	Nail, General Purpose (FF-N-105) 6D, 1%" Lg., 50 Pounds per Carton	
*5510-220-6078	Lumber. Soft Wood (MM-L-751), 1" x 4"	
*5510-220-6226	Lumber, Soft Wood (MM-L-751), 4" x 4"	
*5530-554-8709	Plywood, Soft Wood (NN-P-530), 3/4" x 48" x 96" Sheet	76½ sf.
6850-285-8012	Solvent, Dry Cleaning (P-D-680), 55 Gallon Drum	
6850-753-4806	Cleaning Compound Solvent (MIL-C-372) 55 Gallon Drum	
7510-161-0811	Ink, Marking, Stencil, Black (TT-I-559) 1 Gallon Can	
7920-205-3570	Rag, Wiping (DDD-R-30), 50 Pound Bale	
**8135-132-9067	Fiberboard, Corrugated (PPP-F-320), 48" x 96" Sheet	
*8135-239-5293	Seal, Strapping, Closed Type W/O Ears, 3/4", 1.7812 x 0.8075 Wide, 5000 per Box	3 ea.
8135-282-0565	Barrier Material, Water-Vaporproofed Flexible (MIL-B-131), 36" x 200 Yard Roll	12/3 yd.
*8135-282-0565	Barrier Material, Water-Vaporproofed Flexible (MIL-B-131), 36" x 200 Yard Roll	½ yd.
*8135-283-0669	Strapping, Steel, Nailless (QQ-S-781), 3/11 x 0.02311, 100 Pound Coil	
8135-855-6969	Cushioning Material, Cellulosic (PPP-C-843), 34" x 24" x 167 Foot Package	3% ft.
*8135-855-6969	Cushioning Material, Cellulosic (PPP-C-843), 3/4" x 24" x 167 Foot Package	8½ ft.
8135-890-9873	Pressure Sensitive Tape (PPP-T-60), 2" x 60 Yard Roll	
*8135-890-9873	Pressure Sensitive Tape (PPP-T-60), 2" x 60 Yard Roll	
8135-985-7242	Paper, Volatile, Packaging (MIL-P-3420), 36" x 100 Foot Roll	
9150-281-2007	Corrosion, Preventative Compound Lubricating Oil, General Purpose (VV-L-800)	1¼ oz.
9310-160-7858	Board, Stencil, UU-S-625, 100 sh	

<sup>\*</sup>Material requirements for 40 weapons.

\*\*Material requirements for 4 weapons.

\*\*\*These items will be required in addition to the packaging materials listed above and will be used as needed.

### ₩₩₩₩ĸSURVIVALEBOOKS.COM

Table A-3-2. Preservation for Basic Issue Items

Item No.	Item description	Qty req'd	Cleaning	Drying	Preser- vation	Container	Mech	Insp
1 2 3 4 5 6	Sling, Small Arms: M1 webbing	1 7 1 1 1	C-1 C-3 C-3 C-1 C-1 C-1	D-1 D-1				

#### EXPLANATION OF CODES

- C-1 Any applicable method not injurious to the item. Normally accomplished by wiping with a dry rag (DDD-R-30) (7920-205-3570).
- C-3 Wipe or scrub item with a rag (DDD-R-30) (7920-205-3570) saturated with drycleaning solvent (P-D-680) (6850-285-8012), or dip in solvent and brush clean.
- D-1 Wipe with clean rag (DDD-R-30) (7920-205-3570) to insure removal of solvent.
- P-9 Apply a light coat of corrosion preventative compound, lubricating oil, general purpose (VV-L-800) (9150-281-2007) by dipping or brushing.
- P-18 Wrap item with paper, volatile, corrosion inhibitor (MIL-P-3420) (8135-985-7242). Place dull side of material to the inside and foil side to outside.
- P-19 Apply a light coat of corrosion preventive compound (MIL-C-16173) (8030-526-1604) by dipping or brushing. Allow to dry before handling.

#### NOTE

#### CONTAINERS:

E-Bag—Fabricated from (MIL-B-131) (8135-282-0565).

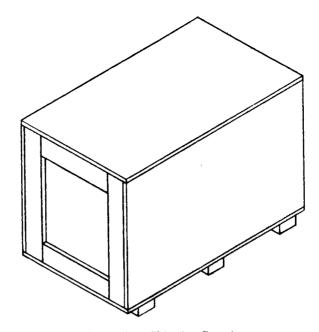
Box-Fabricated from (PPP-F-320) (8135-132-9067).

Bag closure—Heat Seal.

Box closure—RSC Cartons: Seal the center seams of top and bottom with tape (PPP-T-60) (8135-890-9873). OPF Cartons: Seal the top center seam with tape (PPP-T-60) (8135-890-9873).

#### Bill of Materials

Name	Qty req'd	Material	Dimensions	FSN
Ends	2 2 1 1 4 4 3	Plywood Plywood Plywood Wood	59" x 42%" x ¾" 1" x 4" x 29¾" 1" x 4" x 33%"	5530-554-8709 5530-554-8709 5530-554-8709 5530-554-8709 5510-220-6078 5510-220-6078 5510-220-626



 $Figure\ A-3.\ Shipping\ Container.$ 

### APPENDIX A-4

# PREPARATION INSTRUCTIONS FOR SHIPMENT: SURFACE VESSEL TRANSPORT

		FSN	ITEM DESCRIPTION		
[	1005-	077–1658	Machine Gun, Caliber .50 Act M3.		
PRE	SERVED	:			
DDT	SERVED	,	fonth) (Day) (Year) IAXIMUM OF 180 DAYS		
NOT		TORAM	IAXIMUM OF 100 DATE		
]	Function:	Relates to	instructions to be accomplished in preparation of the equipment	for shipn	nent.
I	Mech:		of mechanic or responsible processing personnel to indicate	function	has been
٦	Insp:	completed.	of inspector certifying that function has been completed as indicate	ed by the	mechanic
Į.	msp.		ng personnel.	. J	
			Function	Mech	Insp
Step			runction		
	Tīmit	Dagman ai bilit	to a		
1	Assure t	<i>Responsibilit</i> hat weapon	and equipment are in good operating condition.		
$\frac{1}{2}$	Certify	that weapon	is free of ammunition in gun barrels, magazines and containers.		
3	Deliver	complete we	apon to designated processing area.		
4	Unit Co	ommander o	r representative will remain with equipment until acceptance		
	by res	sponsible pre	servation site personnel.		
	b. Clean	ing, Preserve	ation, Packaging, Packing and Marking.		
			WARNING		
	F	Before cleani	ng and packaging, BE SURE WEAPON IS CLEAR. Do		
	r	ot actuate	trigger until weapon has been cleared. Inspect chamber		
	t	o insure tha	t it is empty and check to see that no ammunition is in		
			e introduced. Avoid having live ammunition in vicinity		
	C	of work area.			
1	Clean a	ll metallic s	urfaces by wiping with rag (DD-R-30) (7920-205-3570) satung solvent (MIL-C-372) (6850-753-4806).		
2	Clean b	oarrel bore a er (MIL-C-	and chamber with swabs (1005–288–3565) saturated with bore 372) (6850–753–4806).		
3	Clean s	urfaces of p	arts having burned powder residue with a metallic bristle brush		
			saturated with bore cleaner (MIL-C-372) (6850-753-4806).		
	Use	rod furnished	d as "special tools". (MIL-C-372) (6850-753-4806) rinse with a dry cleaning solvent		
4		leaning with 1–680) (6850			
5	Drain a	and dry wit	h compressed air or wiping rag (DDD-R-30) (7920-205-3570)		
,	chan	ging drying	position as necessary to accomplish thorough draining.		
6	Dry gu	n barrel and	chamber with swabs (1005–288–3565).		1
7	All surf	faces of mac	hine gun shall be thoroughly dried prior to preservation.		
8			ic surfaces with preservative oil (VV-L-800) (9150-281-2007). xcess oil prior to reassembly and packaging.		
9	- Comple	eterv arain e	XCESS OII DITOI TO TEASSEILDLY AIRC PACEALINE.	1	1

### WiwwisSURVIVALEBOOKS.COM

Step	Function	Mech	Insp
10	Insert a bore tube volatile corrosion inhibitor (1005-336-0216) into barrel bore extending tube one inch beyond barrel end and crimp over.		
11	Wrap retracting slide handle assembly in paper volatile packaging (MIL-P-3420) (8135-985-7242) size 3" x 5".		
12	Wrap a piece of paper volatile packaging (MIL-P-3420) (8135-985-7242) size 4" x 12" around barrel jacket.		
13	Secure wrapped handle assembly to wrapped barrel jacket with (PPP-T-60) (8135-890-9873) tape 2" x 12".		
14	Wrap machine gun with paper volatile packaging (MIL-P-3420) (8135-985-7242) size 24" x 65".		
15	Cushion wrapped machine gun with cellulosic material (PPP-C-843) (8135-855-6969) size 24" x 62".		
16	Secure cushioning with tape (PPP-T-60) (8135-890-9873) 2" x 20" (5 pieces).		
17	Locate cushioned machine gun into a bag (MIL-B-131) (8135-282-0565) size 14" x 65".		
18	Heat seal bag reducing the air volume in the bag to a practical minimum.		
19	Fabricate a fiberboard box 60" x 8" x 9" inside dimensions (8135–132–9067) (PPP–F-320).		
20	Cushioning material three (3) thicknesses (MIL-C-7769) (8135-132-9568) size 8" x 9" shall be located in each end of the container.		
21	Cushioning material (MIL-C-7769) (8135–132–9568) two (2) thicknesses 9" x 54" shall be located in bottom of fiberboard container.		
22	Locate bagged and cushioned machine gun in cushioned container.		
23	Locate two (2) additional pieces of cushioning material 9" x 54" (MIL-C-7769)		
	(8135–132–9568) on top of wrapped machine gun.		
$\frac{24}{25}$	Close container with (PPP-T-60) (8135-890-9873) tape 2" x 64" (2 pcs. required).  Apply three (3) girthwise straps of filament reinforced pressure sensitive tape (PPP-T-97) (8135-582-4772) 1" x 40" (3 pcs. required).		
26	Apply the following information on each fiberboard container with stencil ink (TT-I-559) (7510-161-0811): 1005-077-1658	;	
	Machine Gun Caliber .50 M3 Acft Basic W/Recoil Adapter 1 Each		
	Preserved on (month-day-year) for a maximum of 180 days Gross Weight 75. Cube 2. 83		
27	Assemble exterior shipping container, $60\%''$ x $25\%''$ x $28\%''$ , inside dimensions (see Figure A-4) with 8D nails (FF-N-105) (5315-010-6507) and apply skids with 10D nails (FF-N-105) (5315-010-6509).		
28	Pack nine (9) machine guns in assembled shipping container.		
29	Close container with 8D nails (FF-N-105) (5315-010-6507).		
30	Apply three (3) steel straps girthwise around shipping container (QQ-S-781) (8135–283-0669), ¾" x 115".		
31	Secure strapping with seals, $\frac{3}{4}$ (8135–239–5293) (3 required).		
32	Apply the following marking in 1" letters on cleated plywood box with ink, marking, stencil, black (TT-I-559) (7510-161-0811):		
	1005-077-1658 Machine Gun Caliber .50, M3 Acft, Basic W/Recoil Adapter		
	1 Each		
	Preserved on (month-day-year) for a maximum of 180 days Gross Weight 770. Cube 30		

Step	Function	Mech	Insp
33	Preparation instruction sheets shall be completed and placed in a waterproof envelope (MIL-B-131) (8135-282-0565) 10" x 12" and secured to the item/container in a conspicuous location.		
	c. Deprocessing.  Prior to placing this item in service, following receipt, deprocessing action will be in reverse of checklist above.		

#### Table A-4. Packaging Materials List

FSN	Item description	Unit of use qt
1005-288-3565	Swab, Small Arms Cleaning, 2½'' x 2½'', 1,000 Per Package	10 ea.
1005-336-0216	Bore, Tube, VCI Treated, .45 O.D. x 45½"	1 ea.
1005-550-4037	Brush Cleaning Cal. 50, M4	1 ea.
*5315-010-6507	Nail General Purpose (FF-N-105) 8D, 2%" Long, 50 Pounds Per Carton	1 lb.
\$5315-010-6509	Nail, General Purpose (FF-N-105) 10D, 2%" Long, 50 Pounds Per Carton	½ lb.
5510-220-6078	Lumber, Soft Wood (MM-L-751), 1" x 4"	$5\frac{1}{2}$ bf.
5510-220-6194	Lumber Soft Wood (MM-L-751), 2" x 4"	5 bf.
*5530-554-8709	Plywood, Soft Wood (NN-P-530) 3/11 x 4811 x 9611 Sheet	61 sf.
6850-285-8012	Solvent, Dry Cleaning (P-D-680), 55 Gallon Drum	1 pt.
6850-753-4806	Cleaning, Compound Solvent (MIL-C-372) 55 Gallon Drum	1 pt.
7510-161-0811	Ink, Marking, Steneil, Black (TT-I-559) 1 Gallon Can	(**).
7920-205-3570	Rag Wiping (DDD-R-30), 50 Pound Bale	(**).
8135-132-9067	Fiberboard, Corrugated (PPP-F-320), 48" x 96" Sheet	17 sf.
8135-132-9568	Cushioning, Bound Fiber (MIL-C-7769), 24" x 72" Sheet	8¼ ft.
*8135-239-5293	Seal, Strapping, Closed Type W/O Ears, ¾'', 1.7812 x 0.8075 Wide, 5,000 Per Box	3 ea.
8135-282-0565	Barrier Material Water-Vaporproofed, Flexible (MIL-B-131), 36" x 200 Yard Roll.	1½ yd.
*8135-282-0565	Barrier Material Water-Vaporproofed, Flexible (MIL-B-131), 36" x 200 Yard Roll	⅓ yd.
*8135-283-0669	Strapping, Steel, Nailless (QQ-S-781), 3" x 0.023", 100 Pound Coil	29¾ ft.
8135-582-4772	Filament-Reinforced Pressure Sensitive Tape (PPP-T-97), 1" x 60 Yard Roll	3½ yd.
8135-855-6969	Cushioning Material, Cellulosic (PPP-C-843), ¾" x 24" x 167 Foot Package	5¼ ft.
8135-890-9873	Pressure Sensitive Tape (PPP-T-60), 2" x 60 Yard Roll	$6\frac{2}{3}$ yd.
8135-985-7242	Paper Volatile, Packaging (MIL-P-3420), 36" x 100 Foot Roll	3¾ ft.
9150-281-2007	Corrosion Preventative Compound, Lubricating Oil, General Purpose (VV-L-800), 55 Gallon Drum.	1 pt.
9310-160-7858	Board, Stencil (UU-S-625), 100 Sheets	(**).

\*Material requirements for 9 machine guns.

#### Bill of Materials

Name	No. req'd	Material	Dimensions	FSN
Cleats Horizontal Cleats Vertical Sides Sides Sottom Skids	4 4 2 2 1 1 3	Wood.	1" x 4" x 28¾"	5510-220-6078 5510-220-6078 5530-554-8709 5530-554-8709 5530-554-8709 5530-554-8709 5510-220-6194

<sup>\*\*</sup>These items will be required in addition to the packaging materials listed above and will be used as needed.

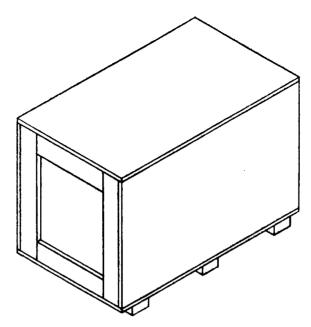


Figure A-4. Shipping Container.

#### APPENDIX A-5

# PREPARATION INSTRUCTIONS FOR SHIPMENT: SURFACE VESSEL TRANSPORT

	FSN ITEM DESCRIPTION  1005-214-0934 Revolver, Cal .38 2" barrel, W/E.		
[	1005-317-2468 Pistol, Cal .38, Model M, W/E.		
PRE	SERVED:		
	(Month) (Day) (Year)		
	SERVED FOR A MAXIMUM OF 180 DAYS		
NOT	E:	for chinn	ant
	Function: Relates to instructions to be accomplished in preparation of the equipment Mech: For initials of mechanic or responsible processing personnel to indicate	function	has been
,	completed.	1411001011	1100
7	Insp: For initials of inspector certifying that function has been completed as indicate	ed by the	mechanic
•	or processing personnel.		
		Mech	Insp
Step	Function		Insp
	a. Unit Responsibility.		
1	Assure that weapon is in good operating condition.		
$\overset{1}{2}$	Certify that weapon and containers are free of ammunition and explosives.		
3	As directed, weapon complete with tools and equipment, will be delivered to desig-		
	nated processing site.	ı	
4	Unit Commander, or representative will remain with equipment until acceptance by responsible preservation site personnel.		
	b. Cleaning, Preservation, Packaging, Packing, and Marking.		
	WARNING		
	Before cleaning and packaging Be Sure Weapon Is Clear. Do not actuate trigger until weapon has been cleared. Inspect chamber to insure		
	that it is empty and check to see that no ammunition is in position to be introduced. Avoid having live ammunition in vicinity of work area.		
1	Disassemble weapon as necessary to accomplish thorough cleaning.		
2	Clean barrel bore, chamber, and any parts having heavy contaminates with a metallic brush (1005-903-1296) saturated with solvent, cleaning compound (MIL-C-372) (6850-753-4806). Use rod furnished as "special tools."		
3	Remove cleaner from bore and chamber using swab, small arms, size 2½" x 2½" (1005-288-3565).		
4	Further cleaning of all surfaces shall be accomplished by complete immersion, or, by wiping with rags (DDD-R-30) (7920-205-3570), saturated with solvent (P-D-680) (6850-285-8012), accompanied by scrubbing and agitation cleaning.		
5	Position parts to allow complete drainage.		
6	Rinse parts in clean solvent (P-D-680) (6850-285-8012), to remove residues.		
7	Drain and dry with compressed air, or wipe with rag. (DDD-R-30) (7920-205-3570).		
8	Cleaning of canvas, webbing, synthetic materials, and wood, shall be by any process, or combination of processes which will accomplish thorough cleaning without damage to the item(s). Clean by brushing, wiping, etc.		
9	Reassemble weapon.		
10	Metallic surfaces of weapons shall be coated with corrosion preventative compound (VV-L-800) (9150-281-2007), applied by dipping.		

Step	Function	Mech	Insp
11	Drain excess oil from weapon, changing draining position as necessary to accomplish thorough drainage.		
12	Wrap weapon with a 12" x 18" piece of paper, volatile, packaging (MIL-P-3420) (8135-985-7242).		
13	Place each wrapped weapon in a 10" x 12" bag (MIL-B-131) (8135-282-0565).		
14	Close bag by heat sealing.		
15	Place sealed bag in unit fiberboard box (PPP-F-320) (8135-132-9067), $10\frac{1}{2}$ x $6$ x $3\frac{1}{2}$ .		
16	Rod, cleaning, shall be cleaned by wiping with rags (DDD-R-30) (7920-205-3570).		
17	Dry rod using compressed air, or by wiping with rags (DDD-R-30) (7920-205-3570).		
18	Brush, cleaning, shall be cleaned by immersion, followed by agitation in solvent (P-D-680) (6850-285-8012).		
19	Drain excess solvent from brush and dry with compressed air.		
20	Overwrap cleaning rod and brush with volatile paper (MIL-P-3420) (8135-985-7242), 4" x 9".		
$\frac{21}{22}$	Clean holster by wiping with rags (DDD-R-30) (7920-205-3570).		
$\frac{22}{22}$	Dry holster by wiping with rags (DDD-R-30) (7920-205-3570).		
$\begin{vmatrix} 23 \\ 24 \end{vmatrix}$	Wrap holster with barrier material (MIL-B-121) (8135-226-3124), 12" x 12".		
2 <del>4</del> 25	Secure wrap with tape (PPP-T-60) (8135-890-9873), 2" x 4" (3 pieces required).		
20	Place wrapped cleaning rod and brush, together with wrapped holster in the unit container with the packaged weapon.		
26	Fill void space of unit container with cushioning material (PPP-C-843) (8135-855-		
_	6969) 12" x 24".		
27	Seal the center seams of top and bottom of the container with tape (PPP-T-60)		
28	(8135-890-9873) 2" x 13" (2 pieces required).  The following marking shall be applied to each unit container with ink, marking, stencil, black (TT-I-559) (7510-161-0811):		
	Federal stock number		
	Item description		
	1 each		
	Preserved on (month-day-year) for a maximum of 180 days		
	Gross weight: 2.00 Cube: .166		
29	Assemble cleated plywood shipping container, 33¼" x 26½" x 24¾" in accordance		
	with figure A-5, using 8D nails (FF-N-105) (5315-010-6507), 10D nails (FF-N-		
20	105) (5315–010–6509) and 6D nails (FF–N–105) (5315–161–8607).		
$\begin{vmatrix} 30 \\ 31 \end{vmatrix}$	Place 72 unit packaged weapons, w/e, in a shipping container (fig. A-5). Close shipping container with 8D nails (FF-N-105) (5315-010-6507).		
32	Secure shipping container with steel strapping (QQ-S-781) (8135-283-0669) 3/" x		
_	114" long (3 pieces).		
33	Secure steel strapping with three (3) seals, ¾" (8135-239-5293).		
34	The following marking shall be applied to each shipping container with minimim		
	size 1" letters using ink marking, stencil, black (TT-I-559) (7510-161-0811):		
	Federal stock number		
İ	Item description		
	72 Each		
	Preserved on (month-day-year) for a maximum of 180 days		
	Gross weight: 234.00 Cube: 16.58		
35	Preparation instructions sheets shall be completed and placed in a waterproof		
	envelope (MIL-B-131) (8135-282-0565), 10" x 12" and secured to the item/		
	container in a conspicuous location.		

Step	Function	Mech	Insp
	<ul> <li>c. Deprocessing.</li> <li>Prior to placing this item in service, deprocessing action will be in reverse of check-list above.</li> </ul>		

#### Table A-5. Packaging Materials List

FSN	Item description	Unit of use qty
1005-288-3565	Swab, Small Arms Cleaning, 2½" x 2½", 1,000 per package	1 ea.
1005-903-1296	Brush, Cleaning, Small Arms, Chamber	1 ea.
¢5315-010-6507	Nail, General Purpose (FF-N-105) 8D, 2¾" Lg., 50 Pounds per Carton	⅓ lb.
¢5315-010-6509	Nail, General Purpose (FF-N-105) 10D, 2%" Lg., 50 Pounds per Carton	
\$5315-161-8607	Nail, General Purpose (FF-N-105) 6D, 1%" Lg., 50 Pounds per Carton	⅓ lb.
*5510-220-6078	Lumber, Soft Wood (MM-L-751), 1" x 4"	4¾ bf.
5510-220-6214	Lumber, Soft Wood (MM-L-751), 3" x 4"	4¾ bf.
5530-554-8709	Plywood, Soft Wood (NN-P-530), 34" x 48" x 96" Sheet	35¼ bf.
6850-285-8012	Solvent, Dry Cleaning (P-D-680), 55 Gallon Drum	1 pt.
6850-753-4806	Cleaning Compound Solvent (MIL-C-372) 55 Gallon Drum	
7510-161-0811	Ink, Marking, Stencil, Black (TT-I-559) 1 Gallon Can	
7920-205-3570	Rag, Wiping (DDD-R-30), 50 Pound Bale	(**).
8135-132-9067	Fiberboard, Corrugated, (PPP-F-320), 48" x 96" Sheet	
8135-226-3124	Barrier Material, Greaseproof, Waterproof, Flexible (MIL-B-121), 36" x 200 Yard Roll	⅓ yd.
8135-239-5293	Seal, Strapping, Closed Type W/O Ears, 3/11, 1.7812 x 0.8075 Wide, 5,000 per Box	3 ea.
8135-282-0565	Barrier Material, Water-Vaporproofed, Flexible (MIL-B-131), 36" x 200 Yard Roll	
8135-282-0565	Barrier Material, Water-Vaporproofed, Flexible (MIL-B-131), 36" x 200 Yard Roll	1/3 yd.
8135-283-0669	Strapping, Steel, Nailless (QQ-S-781) ¾" x 0.023", 100 Pound Coil	28 ft.
8135-855-6969	Cushioning Material, Cellulosic (PPP-C-843), ¾" x 24" x 167 Foot Package	
8135-890-9873	Pressure Sensitive Tape (PPP-T-60), 2" x 60 Yard Roll	1 yd.
8135-985-7242	Paper, Volatile, Packaging (MIL-P-3420), 36" x 100 Foot Roll	½ ft.
9150-281-2007	Corrosion Preventative Compound, Lubricating Oil, General Purpose (VV-L-800), 55 Gallon Drum.	1 pt.
9310-160-7858	Board, Stencil, UU-S-625, 100 sh	(**).

#### Bill of Materials

Name	Qty Rec'd	Material	Dimensions	FSN
Ends	2 2 1 1 4 4 2	11 00 a	26¼'' x 24¾'' x ¾'' 36¼'' x 24¾'' x ¾'' 36¼'' x 27¾'' x ¾'' 36¼'' x 27¾'' x ¾'' 1'' x 4'' x 19'' 1'' x 4'' x 24¼'' 3'' x 4'' x 27¾''	5530-554-8709 5530-554-8709 5530-554-8709 5530-554-8709 5510-220-6078 5510-220-6214

<sup>\*</sup>Material requirements for (72) revolvers, W/E.

\*\*These items will be required in addition to the packaging materials listed above and will be used as needed.

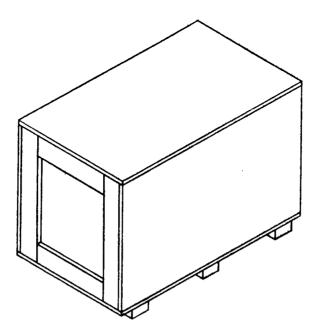


Figure A-5. Shipping Container.

### APPENDIX A-6

# PREPARATION INSTRUCTIONS FOR SHIPMENT: SURFACE VESSEL TRANSPORT

	FSN ITEM DESCRIPTION		
	□ 1005-317-2464       Revolver, Caliber .38, 4" barrel, W/Holster.         □ 1005-691-1288       Revolver, Caliber .38, 4" barrel, W/Holster.         □ 1005-840-7304       Revolver, Caliber .38, 4" barrel, W/Holster.		
PRE	SERVED:		
ron			
	Function: Relates to instructions to be accomplished in preparation of the equipment Mech:  For initials of mechanic or responsible processing personnel to indicate completed.	function	has been
	Insp: For initials of inspector certifying that function has been completed as indicat or processing personnel.	ed by the	mechanic
Step	Function	Mech	Insp
$\begin{matrix} 1 \\ 2 \\ 3 \end{matrix}$	<ul> <li>a. Unit Responsibility.</li> <li>Assure that weapon is in good operating condition.</li> <li>Certify that weapon and container's are free of ammunition and explosives.</li> <li>As directed, weapon, complete with tools and equipment, will be delivered to designated processing site.</li> </ul>		
4	Unit Commander, or representative will remain with equipment until acceptance by responsible preservation site personnel.		
	b. Cleaning, Preservation, Packaging, Packing, and Marking.		
	WARNING		
	Before cleaning and packaging, Be Sure Weapon is Clear. Do not actuate trigger until weapon has been cleared. Inspect chamber to insure that it is empty and check to see that no ammunition is in position to be introduced. Avoid having live ammunition in vicinity of work area.		
1 2	Disassemble weapon as necessary to accomplish thorough cleaning.  Clean barrel bore, chambers and any parts having heavy contaminates with a metallic brush (1005–903–1296) saturated with solvent, cleaning (M1L–C–372) (6850–753–4806). Use rod furnished as "special tools".		
3	Remove cleaner from bore and chambers using swabs, size $2\frac{1}{2}$ x $2\frac{1}{2}$ (1005–288–3565).		
4	Further cleaning of oil surfaces shall be accomplished by complete immersion, or by wiping with rags (DDD-R-30) (7920-205-3570), saturated with solvent (P-D-680) (6850-285-8012) accomplished by scrubbing and agitation.		
5	Position parts to allow complete drainage.		
6 7	Rinse parts in clean solvent (P-D-680) (6850-285-8012), to remove residues.  Drain, and dry with compressed air, or wipe with rags (DDD-R-30) (7920-205-3570).		
8	Cleaning of canvas, webbing, synthetic materials and wood shall be by any process, or combination of processes which will accomplish thorough cleaning without damage to the item(s). Clean by brushing, wiping, etc.  Reassemble weapon.		

Step	Function	Mech	Insp
10	Metallic surfaces of weapons shall be coated with corrosion preventative compound	,	
10	(VV-L-800) (9150-281-2007) applied by dipping.		
11	Drain excess oil from weapon, changing draining position as necessary to accomplish		
	thorough drainage.		
12	Wrap revolver with a 12" x 18" piece of paper, packaging (MlL-P-3420) (8135-985-7242).		
13	Place each wrapped revolver in an 9" x 12" bag (MIL-B-131) (8135-282-0565).		
14	Close bag by heat sealing.		
15	Clean holster by wiping with rags (DDD-R-30) (7920-205-3570).		
16	Fold any straps or thongs around body of holster.		
17	Wrap each holster in barrier material (MIL-B-121) (8135-226-3124) size 12" x 16"		
	and secure with tape (PPP-T-60) (8135-890-9873) size 2" x 4" (3 pieces required).		
18	Place revolver and holster in a fiberboard box (PPP-F-320) (8135-132-9067) size 10½" x 6" x 3".		
19	Fill void space of box with cushioning material (PPP-C-843) (8135-855-6969) 24" x 24" x ¾".		
20	Seal the center seams of top and bottom of the box with tape (PPP-T-60) (8135-890-9873) size 2" x 13".		
21	The following shall be applied on each unit container with ink, marking, stencil, black (TT-I-559) (7510-161-0811):		
	Federal Stock Number Revolver, Caliber .38, 4'' Barrel, W/holster		
	Preserved on (month-day-year) for a maximum of 180 days		
	1 Each		
	Gross weight: 1.55 Cube: .144		
22	Assemble cleated plywood shipping container, size 34%" x 32%" x 28%" in accordance with figure A-6, using 8D nails (FF-N-105) (5315-010-6507), 10D nails (FF-N-105) (5315-010-6509), and 6D nails (FF-N-105) (5315-161-8607).		
23	Place 120 revolvers with holsters, unit packaged as above in a shipping container (fig. A-6).		
24	Close shipping container with 8D nails (FF-N-105) (5315-010-6507).		
25	Secure shipping container with steel strapping (QQ-S-781) (8135-283-0669) size $\%'' \times 72''$ long (3 pieces required).		
<b>2</b> 6	Secure steel strapping with 3 seals, ¾" (8135–239–5293).		
27	The following marking shall be applied to each shipping container with minimum size 1" letters with ink, marking, stencil, black (TT-I-559) (7510-161-0811):		
	Federal Stock Number		
	Revolver, Caliber .38, 4" Barrel, W/Holster		
	120 Each		
	Preserved on (month-day-year) for a maximum of 180 days Gross Weight: 315.00 Cube: 24.66		
28	Preparation instructions sheets shall be completed and placed in a waterproof envelope (MIL-B-131) (8135-282-0565) size 10" x 12" and secured to the item/		
	container in a conspicuous location.		
	-		
	c. Deprocessing.		
	Prior to placing the item in service, deprocessing action in reverse of checklist must		
	be completed.		Ì

Table A-6. Packaging Materials List

FSN	Item description	Unit of use qty
1005-288-3565	Swab, Small Arms Cleaning, 2½" x 2½", 1,000 Per Package	
1005-903-1296	Brush, Cleaning, Small Arms	1 ea.
5315-010-6507	Nail, General Purpose (FF-N-105), 8D, 2%" long, 50 Pound Carton	1 ea.
5315-010-6509	Nail, General Purpose (FF-N-105), 10D, 2%" long, 50 Pound Carton	3/4 lb.
5315-161-8607	Nail, General Purpose (FF-N-105), 6D, 1% long, 50 Pound Carton	74 ID.
5510-220-6078	Lumber, Soft Wood, $(MM-L-751)$ , $1'' \times 4''_{}$	6 h
5510-220-6214	Lumber, Soft Wood, (MM-L-751), 3" x 4"	53/ bf
5530-554-8709	Plywood, Soft Wood, (NN-P-530), 34" x 48" x 96" sheet	46 of
6850-285-8012	Solvent, Dry Cleaning (P-D-680) 55 Gallon Drum	1 nt
6850-753-4806	Cleaning Compound Solvent (MIL-C-372), 55 Gallon Drum	1 nt
7510-161-0811	Ink, Marking, Steneil, Black (TT-I-559), 1 Gallon Can	(**)
7920-205-3570	Rag, Wiping (DDD-R-30), 50 Pound Bale	(**)
8135-132-9067	Fiberboard, Corrugated (PPP-F-320), 48" x 96" sheet	21/ sf
8135-226-3124	Barrier Material, Greaseproof, Waterproof Flexible (MIL-B-121), 36" x 200 Yard Roll	1/6 vd
8135-239-5293	Seal, Strapping, Closed Type W/O Ears, ¾'', 1.7812 x 0.8075 Wide, 5.000 Per Box	3 ea
8135-282-0565	Barrier Material, Water-Vaporproofed Flexible (MIL-B-131), 36" x 200 Yard Roll	1/. vd .
8135-282-0565	Barrier Material, Water-Vaporproofed Flexible (MIL-B-131), 36" x 200 Yard Roll	1/2 vd
48135-283-0669	Strapping Steel, Nailless (QQ-S-781), 3/" x 0.023", 100 Pound Coil	22% ft.
8135-855-6969	Cushioning Material, Cellulosic (PPP-C-843), 3" x 24" x 167 Feet Per Package	2 ft
8135-890-9873	Pressure Sensitive Tape (PPP-T-60), 2" x 60 Yard Roll.	¾ yd.
8135-985-7242	Paper, Volatile, Packaging (MIL-P-3420) 36" x 100 Foot Roll	1/4 ft.
9150-281-2007	Corrosion, Preventative Compound, Lubricating Oil, General Purpose (VV-L-800), 55 Gallon Drum.	1¼ oz.
9310-160-7858	Board, Stencil, UU-S-625, 100 sh	(**).

#### Bill of Materials

Name	No. req'd	Material	Dimensions	FSN
EndSide	2 2 1 1 4 4 2	PlywoodPlywoodPlywoodWoodWoodWood	37¾'' x 28¾'' x ¾'' 37¾'' x 34¼'' x ¾'' 37¾'' x 34¼'' x ¾'' 1'' x 4'' x 28¼'' 1'' x 4'' x 25½''	5530-554-8709 5530-554-8709 5530-554-8709 5530-554-8709 5510-220-6078 5510-220-6078 5510-220-6214

<sup>\*</sup>Material requirements for 120 revolvers.

\*\*These items will be required in addition to the packaging materials listed above and will be used as needed.

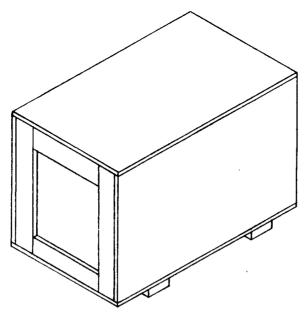


Figure A-6. Shipping container.

### APPENDIX A-7

	FSN ITEM DESCRIPTION		
r	FSN ITEM DESCRIPTION  1005-317-2471 Rifle, Caliber .22, Winchester, Model 75, W/E.		
Ĺ	1005-840-3758 Rifle, Caliber .22, Remington, Model 513T, W/E.		
	1000 840 5100 1010 1010 1010 1010 1010 1010 10		
PRE	SERVED:		
	(Month) (Day) (Year)		
	SERVED FOR A MAXIMUM OF 180 DAYS		
NOT	E: Function: Relates to instructions to be accomplished in preparation of the equipment	for shipn	nent.
	Mech: For initials of mechanic or responsible processing personnel to indicate	function	has beer
-	completed.		
]	Insp: For initials of inspector certifying that function has been completed as indicate	ed by the	mechani
	or processing personnel.		
Ston	Function	Mech	Insp
Step	A dilotton		
	77 '- D '1'''		
1	a. Unit Responsibility.  Assure that weapon is in operating condition prior to movement to processing site.		
1 2	Certify that weapon, magazine and containers are free of ammunition.		
3	Deliver weapon, complete with tools and equipment to designated processing site.		
4	Unit Commander, or representative, will remain with weapons until acceptance by		
	responsible preservation site personnel.		ļ
	b. Cleaning, Preservation, Packaging, Packing and Marking.		
	WARNING		
	Before cleaning and packaging, Be Sure Weapon Is Clear. Do not actu-		!
	ate trigger until weapon has been cleared. Inspect chamber to insure		
	that it is empty and check to see that no ammunition is in position to	į	
	be introduced. Avoid having live ammunition in vicinity of work area.		
1	Disassemble weapon, as necessary, in preparation for thorough cleaning.		
$ar{2}$	Clean exterior surfaces of metal parts with cleaning rags (DDD-R-30) (7920-205-		
	3570), saturated with solvent cleaning compound (M1L-C-372) (6850-753-4806).		
3	Clean barrel bore, chamber and heavy contaminants of exterior metal surfaces with		
	a snug fitting bristle brush (1005–903–1296), and swabs (1005–288–3565), saturated		
	with solvent cleaning compound (MIL-C-372) (6850-753-4806). Use rod furnished as "special tools".		
4	Further cleaning of parts shall be accomplished by complete immersion in dry clean-		
•	ing solvent (P-D-680) (6850-285-8012), accompanied by scrubbing and agitation		Ì
	or with a solvent saturated cleaning rag (DDD-R-30) (7920-205-3570).		
5	Rinse parts with clean dry cleaning solvent (P-D-680) (6850-285-8012).		
6	Drain and dry clean metal parts with dry compressed air or with wiping rags (DDD-		
	R-30) (7920-205-3570). The barrel bore and chamber shall be thoroughly dried		
7	prior to preservative application. Cleaning of canvas, webbing synthetic materials and wood shall be by any process		
7	or combination of processes which will accomplish thorough cleaning without		
	damage to the item(s) (brushing, wiping, etc.).		
8	Apply general purpose lubricating oil (VV-L-800) (9150-281-2007), to all metallic		
	surfaces by any applicable procedure. Excess oil shall be drained prior to packaging.		
9	Reassemble weapon.		

## WtW/sW13SURVIVALEBOOKS.COM

Step	Function	Mech	Insp
10	Insert a VCI treated bore tube (1005-336-0225), into bore of barrel bending protruding portion over the muzzle end.		
11	Fold sling and wrap with a piece of volatile paper (MIL-P-3420) (8135-985-7242), 8" x 12".		
12	Wrap magazine with a piece of volatile paper (MIL-P-3420) (8135-985-7242), $9^{\prime\prime}$ x $9^{\prime\prime}$ .		
13	Wrap weapon with a piece of volatile paper (MIL-P-3420) (8135-985-7242), 18" x 50".		
14	Insert weapon, sling and magazine in a barrier bag (MIL-B-131) (8135-282-0565), 12" x 50".		
15	Close bag by heat sealing.		
16	Wrap each bagged weapon with cushioning material (PPP-C-843) (8135-855-6969), 18" x 50".		
17	Secure cushioning material with pressure sensitive tape (PPP-T-60) (8135-890-9873), 2" x 6" (4 pieces).		
18	Position four (4) bag-cushioned weapons alternately in a corrugated fiberboard box (PPP-F-320) (8135-132-9067), 46½" x 21½" x 3½".		
19	Cover weapons with cushioning material (PPP-C-843) (8135-855-6969), 22" x 46".		
20	Close box and seal with pressure sensitive tape (PPP-T-60) (8135-890-9873), 2" x 49" (2 pieces required).		
21	The following markings shall be applied to each unit container with ink, marking, stencil, black (TT-I-559) (7510-161-0811); utilizing weight specified below: Federal Stock Number		
	Item description 4 Each		
	Preserved on (month-day-year) for a maximum of 180 days Gross Weight: Cube: 2.367	,	
	Federal stock number: Weight		
	1005-317-2471 38. 00		
	1005-840-3758 36. 00		
22	Assemble a shipping container, 50" x 45" x 41%" (see fig. A-7), utilizing 8D nails (FF-N-105) (5315-010-6507), 16D nails (FF-N-105) (5315-010-6511) and 6D nails (FF-N-105) (5315-161-8607).		
23	Place twenty (20) rifle containers, as unit packaged above, in shipping container.		
$\begin{bmatrix} 24 \\ 25 \end{bmatrix}$	Secure lid with 8D nails (FF-N-105) (5315-010-6507).  Apply steel strapping to shipping container (QQ-S-781) (8135-283-0669), ¾" x 195" (3 pieces required).		
26	Secure steel strapping with seals, ¾" (8135–239–5293) (3 required).		
27	The following markings shall be applied to each shipping container with minimum size 1" letters, using ink, marking, stencil, black (TT-I-559) (7510-161-0811) utilizing weights specified below:  Federal Stock Number		
	Item description 80 Each		
	Preserved on (month-day-year) for a maximum of 180 days Gross Weight: Cube: 66.190		
	Federal stock number: Weight		
	1005-317-2471946. 00		
	1005-840-3758 906, 00		
28	Preparation instructions sheets shall be completed and placed in a waterproof envelope (MIL-B-131) (8135-282-0565), 10" x 12" and secured to the item/container in a conspicuous location.		

Step	Function	Mech	Insp
	<ul> <li>c. Deprocessing.</li> <li>Prior to placing this item in service, following receipt, deprocessing action will be in reverse of checklist above.</li> </ul>		

Table A-7. Packaging Materials List

FSN	Item description	Unit of use qt
1005-288-3565	Swab, Small Arms Cleaning, 2½" x 2½", 1,000 per Package	5 ea.
1005-336-0225	,	1 ea.
*1005-903-1296	Brush, Cleaning, Small Arms, Bore	1 ea.
*5315-010-6507	Nail, General Purpose (FF-N-105) 8D, 2¾" Lg., 50 Pounds per Carton	1 lb.
*5315-010-6511		½ lb.
*5315-161-8607	Nail, General Purpose (FF-N-105), 6D, 1%" Lg., 50 Pounds per Carton	½ lb.
*5510-220-6078	Lumber, Soft Wood (MM-L-751), 1" x 4"	8 bf.
*5510-220-6226	Lumber, Soft Wood (MM-L-751), 4" x 4"	15 bf.
*5530-554-8709	Plywood, Soft Wood (NN-P-530), 34" x 48" x 96" Sheet	$85\frac{1}{2}$ sf.
6850-285-8012	Solvent, Dry Cleaning (P-D-680), 55 Gallon Drum	1 pt.
6850-753-4806	Cleaning Compound Solvent (MIL-C-372), 55 Gallon Drum	1 pt.
7510-161-0811	Ink, Marking, Stencil, Black (TT-I-559) 1 Gallon Can	(***).
7920-205-3570	Rag, Wiping (DDD-R-30), 50 Pound Bale	(***).
**8135-132-9067	Fiberboard, Corrugated (PPP-F-320), 48" x 96" Sheet.	24½ sf.
*8135-239-5293	Seal, Strapping, Closed Type W/O Ears, ¾'', 1.7812 x 0.8075 Wide, 5,000 per Box	3 ea.
8135-282-0565	Barrier Material, Water-vaporproofed, Flexible (MIL-B-131), 36" x 200 Yard Roll	1¼ yd.
*8135-282-0565	Barrier Material, Water-Vaporproofed, Flexible (MIL-B-131), 36" x 200 Yard Roll	⅓ yd.
*8135-283-0669	Strapping, Steel Nailless (QQ-S-781), 3/11 x 0.02311,100 Pound Coil	47 ft.
8135-855-6969	Cushioning Material, Cellulosic (PPP-C-843), 34" x 24" x 167 Foot Package	3¼ ft.
**8135-855-6969	Cushioning Material, Cellulosic (PPP-C-843), 34" x 24" x 167 Foot Package	3½ ft.
8135-890-9873	Pressure Sensitive Tape (PPP-T-60), 2" x 60 Yard Roll.	
**8135-890-9873	Pressure Sensitive Tape (PPP-T-60), 2" x 60 Yard Roll.	
8135-985-7242	Paper, Volatile, Packaging (MIL-P-3420), 36" x 100 Foot Roll	2½ ft.
9150-281-2007	Corrosion, Preventative Compound, Lubricating Oil, General Purpose (VV-L-800), 55 Gallon Drum.	1¼ oz.
9310-160-7858	Board, Stencil, UU-S-625 100 sh	(***).

<sup>\*</sup>Material Requirements for 80 rifles.

Name	Qty req'd	Material	Dimensions	FSN
Ends	2 2 1 1 4 4 3	Plywood Plywood Plywood Wood	45" x 41¼" x ¾"	5530-554-8709 5530-554-8709 5530-554-8709 5530-554-8709 5510-220-6078 5510-220-6078 5510-220-626

<sup>\*\*</sup>Material Requirements for 4 rifles.

\*\*\*These items will be required in addition to the packaging materials listed above and will be used as needed.

## Willias URVIVALEBOOKS.COM

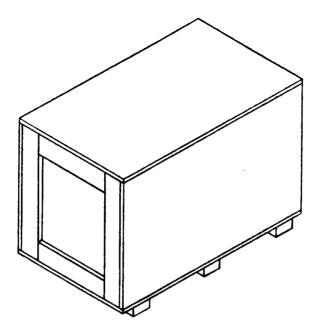


Figure A-7. Shipping Container.

### APPENDIX A-8

-	FSN ITEM DESCRIPTION		
	☐ 1005-317-2474 Pistol, Automatic, Cal .22 High Standard Supermatic.		
	SERVED: (Month) (Day) (Year)  SERVED FOR A MAXIMUM OF 180 DAYS		
F	Function: Relates to instructions to be accomplished in preparation of the equipment Mech:  For initials of mechanic or responsible processing personnel to indicate f completed.  Insp:  For initials of inspector certifying that function has been completed as indicate	unction	nas beer
	or processing personnel.		
Step	Function	Mech	Insp
1	a. Unit Responsibility.  Assure that weapon and equipment are in good operating condition.		
$\frac{1}{2}$	Certify that weapon, magazines, and containers are free of ammunition and explosives.		
3	As directed, weapon complete with tools and equipment, will be delivered to desig-		
	nated processing site. Unit Commander, or representative will remain with equipment until acceptance		
4	by responsible preservation site personnel.		
	b. Cleaning, Preservation, Packaging, Packing, and Marking.		
	WARNING		
	Before cleaning and packaging. BE SURE WEAPON IS CLEAR. Do not actuate trigger until weapon has been cleared. Inspect chamber to insure that it is empty and check to see that no ammunition is in position to be introduced. Avoid having live ammunition in vicinity of work area.		
1 2	Disassemble weapons as necessary to accomplish thorough cleaning.  Clean barrel bore, chamber, and any parts having heavy contaminants with a metallic brush (1005–903–1296) saturated with solvent cleaning compound (MIL-C-372) (6850–753–4806). Use rod issued with weapon.		
3	Remove cleaner from bore using swab, small arms cleaning, size $2\%'' \times 2\%''$ (1005–288–3565).		
4	Further cleaning of all surfaces shall be accomplished by complete immersion, or, by wiping with rags (DDD-R-30) (7920-205-3570) saturated with solvent, dry cleaning (P-D-680) (6850-285-8012) accompanied by scrubbing and agitation.		
5	Position parts to allow complete drainage.		
6	Rinse parts in clean solvent, dry cleaning (P-D-680) (6850-285-8012), to remove residues.		
7	Drain and dry with compressed air, or, wipe with rags (DDD-R-30) (7920-205-3570).		
8	Cleaning of canvas, webbing, synthetic materials, and wood, shall be by any process, or combination of processes which will accomplish thorough cleaning without damage to the item(s). Clean by brushing, wiping, etc.		
9	and the second second second second second second second second second second second second second second second second second second second second second second second second second second second second second second second second second second second second second second second second second second second second second second second second second second second second second second second second second second second second second second second second second second second second second second second second second second second second second second second second second second second second second second second second second second second second second second second second second second second second second second second second second second second second second second second second second second second second second second second second second second second second second second second second second second second second second second second second second second second second second second second second second second second second second second second second second second second second second second second second second second second second second second second second second second second second second second second second second second second second second second second second second second second second second second second second second second second second second second second second second second second second second second second second second second second second second second second second second second second second second second second second second second second second second second second second second second second second second second second second second second second second second second second second second second second second second second second second second second second second second second second second second second second second second second second second second second second second second second second second second second second second second second second second second second second s		
10	lubricating oil general nurpose (VV-L-800) (9150-281-2007).		

## WTMV5W36SURVIVALEBOOKS.COM

Step	Function	$\mathbf{Mech}$	Insp
11	Drain excess oil from weapon, changing draining position as necessary to accomplish thorough drainage.		
12	Wrap pistol with a 16" x 18" piece of paper, volatile, packaging (MIL-P-3420) (8135-985-7242).	į	
13	Place each wrapped pistol in a 7" x 15" bag (MIL-B-131) (8135-282-0565).		
14	Disassemble rod, cleaning (1005-716-2231) prior to packaging.		
15	Clean rod by immersion in solvent, drycleaning (P-D-680) (6850-285-8012), accompanied by scrubbing or agitation.		
16	Completely drain weapon of cleaning solvent prior to preservative application.		
17	Rod, cleaning, shall be coated by dipping in corrosion preventative compound, lubricating oil, general purpose (VV-L-800) (9150-281-2007).		
18	Completely drain of excess preservative oil prior to wrapping.		
19	Wrap rod with a 4" x 10" piece of paper, volatile, packaging (MIL-P-3420) (8135-985-7242).		
20	Place wrapped rod, cleaning, in bag with pistol.		
$\begin{bmatrix} 21 \\ 22 \end{bmatrix}$	Close bag by heat sealing.		
	Place sealed bag in a corrugated fiberboard box (PPP-F-320) (8135-132-9067), 11½" x 5½" x 2½".		
23	Fill void space of box with cushioning material, cellulosic (PPP-C-843) (8135-855-6969), size 12" x 12" x 3".		
4	Seal the center seams of top and bottom pressure sensitive (PPP-T-60) (8135-890-9873), size 2" x 51".		
25	Apply the following marking on each unit container with ink, marking stencil, black TT-I-559, (7510-161-0811): 1005-317-2474		
	Pistol, Automatic, Cal .22 1 Each		
	Preserved on (month-day-year) for a maximum of 180 days Gross Weight: 3.34 Cube: .107		
26	Assemble cleated plywood shipping container, size 36" x 29%" x 21%", in accordance with Figure A-8 using 8D nails (FF-N-105) (5315-010-6507), 6D nails (FF-N-105) (5315-010-6509).		
7	Place 120 pistols w/rods, unit packaged as above, in a shipping container. Figure A-8.		
28   29	Close shipping container with 8D nails (FF-N-105) (5315-010-6507).  Secure shipping container with steel strapping (QQ-S-781) (8135-283-0669) size		
	3/" x 120" long, 3 pieces required.		
30	Secure steel strapping with seals, ¾" (8125–239–5293), 3 required.		
	Apply the following marking on each shipping container with 1" minimum size marking, using ink marking, stencil, black (TT-I-559) (7510-161-0811): 1005-317-2474		
	Pistol, Automatic, Cal22 120 Each		
	Preserved on (month-day-year) for a maximum of 180 days Gross Weight: 507 Cube: 18.94		
2	Preparation instructions sheets shall be completed and placed in a waterproof envelope (MIL-B-131) (8135-282-0565), size 10" x 12" and secured to the item/container in a conspicuous location.		
		i	
	<ul> <li>c. Deprocessing.</li> <li>Prior to placing this item in service, deprocessing action will be in reverse of checklist above.</li> </ul>		

Table A-8. Packaging Materials List

FSN	Item description	Unit of use qty
1005-288-3565	Swab, Small Arms Cleaning, 2½" x 2½", 1,000 per Package	10 ea.
*1005-903-1296	Brush, Cleaning, Small Arms	1 ea.
**5315-010-6507	Nail, General Purpose (FF-N-105) 8D, 2%" Lg., 50 Pounds per Carton	6 lb.
**5315-010-6509	Nail, General Purpose (FF-N-105), 10D, 2\%'' Lg., 50 Pounds per Carton	⅓ lb.
**5315-161-8607	Nail, General Purpose (FF-N-105), 6D 1%" Lg., 50 Pounds per Carton	½ lb.
**5510-220-6078	Lumber, Soft Wood (MM-L-751), 1" x 4"	5 bf.
**5510-220-6214	Lumber, Soft Wood (MM-L-751), 3" x 4"	5% bf.
**5530-554-8709	Plywood, Soft Wood (NN-P-530), 3/4" x 48" x 96" Sheet	38 sf.
6850-285-8012	Solvent, Dry Cleaning (P-D-680), 55 Gallon Drum	1 pt.
6850-753-4806	Cleaning, Compound Solvent (MIL-C-372), 55 Gallon Drum	1 pt.
7510–161–081 <b>1</b>	Ink, Marking, Stencil, Black (TT-I-559) 1 Gallon Can	(***)
7920–205–3570	Rag, Wiping (DDD-R-30), 50 Pound Bale	(***).
8135–132–903 <b>7</b>	Fiberboard, Corrugated (PPP-F-320), 48" x 96" Sheet	1/4 sf.
**8135-239-5293	Seal, Strapping, Closed Type W/O Ears, ¾", 1.7812 x 0.8075 Wide, 5,000 per Box	3 ea.
8135-282-0565	Barrier Material, Water-Vaporproofed, Flexible (MIL-B-131), 36" x 200 Yard Roll	1/4 yd.
**8135-282-0565	Barrier Material, Water-Vaporproofed, Flexible (MIL-B-131), 36" x 200 Yard Roll	1/3 yd.
**8135-283-0669	Strapping, Steel, Nailless, (QQ-S-781), 34" x 0.023", 100 Pound Coil	30 ft.
8135-855-6969	Cushioning Material, Cellulosic (PPP-C-843), 34" x 24" x 167 Feet Per Package	½ ft.
8135-890-9873	Pressure Sensitive Tape, (PPP-T-60) 2'' x 60 Yard Roll	¾ yd.
8135-985-7242	Paper, Volatile, Packaging (MIL-P-3420), 36" x 100 Foot Roll	34 ft.
	Corrosion, Preventative Compound, Lubricating Oil, General Purpose (VV-L-800), 55 Gallon	1 pt.
9150-281-2007	Drum.	_ P
9310-160-7858	Board, Stencil, UU-S-625 100 sh	(***).

<sup>\*</sup>Material requirements for 20 pistols.

Name	No. req'd	Material	Dimensions	FSN
EndSide	2 2 1 1 4 4 2	Wood	39" x 31¼" x ¾"	5530-554-870 5530-554-870 5510-220-607 5510-220-607

<sup>\*\*</sup>Material requirement for 120 pistols.

<sup>\*\*\*</sup>These items will be required in addition to the packaging materials listed above and will be used as needed.

## WTMV5W36SURVIVALEBOOKS.COM

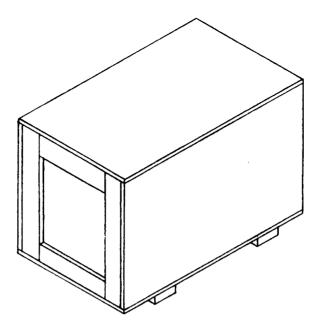


Figure A-8. Shipping container.

### APPENDIX A-9

	FSN ITEM DESCRIPTION		
[	1005-322-9715 Machine Gun, Caliber .50 Browning M2, Heavy Barrel Flex	ible W/E.	
PRE	SERVED:		
	SERVED FOR A MAXIMUM OF 180 DAYS  (Year)		
NOT	R.		
]	Function: Relates to instructions to be accomplished in preparation of the equipment	for shipm	nent.
	Mech: For initials of mechanic or responsible processing personnel to indicate	function	has beer
	completed. Insp: For initials of inspector certifying that function has been completed as indicate	ed by the	mechani
	Insp: For initials of inspector certifying that function has been completed as indicate or processing personnel.	J	
Step	Function	Mech	Insp
1	a. Unit Responsibility.  Assures that weapon and equipment are in good operating condition.		
$egin{array}{c} 1 \\ 2 \end{array}$	Certify that weapon is free of ammunition in gun barrels, magazines and containers.		
3	Deliver complete weapon, with tools and equipment, to designated processing area.		
4	Unit commander, or representative, will remain with equipment until acceptance by		
	responsible preservation site personnel.		<u> </u>
	b. Cleaning, Preservation, Packaging, Packing and Marking.		
	WARNING		
	Before cleaning and packaging, BE SURE WEAPON IS CLEAR.		
	Do not actuate trigger until weapon has been cleared. Inspect chamber		
	to insure that it is empty and check to see that no ammunition is in		
	position to be introduced. Avoid having live ammunition in vicinity		
	of work area.		
1	Disassemble weapon and BII equipment as necessary to accomplish thorough		
_	cleaning.		
2	Clean all metallic surfaces by wiping with rags (DDD-R-30) (7920-205-3570) saturated with (MIL-C-372) (6850-753-4806) cleaning compound solvent.		
3	Clean both barrels, bore and chamber with swabs (1005-288-3565) using (MIL-C-		
J	379) (6850-753-4806)		
4	Clean all surfaces of machine gun having burned powder residue with a metallic		
	bristle brush (1005-550-4037) saturated with rifle bore cleaner (MIL-C-372)		
	(6850-753-4806). Use rod furnished as "special tools".		
5	After cleaning with (MIL-C-372) (6850-753-4806), rinse with a dry cleaning solvent		
6	(P-D-680) (6850-285-8012). Drain and dry with compressed air or wiping rags (DDD-R-30) (7920-205-3570)		
U	changing drying position as necessary to accomplish thorough drainage.		
7			
8	All cleaned surfaces shall be thoroughly dried prior to preservation.		
9			
	(9150-281-2007).		
10	Completely drain off excess oil prior to reassembly and packaging.		-1

## WmW50W36SURVIVALEBOOKS.COM

Step	Function	Mech	Insp
11	Disengaged gun barrel and the one with B11 equipment shall be packaged separate from machine gun.		
12	Insert a bore tube, volatile corrosion inhibitor (1005–336–0216) into each bore extending tube one inch beyond each barrel.		
13	Wrap each gun barrel in volatile packaging (MIL-P-3420) (8135-985-7242) individually, size 8" x 48" (2 pieces required).		
14	Secure wraps with (PPP-T-60) (8135-890-9873) 2" x 5" (8 pieces) (4 per gun barrel).		
15	The two wrapped gun barrels shall be individually cushioned with cellulosic material (PPP-C-843) (8135-855-6969) 8" x 48" (2 pieces required) and taped with (PPP-T-60) (8135-890-9873) 2" x 10" (10 pieces) (5 pieces to each gun).	·	
16	Locate each wrapped and cushioned gun barrel in a barrier material 10" x 50" (MIL-B-131) (8135-282-0565) (2 bags required).		
17 18	Heat seal each bag.  Wrap machine gun in paper volatile packaging (MIL-P-3420) (8135-985-7242)	:	
10	size 36" x 36".		
19	Secure wrap with (PPP-T-60) (8135-890-9873) 2" x 10" (4 pieces).		
20	Cushion machine gun with cellulosic material (PPP-C-843) (8135-855-6969) 36" x 36".	1	
21	Secure with tape (PPP-T-60) (8135-890-9873) 2" x 15" (4 pieces).		
22	Locate wrapped and cushioned machine gun in bag (MIL-B-131) (8135-282-0565).  Bag size 16" x 50".		
23 24	Heat seal bag.  Basic issue item shall be preserved and packaged as specified. See Table A-9-2.		
25	All items packaged as indicated in Table A-9-2 shall be placed in the portable tool box, Item 13, Table A-9-2.		
26	Locate small items in top tray and the remainder of the items shall be positioned in bottom of tool box, Item 13, Table A-9-2.		
27	Cushion BII item in tool box with (PPP-C-843) (8135-855-6969). 16" x 8" (4 pieces required).		
28	Close tool box with hasps provided and also tape closed with tape (PPP-T-60) (8135-890-9873) 2" x 24".		
29	Locate packaged machine gun, portable tool box with B.7 equipment and two wrapped gun barrels in a fiberboard box, size 57" x 9\", " x 11" 1.D. (PPP-F-320) (8135-132-9067).		
30	Cushioning material (MIL-C-7769) (8135-132-9568) (4 pieces) 8" x 11" shall be located in each end of the fiberboard container.		
31	Two (2) pieces (M1L-C-7769) (8135-132-9568) size 8" x 53" shall be located on bottom of container.		
32	Position portable tool box and wrapped machine gun on cushioning.		
33	Locate two (2) pieces (MIL-C-7769) (8135-132-9568) size 8" x 53" on top of tool box and machine gun.		
34 35	Locate the two wrapped gun barrels on cushioned tool box and machine gun.  To prevent movement of gun barrels, machine gun and portable tool box, locate cushioning (MIL-C-7769) (8135-132-9568) 4 square feet required, evenly distributed around packaged parts.		
36 37	Close container with (PPP-T-60) tape (8135-890-9873) 2" x 60" (2 pieces).  Band each machine gun container with barrel and BII equipment with 3 pieces of filament reinforced pressure sensitive tape, size 1" x 42" (3 pieces) required (PPP-T-97) (8135-582-4772), applied girth-wise at (3) places. Applied at equal		

Step	Function	Mech	Insp
38	Apply the following information on each fiberboard container with stencil ink (TT-I-559) (7510-161-0811):		
	1005–322–9715 Machine Gun .50 Caliber H.B. Flex. W/E 1 Each		
ļ	Preserved on (month-day-year) for a maximum of 180 days Gross weight: 11.7 lbs Cube: 3.6		
39	Assemble exterior shipping container $57\%'' \times 29'' \times 34\%''$ I.D. (see Figure A-9) with 8D nails (FF-N-105) (5315-010-6507) and apply skids with 10D nails (FF-N-105) (5315-010-6509).		
40	Pack nine (9) machine guns with BII in the assembled shipping container.		£
41	Close container with 8D nails (FF-N-105) (5315-010-6507).		
42	Apply three (3) steel straps (QQ-S-781) (8135-283-0669), "" x 144".		
<b>4</b> 3	Secure strapping with seals, (8135-239-5293), (3 required).	1	
44	Apply the following marking in 1" letters on cleated plywood box with stencil ink (TT-I-559) (7510-161-0811).		,
	1005-322-9715		
	Machine Gun Cal50 H.B. Flex. W/E		
	9 Each		
	Preserved on (month-day-year) for a maximum of 180 days		
	Gross Weight: 1,208 Cube: 37		
45	Preparation instructions sheets shall be completed and placed in a waterproof envelope (MIL-B-131) (8135-282-0565), size 10" x 12" and secured to the item/container in a conspicuous location.		
-	c. Deprocessing. Prior to placing this item in service, following receipt, deprocessing action will be in reverse of checklist above.		

Table A-9-1. Packaging Materials List

FSN	Item description	Unit of use qty
1005-288-3565	Swab, Small Arms, Cleaning, 2½" x 2½", 1,000 Per Package	10 ea.
1005-336-0216	Bore Tube, Volatile, Corrosion Inhibitor (MIL-P-3420)	2 ea.
1005-550-4037	Brush, Cleaning	1 ea.
*5315-010-6507	Nail, General Purpose (FF-N-105), 8D, 2%" Long, 50 Pound Carton	1 lb.
*5315-010-6509	Nail, General Purpose (FF-N-105), 10D, 2%" Long, 50 Pound Carton	⅓ lb.
*5510-220-6078	Lumber, Soft Wood (MM-L-751), 1" x 4"	7 bf.
*5510-220-6194	Lumber, Soft Wood (MM-L-751), 2" x 4"	5½ bf.
*5530-554-8709	Plywood, Soft Wood (NN-P-530), 34" x 48" x 96" Sheet	63 sf.
6850-285-8012	Solvent, Dry Cleaning (P-D-680), 55 Gallon Drum	1 pt.
6850-753-4806	Cleaning Compound Solvent (MIL-C-372), 55 Gallon Drum	1 pt.
7510-161-0811	Ink, Marking, Stencil, Black (TT-I-559), 1 Gallon Can	(**).
7920-205-3570	Rag, Wiping (DDD-R-30), 50 Pound Bale	(**).
8135-132-9067	Fiberboard, Corrugated (PPP-F-320), 48" x 96" Sheet	20 sf.
8135-132-9568	Cushioning, Bound Fiber (MIL-C-7769), 24" x 72" Sheet	91% ft.
*8135-239-5293	Seal, Strapping, Closed Type W/O Ears, ¾", 1.7812, 0.8075 Wide, 5,000 Per Box	. 3 ea.
8135-282-0565	Barrier Material Water-Vaporproofed, Flexible (MIL-B-131), 36" x 200 Yard Roll	.   4½ yd.
*8135-282-0565	Barrier Material Water-Vaporproofed, Flexible (MIL-B-131), 36" x 200 Yard Roll.	.   ⅓ yd.
*8135-283-0669	Strapping, Steel, Nailless (QQ-S-781), 3" x 0.023", 100 Pound Coil.	. 36 ft.
8135-582-4772	Filament Reinforced, Pressure Sensitive Tape (PPP-T-97), 1" x 60 Yard Roll.	∃ 3½ ya.
8135-855-6969	Cushioning Material. Cellulosic (PPP-C-843), 34" x 24" x 167 Foot Package	. 81/4 IT.
8135-890-9873	Pressure Sensitive Tape (PPP-T-60), 2" x 60 Yard Roll	10¾ yd.

See footnotes at end of table.

### 

Table A-9-1. Packaging Materials List—Continued

FSN	Item description	Unit of use qty
8135-985-7242	Paper, Volatile, Packaging (MIL-P-3420), 36" x 100 Foot Roll	5¼ ft.
9150-281-2007	Corrosion Preventative Compound, Lubricating Oil, General Purpose (VV-L-800), 55 Gallon Drum.	1 pt.
9310-160-7858	Board, Stencil (UU-S-625), 100 Sheets	(**).

<sup>\*</sup>Material requirements for 9 machine guns.

Table A-9-2. Preservation for Basic Issue Items

Item No.	Item description	Qty req'd	Clean- ing	Drying	Preservative	Container	Container size	Con- tainer class	Mech	Insp
1 2 3 4 5 6 7 8 9 10 11 12 13	Brush Chamber  Brush Firing, Pin Hole  Brush Bore  Case Accessories  Cover Barrel  Envelope Spare Parts  Extractor  Flashhider  Gage  Rod Cleaning  Rod Cleaning, 4 Sections  Swab Holder  Tool Box, Portable	1 1 4 1 1 1 1 1 1 Set	C-1 C-1 C-1 C-1 C-1 C-1 C-1 C-1 C-1 C-1		None None None None None P-9 P-9 P-9 None	Bag Bag Bag Bag Bag Bag Bag Bag	4 x 8	E E E E E E E E E E E E E E E E E E E	-	
14	TM Manual	1	C-1		None	Bag	6 x 8	E		

#### EXPLANATION OF CODES

- C-1 Any applicable method not injurious to the item. Normally accomplished by wiping with a dry rag (DDD-R-30) (7920-205-3570).
- C-3 Wipe or scrub items with a rag (DDD-R-30) (7920-205-3570) saturated with dry-cleaning solvent (P-D-680) (6850-285-8012), or dip in solvent and brush clean.
- D-1 Wipe with clean rag (DDD-R-30) (7920-205-3570) to insure removal of solvent.
- P-9 Apply a light coat of corrosion preventative compound, lubricating oil, general purpose (VV-L-800) (9150-281-2007) by dipping or brushing.
- P-18 Wrap item with paper volatile corrosion inhibitor (MIL-P-3420) (8135-985-7242). Place dull side of material to the inside and foil side to outside.
- P-19 Apply a light coat of corrosion preventive compound (MIL-C-16173) (8030-526-1604) by dipping or brushing. Allow to dry before handling.

  NOTE

### CONTAINERS:

E-Bag—Fabricated from (MIL-B-131) (8135-282-0565).

Box-Fabricated from (PPP-F-320) (8135-132-9067).

Bag closure—Heat Seal.

Box closure—RSC Cartons: Seal the center seams of top and bottom with tape (PPP-T-60) (8135-890-9873).

OPF Cartons: Seal the top center seam with tape (PPP-T-60) (8135-890-9873).

Name	No. req'd	Material	Dimensions	FSN
Horizontal Cleat Vertical Cleat Ends Sides Top Bottom Skids	4 4 2 2 2 1 1 3	Wood Wood Plywood Plywood Plywood Wood	1" x 4" x 27½"	5510-220-6078 5510-220-6078 5530-554-8709 5530-554-8709 5530-554-8709 5530-554-8709 5510-220-6194

<sup>\*\*</sup>These items will be required in addition to the packaging materials listed above and will be used as needed.

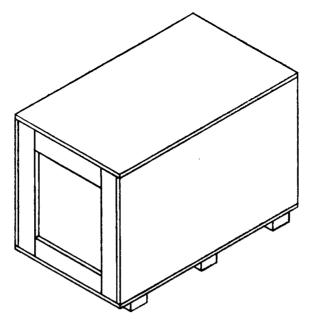


Figure A-9. Shipping Container.

### APPENDIX A-10

### PREPARATION INSTRUCTIONS FOR SHIPMENT: SURFACE VESSEL TRANSPORT

	FSN 1005–322–9716	Mount, Trip	ITEM DESCRIF ood, Machine Gun	PTION: Cal50, M3, W/E.	
PRESE	ERVED:	(Month)	(Day)	(Year)	
PRESE		MAXIMUM OF	180 DAYS		
		to instructions to h	e accomplished in	preparation of the equ	ipment for shipment.

Function: Relates to instructions to be accomplished in preparation of the equipment for shipment.

Mech: For initials of mechanic or responsible processing personnel to indicate function has been

For initials of inspector certifying that function has been completed as indicated by the mechanic

Step	Function	Mech	Insp
	a. Unit Responsibility.		
1	Assure that Mount, Tripod is in operating condition.		
<b>2</b> 3	Deliver Mount, Tripod to designated processing site. Unit Commanders, or representative, will remain with Mount, Tripod until acceptance by responsible preservation site personnel.		
_	b. Cleaning, Preservation, Packaging, Packing and Marking.		
$\frac{1}{2}$	Disassemble Mount, Tripod as necessary in preparation for cleaning.  Clean exterior surfaces of metal parts, with cleaning rags (DDD-R-30) (7920-205-3570) saturated with solvent, cleaning compound (MIL-C-372) (6850-753-4806).		
3	Further cleaning of metal parts shall be accomplished by complete immersion in dry-		
	cleaning solvent (P-D-680) (6850-285-8012) accompanied by scrubbing and agitation, or with a solvent saturated cleaning rag (DDD-R-30) (7920-205-3570).		
4	Rinse parts with clean drycleaning solvent (P-D-680) (6850-285-8012).		
5	Drain and dry cleaned parts with dry compressed air or with wiping rags (DDD-R-30) (7920-205-3570). All cleaned parts shall be dried prior to preservative applica-		
c	tion. Apply general purpose lubricating oil (VV-L-800) (9150-281-2007) to all metallic		
6	surfaces by any applicable procedure. Excess oil shall be drained prior to packaging.		Ì
7	Reassemble Mount, Tripod with the exception of the pintle assembly and the elevating mechanism.		
8	Fold the mount in a position to obtain the minimum cube.		
9	Wrap mount with a piece of volatile paper (MIL-P-3420) (8135-985-7242) 24" x 70".		
10	Overwrap mount with cushioning material (PPP-C-843) (8135-855-6969) 24" x 70".		
11	Secure cushioning material with pressure sensitive tape (PPP-T-60) (8135-890-9873) 2" x 6" (4 pieces required).		}
12	Wrap pintle assembly with a piece of volatile paper (MIL-P-3420) (8135-985-7242), 8" x 12".		
13	Overwrap pintle assembly with cushioning material (PPP-C-843) (8135-855-6969), 8" x 12".		
14	Secure cushioning material with pressure sensitive tape (PPP-T-60) (8135-890-9873) 2" x 6" (3 pieces required).		
15	Wrap elevating mechanism with a piece of volatile paper (MIL-P-3420) (8135-985-7242), 12" x 12".		

## WiWsW36SURVIVALEBOOKS.COM

Step	Function	Mech	Insp
16	Overwrap elevating mechanism with cushioning material (PPP-C-843) (8135-855-6969) 12" x 12".		
17	Secure cushioning material with pressure sensitive tape (PPP-T-60) (8135-890-9873), 2" x 6" (3 pieces required).		
18	Place cushioned mount, pintle assembly and elevating mechanism in a corrugated fiberboard box (PPP-F-320) (8135-132-9067), 47½" x 10" x 6".		
19	Fold Cover, Mount, Tripod and place on top of cushioned items.		
20	Close box and seal all seams and joints with pressure sensitive tape (PPP-T-60) (8135-890-9873) 2" x 170".	:	
21	The following markings shall be applied to each unit container with ink, marking, stencil, black (TT-I-559) (7510-161-0811): 1005-322-9716		
	Mount, Tripod, Machine Gun: Cal50, M3, W/E 1 Each		
	Preserved on (month-day-year) for a maximum of 180 days Gross Weight: 57.00 Cube: 1.793		
22	Assemble shipping container, 48¼" x 33" x 32" (see Figure A-10) utilizing 6D nails (FF-N-105) (5315-161-8607), 8D nails (FF-N-105) (5315-01-6507) and 16D nails (FF-N-105) (5315-010-6511).		
23	Pack 15 Mount, Tripod boxes, as unit packaged above, in assembled shipping container.		
24	Secure lid with 8D nails (FF-N-105) (5315-010-6507).		
25	Apply three (3) steel straps (QQ-S-781) (8135-283-0669) ¾" x 142" (3 required).		
26	Secure strapping with seals (8135-239-5293) (3 required).		
27	The following markings shall be applied to each shipping container with minimum		
	size 1" letters using ink, marking, stencil, black (TT-I-559) (751-161-0811): 1005-322-9716		
	Mount, Tripod, Machine Gun: Cal50, M3 W/E 15 Each		
	Preserved on (month-day-year) for a maximum of 180 days Gross Weight: 1,000.00 Cube: 37.987		
28	Preparation instructions sheets shall be completed and placed in a waterproof envelope (MIL-B-131) (8135-282-0565), size 10" x 12" and secured to the item/container in a conspicuous location.		
	<ul> <li>c. Deprocessing.</li> <li>Prior to placing this item in service, following receipt, deprocessing action, in reverse of checklist must be completed.</li> </ul>		

Table A-10. Packaging Materials List.

FSN	Item description	Unit of use qty
*5315-010-6507	Nail, General Purpose (FF-N-105), 8D, 2¾'' Long, 50 Pound Carton	2/3 lb.
*5315-010-6511	Nail, General Purpose (FF-N-105), 16D, 3¼" Long, 50 Pound Carton	½ lb.
*5315-161-8607	Nail, General Purpose (FF-N-105), 6D, 178" Long, 50 Pound Carton	
*5510-220-6078	Lumber, Soft Wood, (MM-L-751) 1" x 4"	
*5510-220-6226	Lumber, Soft Wood (MM-L-751) 4" x 4"	
*5530 <del>-</del> 554 <del>-</del> 8709	Plywood, Soft Wood (NN-P-530) 34" x 48" x 96" Sheet	
6850-285-8012	Solvent, Drycleaning (P-D-680) 55 Gallon Drum	
6850-753-4806	Cleaning Compound Solvent (MIL-C-372) 55 Gallon Drum	
7510-161-0811	Ink, Marking, Stencil, Black (TT-I-559) 1 Gallon Can	
7920-205-3570		

See footnotes at end of table.

Table A-10. Packaging Materials List.—Continued

FSN	Item description	Unit of use qt
8135-132-9067	Fiberboard, Corrugated (PPP-F-320) 48" x 96" Sheet	13½ sf.
*8135-239-5293	Seal, Strapping, Closed Type W/O Ears, ¾", 1.7812 x 0.8075 Wide 5,000 Per Box	3 ea.
*8135-282-0565	Barrier Material, Water-Vaporproofed Flexible (MIL-B-131) 36" x 200 Y and Roll	⅓ yd.
*8135-283-0669	Strapping, Steel, Nailless (QQ-S-781), ¾" x 0.023", 100 Pound Coil	35½ ft.
8135-855-6969	Cushioning Material, Cellulosic (PPP-C-843), ¾" x 24" x 167 Foot Per Package	6% ft.
8135-890-9873	Pressure Sensitive Tape (PPP-T-60) 2" x 60 Yard Roll	6½ vd.
8135-985-7242	Paper, Volatile, Packaging (MIL-P-3420) 36" x 100 Foot Roll	4½ Ft.
9150-281-2007	Corrosion, Preventative Compound, Lubricating Oil, General Purpose (VV-L-800) 55 Gallon Drum.	1 pt.
9310-160-7858	Board, Stencil, UU-S-625, 100 sh	(**).

c

Name	No. req'd	Material	Dimensions	FSN
Ends	2 2 1 1 3 4		33'' x 32'' x ¾''	5530-554-870 5530-554-870 5530-554-870 5510-220-622 5510-220-607

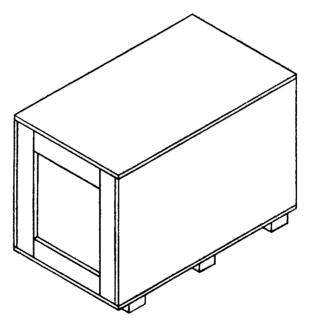


Figure A-10. Shipping Container.

<sup>\*</sup>Material requirements for 15 Mount, Tripods.

\*\*These items will be required in addition to the packaging materials listed above and will be used as needed.

12" x 12".

### APPENDIX A-11

	FSN ITEM DESCRIPTION		
	1005-322-9718 Mount, Tripod, Machine Gun: Cal .30, M2 W/E.		
PRES	SERVED: (Month) (Day) (Year)		
PRES	SERVED FOR A MAXIMUM OF 180 DAYS		
NOT	E: Function: Relates to instructions to be accomplished in preparation of the equipment	for shipn	nent.
	Mech: For initials of mechanic or responsible processing personnel to indicate in applicated	different	nas been
I	Insp: For initials of inspector certifying that function has been completed as indicate or processing personnel.	d by the	
Step	Function	Mech	Insp
	a. Unit Responsibility.		
1	Assure that Mount, Tripod is in operating condition.		
2	Deliver Mount, Tripod to designated processing site. Unit commanders or representative will remain with Mount, Tripods until acceptance		
3	by responsible preservation site personnel.		
	b. Cleaning, Preservation, Packaging, Packing, and Marking.		
1	Disassemble Mount Tripod as necessary in preparation for cleaning.		
$\overset{1}{2}$	Clean exterior surfaces of metal parts with cleaning rags (DDD-R-30) (7920-205-		
	$\sim 3570$ ) saturated with solvent cleaning compound (M1L-C-372) (6850-753-4800).	ı	
3	Further cleaning of metal parts shall be accomplished by complete immersion in dry cleaning solvent (P-D-680) (6850-285-8012), accompanied by scrubbing and agitation or with a solvent saturated cleaning rag (DDD-R-30) (7920-205-3570).		
4	Rings parts with clean dry cleaning solvent $(P-D-680)$ $(6850-285-8012)$ .		
5	Drain and dry cleaned parts with dry compressed air or with wiping rags (DDD-R-30) (7920-205-3570). All cleaned parts shall be dried prior to preservation ap		
6	plication.  Apply general purpose lubricating oil (VV-L-800) (9150-281-2007), to all metallic surfaces by any applicable procedure. Excess oil shall be drained prior to packaging.		
7	Reassemble Mount, Tripod with the exception of the pintle assembly, traverse and elevating mechanism and adapter assembly.		Ì
8	Fold the mount in a position to obtain the minimum cube.		
9	Wrap mount with a piece of volatile paper (MIL-P-3420) (8135-985-7242), 18		
10	Overwrap mount with cushioning material (PPP-C-843) (8135-855-6969), 18" x 40".		
11	Secure cushioning material with pressure sensitive tape (PPP-T-60) (8135-890-9873), 2" x 6" (3 pieces required).		
12	Wrap pintle assembly with a piece of volatile paper (MIL-P-3420) (8135-985-7242),		
13	1 - 1 - 1 - 1 - 1 - 1 - 1 - 1 - 1 - 1 -		

## Wilws SURVIVALEBOOKS.COM

Step	Function	Mech	Insp
14	Secure cushioning material with pressure sensitive tape (PPP-T-60) (8135-890-9873), 2" x 6" (3 pieces required).		
15	Wrap traverse and elevating mechanism with a piece of volatile paper (MIL-P-3420) (8135-985-7242), 12" x 14".		
16	Overwrap traverse and elevating mechanism with cushioning material (PPP-C-843) (8135-855-6969), 12" x 14".	į	
17	Secure cushioning material with pressure sensitive tape (PPP-T-60) (8135-890-9873) 2" x 6" (3 pieces required).		
18	Wrap Adapter Assembly with pin and rings attached with a piece of volatile paper (MIL-P-3420) (8135-985-7242) 9" x 12".		
19	Overwrap Adapter Assembly with pin and rings attached with cushioning material (PPP-C-843) (8135-855-6969) 9" x 12".		
20	Secure cushioning material with pressure sensitive tape (PPP-T-60) (8135-890-9873) 2" x 6" (3 pieces required).	į	
21	Place cushioned mount, pintle assembly, traverse and elevating mechanism and		
	adapter assembly in a corrugated fiberboard box (PPP-F-320) (8135-132-9067) 31%" x 7%" x 5%".		
22	Place Cover, mount tripod when applicable on top of cushioned items.		
23	Close box and seal the center seams of top and bottom pressure sensitive tape (PPP-T-60) (8135-890-9873) 2" x 120".		
24	The following markings shall be applied to each unit container with ink, marking, stencil, black (TT-I-559) (7510-161-0811) using weight specified below for each FSN:		
	Federal stock number		
	Item description 1 Each		
	Preserved on (month-day-year) for a maximum of 180 days		
	Gross Weight: Cube: .834 FSN: Wt		
	1005-322-971817.50		
	1005-710-559920.00		
25	Assemble shipping container, 46½" x 32" x 30" (see fig. A-11) utilizing 6D (FF-N-105) (5315-161-8607), 8D (FF-N-105) (5315-010-6507), and 16D (FF-N-105)		
	(5315-010-6511) nails.	İ	
26	Pack 30 mount, tripod boxes as unit packaged above in assembled shipping container, 46½" x 32" x 30".		
27	Secure lid with 8D nails (FF-N-105) (5315-010-6507)		
28	Apply three steel straps (QQ-S-781) (8135-283-0669) ¾" x 154" (3 required).		
29	Secure strapping with seals, ¾" (8135-239-5293).		
30	The following marking shall be applied to each shipping container with minimum		
	size 1" letters, using ink, marking, stencil, black (TT-I-559) (7510-161-0811),		
	using weight specified below for each Federal Stock Number:		
	Federal Stock Number		
	Item description		
į	30 Each		
	Preserved on (month-day-year) for a maximum of 180 days		
	Gross Weight: Cube: 34.062 FSN:		
	100% 000 000		
	$1005-322-9718_{}$ 677. 00   $1005-710-5599_{}$ 712. 00		
- 1	712.00		

Step	Function	Mech	Insp
31	Preparation instructions sheets shall be completed and placed in a waterproof envelope (MIL-B-131) (8135-282-0565), 10" x 12" and secured to the item/container in a conspicuous location.		
	c. Deprocessing. Prior to placing this item in service, following receipt, deprocessing action, in reverse, of checklist, must be completed.		

### Table A-11. Pickaging Materials List

FSN	Item description		
*5315-010-6507	Nail, General Purpose (FF-N-105), 8D, 2%" long, 50 Pound Carton	⅔ lb. ⅓ lb.	
*5315-010-6511	Nail, General Purpose (FF-N-105) 16D, 3¼" long, 50 Pound Carton	1/4 lb.	
*5315-161-8607	Nail, General Purpose (FF-N-103) 6D, 178 1011g, 30 1 0011d Carton	6 bf.	
*5510-220-6078	Lumber, Soft Wood (MM-L-751), 1" x 4"		
*5510-220-6226	Lumber, Soft Wood (MM-L-751), 4" X 4" Lumber, Soft Wood (MM-L-751), 4" X 4" Lumber, Soft Wood (MM-L-751), 4" X 4" Lumber, Soft Wood (MM-L-751), 4" X 4" Lumber, Soft Wood (MM-L-751), 4" X 4" Lumber, Soft Wood (MM-L-751), 4" X 4" Lumber, Soft Wood (MM-L-751), 4" X 4" Lumber, Soft Wood (MM-L-751), 4" X 4" Lumber, Soft Wood (MM-L-751), 4" X 4" Lumber, Soft Wood (MM-L-751), 4" X 4" Lumber, Soft Wood (MM-L-751), 4" X 4" Lumber, Soft Wood (MM-L-751), 4" X 4" Lumber, Soft Wood (MM-L-751), 4" X 4" Lumber, Soft Wood (MM-L-751), 4" X 4" Lumber, Soft Wood (MM-L-751), 4" X 4" Lumber, Soft Wood (MM-L-751), 4" X 4" Lumber, Soft Wood (MM-L-751), 4" X 4" Lumber, Soft Wood (MM-L-751), 4" X 4" Lumber, Soft Wood (MM-L-751), 4" X 4" Lumber, Soft Wood (MM-L-751), 4" X 4" Lumber, Soft Wood (MM-L-751), 4" Lumber, Soft Wood (MM-L-751), 4" Lumber, Soft Wood (MM-L-751), 4" Lumber, Soft Wood (MM-L-751), 4" Lumber, Soft Wood (MM-L-751), 4" Lumber, Soft Wood (MM-L-751), 4" Lumber, Soft Wood (MM-L-751), 4" Lumber, Soft Wood (MM-L-751), 4" Lumber, Soft Wood (MM-L-751), 4" Lumber, Soft Wood (MM-L-751), 4" Lumber, Soft Wood (MM-L-751), 4" Lumber, Soft Wood (MM-L-751), 4" Lumber, Soft Wood (MM-L-751), 4" Lumber, Soft Wood (MM-L-751), 4" Lumber, Soft Wood (MM-L-751), 4" Lumber, Soft Wood (MM-L-751), 4" Lumber, Soft Wood (MM-L-751), 4" Lumber, Soft Wood (MM-L-751), 4" Lumber, Soft Wood (MM-L-751), 4" Lumber, Soft Wood (MM-L-751), 4" Lumber, Soft Wood (MM-L-751), 4" Lumber, Soft Wood (MM-L-751), 4" Lumber, Soft Wood (MM-L-751), 4" Lumber, Soft Wood (MM-L-751), 4" Lumber, Soft Wood (MM-L-751), 4" Lumber, Soft Wood (MM-L-751), 4" Lumber, Soft Wood (MM-L-751), 4" Lumber, Soft Wood (MM-L-751), 4" Lumber, Soft Wood (MM-L-751), 4" Lumber, Soft Wood (MM-L-751), 4" Lumber, Soft Wood (MM-L-751), 4" Lumber, Soft Wood (MM-L-751), 4" Lumber, Soft Wood (MM-L-751), 4" Lumber, Soft Wood (MM-L-751), 4" Lumber, Soft Wood (MM-L-751), 4" Lumber, Soft Wood (MM-L-751), 4" Lumber, Soft Wood (MM-L-751), 4" Lumber, Soft Wood (MM-L-751), 4" Lumber, Soft Wood (MM-L-751), 4"	57 sf.	
*5530-554-8709	Plywood, Soft Wood (NN-P-530), 3/1" x 48" x 96" Sheet	16 nt	
6850-285-8012	Solvent, Dry Cleaning (P-D-680) 55 Gallon Drum	½ pt.	
6850-753-4806	Cleaning Compound Solvent (MIL-C-372) 55 Gallon Drum	(**).	
7510-161-0811	Ink, Marking, Steneil, Black (TT-I-559), 1 Gallon Can	, ,	
7920–205–3570	Rag, Wiping (DDD-R-30) 50 Pound Bale	7 sf.	
8135-132-9067	Fiberboard, Corrugated (PPP-F-320), 48" x 96" Sheet	3 ea.	
*8135-239-5293	Seal, Strapping, Closed Type W/O Ears, ¾", 1.7812 x 0.8075 Wide	0 ea.	
*8135-282-0565	Barrier Material, Water-Vaporproofed, Flexible (MIL-B-131), 36" x 200 Yard Roll	⅓ yd.	
*8135-283-0669	Strapping, Steel, Nailless (QQ-S-781), 3/4" x 0.023", 100 Pound Coil	38½ ft.	
8135-855-6969	Cushioning Material, Cellulosic (PPP-C-843), 34" x 24" x 167 Foot Package	1½ ft.	
8135-890-9873	Pressure Sensitive Tape (PPP-T-60), 2" x 60 Yard Roll.	4½ yd.	
8135-985-7242	Paper, Volatile, Packaging (MIL-P-3420), 36" x 100 Foot Roll	2½ ft.	
9150-281-2007	Corrosion, Preventative Compound, Lubricating oil, General Purpose, (VV-L-800), 55 Gallon	⅓ pt.	
9310-160-7858	Drum.   Board, Stencil, UU-S-625 100 sh	(**).	

FSN	Item description			Unit of use qty.	
Name	Qty req'd	Material	Dimensions	FSN	
Ends Sides Top Bottom Skids Cleats	2 2 1 1 3 4 4	Plywood Plywood Plywood Plywood Wood Wood	32" x 30" x ¾"	5530-554-8709 5530-554-8709 5530-554-8709 5530-554-8709 5510-220-6226 5510-220-6078	

<sup>\*</sup>Material requirements for 30 Mount, Tripod.

\*\*These items will be required in addition to the packaging materials listed above and will be used as needed.

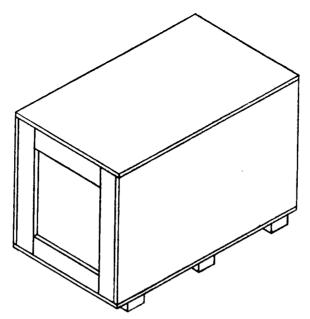


Figure A-11. Shipping Container.

### APPENDIX A-12

[	FSN ITEM DESCRIPTION  1005-322-9736 Rifle, Caliber .30-06, Winchester, Model 70.		
	SERVED:		
1	E: Function: Relates to instructions to be accomplished in preparation of the equipment Mech: For initials of mechanic or responsible processing personnel to indicate completed. Insp: For initials of inspector certifying that function has been completed as indicate or processing personnel.	function	has been
Step	Function	Mech	Insp
1 2 3 4	<ul> <li>a. Unit Responsibility.</li> <li>Assure that weapon is in operating condition prior to movement to processing site.</li> <li>Certify that weapon and containers are free of ammunition.</li> <li>Deliver weapon, complete with tools and equipment, to designated processing site.</li> <li>Unit Commander, or representative, will remain with weapons until acceptance by responsible preservation site personnel.</li> </ul>		
	b. Cleaning, Preservation, Packaging, Packing and Marking.		
	WARNING		
	Before cleaning and packaging, BE SURE WEAPON IS CLEAR. Do not actuate trigger until weapon has been cleared. Inspect chamber to insure that it is empty and check to see that no ammunition is in position to be introduced. Avoid having live ammunition in vicinity of work area.		
$\frac{1}{2}$	Disassemble weapon, as necessary, to accomplish thorough cleaning.  Clean exterior surfaces of metal parts with cleaning rags (DDD-R-30) (7920-205-3570) saturated with solvent cleaning compound (MIL-C-372) (6050-753-4806).		
3	Clean barrel bore, chamber and heavy contaminants of exterior metal with snug fitting bristle brush (1005–556–4174) and swabs (1005–288–3565), saturated with solvent cleaning compound (MIL–C–372) (6850–753–4806). Use rod furnished as "special tools".		
4	Further cleaning of metal parts shall be accomplished by complete immersion in drycleaning solvent (P-D-680) (6850-285-8012) accompanied by scrubbing and agitation or with a solvent-saturated cleaning rag (DDD-R-30) (7920-205-3570).		
5	Rinse metal parts with clean dry-cleaning solvent (P-D-680) (6850-285-8012).		
6	Drain and dry cleaned parts with dry, compressed air or with wiping rags (DDD-R-30) (7920-205-3570). The barrel bore and chamber shall be thoroughly dried prior to preservative application.		
7	Apply general purpose lubricating oil (VV-L-800) (9150-281-2007), to all metallic surfaces by any applicable procedure. Excess oil shall be drained prior to packaging.		
8	Reassemble weapon.		
9	Insert a VCI treated bore tube (1005-336-0225) into bore of barrel bending protruding portion over the muzzle end.		

Step	Function	Mech	Insp
10	Fold sling and wrap with a piece of volatile paper (MIL-P-3420) (8135-985-7242), 8" x 12".		
11	Wrap weapon with a piece of volatile paper (MIL-P-3420) (8135-985-7242), 18" x 50".	į	
12 13	Insert weapon and sling in a barrier bag (MIL-B-131) (8135-282-0565), 12" x 50". Close bag by heat sealing.		
14	Wrap each bagged weapon with cushioning material (PPP-C-843) (8135-855-6969), 18" x 50".		
15	Secure cushioning with pressure sensitive tape (PPP-T-60) (8135-890-9873), 2" x 6" (4 pieces required).		
16	Position four (4) bag cushioned weapons alternately in a corrugated fiberboard box (PPP-F-320) (8135-132-9067), 47½" x 19½" x 3½".	į	
17	Cover weapons with cushioning material (PPP-C-843) (8135-855-6969), 20" x 46".		
18	Close and seal container with pressure sensitive tape (PPP-T-60) (8135-890-9873)  2" x 50" (2 pieces required).		
19	The following markings shall be applied to each unit container with ink, marking		
	stencil, black (TT-1-559) (7510-161-0811).		
	1005-322-9736		
	Rifle, Caliber .30-06, Winchester, Model 70		
	4 Each		
	Preserved on (month-day-year) for a maximum of 180 days		
20	Gross Weight: 44.00 Cube: 2.204		
	Assemble a shipping container, 48" x 40" x 40" (see Figure A-12), utilizing 8D nails (FF-N-105) (5315-010-6507); 16D nails (FF-N-105) (5315-010-6511), and 6D nails (FF-N-105) (5315-161-8607).		
21	Pack eighty (80) rifle containers, unit packaged as above, in shipping container.		
22	Secure lid with 8D nails (FF-N-105) (5315-010-6507).		
3	Apply steel strapping (QQ-S-781) (8135-283-0669), ¾" x 180" (3 pieces required).		
4	Secure steel strapping with seals (8135–239–5293) (3 pieces required).	Ì	
25	The following marking shall be applied to each shipping container with minimum size		
	1" letters, using ink, marking, stencil, black (TT-I-559) (7510-161-0811)		
	1005-322-9736	İ	
	Rifle, Caliber .30-06, Winchester, Model 70		
	80 Each	ĺ	
	Preserved on (month-day-year) for a maximum of 180 days Gross Weight: 1000.00 Cube: 54.470		
7			
	Preparation instructions sheets shall be completed and placed in a waterproof envelope (MIL-B-131) (8135-282-0565), size 10" x 12" and secured to the item/container in a conspicuous location.		
- -	c. Deprocessing.		
	Prior to placing the item in service following receipt, deprocessing action in reverse of		
	checklist above, must be completed.		

Table A-12. Packaging Materials List

FSN	Item description	Unit of use qty
1005-288-3565	Swab, Small Arms Cleaning, 2½" x 2½", 1,000 Per Package	1 ea.
1005-336-0225	Bore Tube, VCI Treated, .19 O.D. x 28½"	1 ea.
*1005-556-4174	Brush, Cleaning, Small Arms: Bore	1 ea.
*5315-010-6507	Nail, General Purpose (FF-N-105), 8D, 2%" long, 50 Pound Carton	1 lb.
*5315-010-6511	Nail, General Purpose (FF-N-105), 16D, 3¼" Long, 50 Pound Carton	⅓ lb.
*5315-161-8607	Nail, General Purpose (FF-N-105), 6D, 1%" Long, 50 Pound Carton	⅓ lb.
*5510-220-6078	Lumber, Soft Wood (MM-L-751), 1" x 4"	8 bf.
*5510-220-6226	Lumber, Soft Wood (MM-L-751), 4" x 4"	15 bf.
*5530-554-8709	Plywood, Soft Wood (NN-P-530), 34" x 48" x 96" Sheet	80 sf.
6850-285-8012	Solvent, Dry Cleaning (P-D-680) 55 Gallon Drum	1 pt.
6850-753-4806	Cleaning Compound Solvent (MIL-C-372), 55 Gallon Drum	1 pt.
7510-161-0811	Ink, Marking, Stencil, Black (TT-I-559), 1 Gallon Can	(***).
7920-205-3570	Rag, Wiping (DDD-R-30), 50 Pound Bale	(***).
**8135-132-9067	Fiberboard, Corrugated (PPP-F-320), 48" x 96" Sheet	22 sf.
*8135-239-5293	Seal, Strapping, Closed Type W/O Ears, 34", 1/7812 x 0.8075 Wide, 5,000 Per Box	3 ea.
8135-282-0565	Barrier Material, Water-Vaporproofed, Flexible (MIL-B-131), 36" x 200 Yard Roll.	1¼ yd.
*8135-282-0565	Barrier Material, Water-Vaporproofed, Flexible (MIL-B-131), 36" x 200 Yard Roll.	⅓ yd.
*8135-283-0669	Strapping, Steel, Nailless, 3/4" x 0.023", 100 Pound Coil	45 ft.
8135-855-6969	Cushioning Material, Cellulosic (PPP-C-843), 34" x 24" x 167 Feet Per Package	31/8 ft.
**8135-855-6969	Cushioning Material, Cellulosic (PPP-C-843), 3/4" x 24" x 167 Feet Per Package	3¼ ft.
8135-890-9873	Tape, Pressure Sensitive (PPP-T-60), 2" x 60 Yard Roll	3/4 yd.
**8135-890-9873	Pressure Sensitive Tape (PPP-T-60), 2" x 60 Yard Roll	2¾ yd.
8135-985-7242	Paper, Volatile, Packaging (MIL-P-3420) 36" x 100 Foot Roll.	21/3 ft.
9150-281-2007	Corrosion, Preventative Compound, Lubricating Oil, General Purpose (VV-L-800) 55 Gallon	
9100-201-2007	Drum.	
9310-160-7858	Board, Stencil, UU-S-625 100 sh	(***).

<sup>\*</sup>Material requirements; for 80 rifles.

Name	Qty req'd	Material	Dimensions	FSN
EndsSidesBottomCleatSkidSkid		PlywoodPlywood	40" x 40" x 34" 51" x 40" x 34" 51" x 41½" x 34" 51" x 41½" x 34" 1" x 4" x 39¾" 1" x 4" x 34½" 4" x 4" x 41½"	5530-554-8709 5530-554-8709 5530-554-8709 5530-554-8709 5510-220-6078 5510-220-6226

<sup>\*\*</sup>Material requirements for 4 rifles.

<sup>\*\*\*</sup>These items will be required in addition to the packaging materials listed above and will be used as needed.

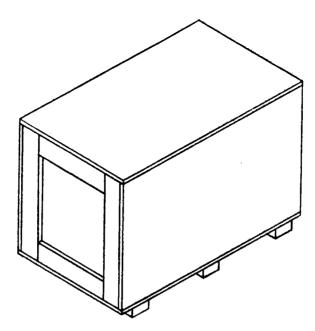


Figure A-12. Shipping Containers.

### APPENDIX A-13

	FSN ITEM DESCRIPTION		
	1005-345-6124 Pistol, Cal45, M1911A1 MM, W/E.		
	☐ 1005-738-3026 Pistol, Cal45, M1911A1, W/E.		
PRE	SERVED:		
	(Month) (Day) (Year)		
	SERVED FOR A MAXIMUM OF 180 DAYS		
COM			
	Function: Relates to instructions to be accomplished in preparation of the equipment Mech: For initials of mechanic or responsible processing personnel to indicate	for ships	nent.
	completed.	lunction	nas been
	Insp: For initials of inspector certifying that function has been completed as indicate	ed by the i	mechanic
	or processing personnel.	ou by one i	
			 [
Step	Function	$\mathbf{Mech}$	Insp
			,
	a. Unit Responsibility.		
1	Assure that weapon is in good operating condition.		
2	Certify that weapon, magazines, and containers are free of ammunition and explosives.		
3	As directed, weapon, complete with tools and equipment will be delivered to designated		
	processing site.		
4	Unit Commander or representative will remain with equipment until acceptance by		
	responsible preservation site personnel.		
	b. Cleaning, Preservation, Packaging, Packing and Marking.		
	WARNING		
	Before cleaning and packaging, BE SURE WEAPON IS CLEAR. Do not actuate trigger until weapon has been cleared. Inspect chamber to		
	insure that it is empty and check to see that no ammunition is in posi-		
	tion to be introduced. Avoid having live ammunition in vicinity of		
	work area.		
1	Disassemble weapon as necessary to accomplish thorough cleaning.		
2	Clean barrel bore, chamber and any parts having heavy contaminates with a metallic		
	brush (1005-550-4036) saturated with solvent, cleaning compound (MIL-C-372)		
i	(6850–753–4806). Use rod furnished as "special tools".		
3	Remove cleaner from bore and chamber using swab, small arms, size 2½" x 2½"		
4	(1005–288–3565).		
4	Further cleaning of all surfaces shall be accomplished by complete immersion, or by wiping with rags (DDD-R-30) (7920-205-3570) saturated with solvent (P-D-		
	680) (6850–285–8012), accompanied by scrubbing and agitation.		
5	Position parts to allow complete drainage.		
6	Rinse parts in clean solvent (P-D-680) (6850-285-8012), to remove residues.		
7	Drain and dry with compressed air, or wipe with rags (DDD-R-30) (7920-205-3570).		
8	Cleaning of canvas, webbing, synthetic materials and wood, shall be by any process,		
	or combination of processes which will accomplish thorough cleaning without		
	damage to the item(s). Clean by brushing, wiping, etc.		
9	Reassemble weapon.		

Step	Function	Mech	Insp
10	Metallic surfaces of weapons, shall be coated with corrosion preventative compound (VV-L-800) (9150-281-2007), applied by dipping.		
11	Drain excess oil from weapon, changing draining position as necessary to accomplish thorough drainage.		
12	Wrap pistol with a 12" x 18" piece of paper, volatile, packaging (MIL-P-3420) (8135-985-7242).		
13	Place each wrapped pistol in a 10" x 12" bag (MIL-B-131) (8135-282-0565).		
14	Close bag by heat sealing.	*	
15	Place sealed bag in unit fiberboard box (PPP-F-320) (8135-132-9067), size $10\%''$ x $6''$ x $3\%''$ .		
16	Rod cleaning shall be cleaned by wiping with rags (DDD-R-30) (7920-205-3570) saturated with solvent (P-D-680) (6850-285-8012).		
17	Dry rod using compressed air, or by wiping with rags (DDD-R-30) (7920-205-3570).		
18	Brush, cleaning shall be cleaned by immersion, followed by agitation in solvent (P-D-680) (6850-285-8012).		
19	Drain excess solvent from brush and dry with compressed air.		
20	Clean magazines by immersion and agitation in solvent (P-D-680) (6850-285-8012).		
21	Dry magazines with compressed air, or by wiping with rags (DDD-R-30) (7920-205-3570).		
22	Overwrap cleaning rod, brush, and magazines with volatile paper (MIL-P-3420) (8135-985-7242) size 12" x 16".		
23	Clean holster by wiping with rags (DDD-R-30) (7920-205-3570), or by using compressed air.		
24	Dry holster by wiping with rags (DDD-R-30) (7920-205-3570).		
25	Wrap all straps and thongs around body of holster.		
26	Wrap holster with barrier material (MIL-B-121) (8135-226-3124) size 12" x 16".		
27 28	Secure wrap with tape (PPP-T-60) (8135-890-9873) size 2" x 4" (3 pcs required).  Place wrapped cleaning rod, brush and magazines, together with the wrapped holster in the unit container.		Í
29	Fill void space of unit container with cushioning material (PPP-C-843) (8135-855-6969), size 12" x 18".		
30	Seal all seams and joints of container with tape (PPP-T-60) (8135-890-9873) size 2" x 66".		
31	The following marking shall be applied to each unit container with ink, marking, stencil, black (TT-I-559) (7510-161-0811):		
	Federal Stock Number		i
	Item description		
	1 Each		
	Preserved on (month-day-year) for a maximum of 180 days Gross Weight: 4.55 Cube: .166		
32	Assemble cleated plywood shipping container, size 33¼" x 26¾" x 24¾" in accordance		
02	with Figure A-13 using 8D nails (FF-N-105) (5315-010-6507), 10D nails (FF-N-		
	105) (5315-010-6509), and 6D nails (FF-N-105) (5315-161-8607).		
33	Place 72 unit packaged weapons, W/E in a shipping container (Figure A-13).		
34	Close shipping container with 8D nails (FF-N-105) (5315-010-6507).		
35	Secure shipping container with steel strapping (QQ-S-781) (8135-283-0669) size 3" x 114" long, 3 pcs required.		
36	Secure steel strapping with 3 seals ¾'' (8135–239–5293).		
37	The following marking shall be applied to each shipping container with minimum		
	size 1" letter using ink, marking, stencil, black (TT-I-559) (7510-161-0811): Federal Stock Number		
	Item description		

Step	Function	Mech	Insp
38	72 Each Preserved on (month-day-year) for a maximum of 180 days Gross Weight: 435.00 Cube: 16.58 Preparation instructions sheets shall be completed and placed in a waterproof envelope (MIL-B-131) (8135-282-0565), size 10" x 12" and secured to the item/container in a conspicuous location.		
	c. Deprocessing.  Prior to placing this item in service, following receipt, deprocessing action will be in reverse of check list above.		

#### Table A-13. Packaging Materials List

FSN	Item description	Unit of use qty
1005-288-3565	   Swab, Small Arms, Cleaning, 2½'' x 2½'', 1,000 per Package	1 ea.
*1005-550-4036	Brush, Cleaning	1 ea.
**5315-010-6507	Nail, General Purpose (FF-N-105), 8D, 2%" Lg., 50 Pounds per Carton	¾ lb.
**5315 -010 -6509	Nail, General Purpose (FF-N-105), 10D, 2%" Lg., 50 Pounds per Carton	⅓ lb.
**5315-161-8607	Nail, General Purpose (FF-N-105), 6D, 17%" Lg., 50 Pounds per Carton	⅓ lb.
**5510-220-6078	Lumber, Soft Wood (MM-L-751), 1" x 4"	5 bf.
**5510-220-6214	Lumber, Soft Wood (MM-L-751), 3" x 4"	4¾ bf.
**5530-554-8709	Plywood, Soft Wood (NN-P-530), 3/4" x 48" x 96" Sheet	35 sf.
6850-285-8012	Solvent, Dry Cleaning (P-D-680), 55 Gallon Drum	1 qt.
6850-753-4806	Cleaning Compound Solvent (MIL-C-372), 55 Gallon Drum	
7510-161-0811	Ink, Marking, Stencil, Black (TT-I-559), 1 Gallon Can	(***)
7920-205-3570	Rag, Wiping (DDD-R-30), 50 Pound Bale	(***)
8135-132-9067	Fiberboard, Corrugated (PPP-F-320), 48" x 96" Sheet	2½ sf.
8135-226-3124	Barrier Material, Greaseproof, Waterproof, Flexible (MIL-B-121), 36" x 200 Yard Roll	1/4 yd.
**8135-239-5293	Seal, Strapping, Closed Type, W/O Ears, ¾'', 1.7812 x 0.8075 Wide, 5,000 per Box	3 ea.
8135-282-0565	Barrier Material, Water-Vaporproofed, Flexible (MIL-B-131), 36" x 200 Yard Roll.	1/4 yd.
**8135-282-0565	Barrier Material, Water-Vaporproofed, Flexible (MIL-B-131), 36" x 200 Yard Roll	1/3 yd.
**8135-283-0669	Strapping, Steel, Nailless (QQ-S-781), 34" x 0.023", 100 Pound Coil	28½ ft.
8135-855-6969	Cushioning Material, Cellulosic (PPP-C-843), 34" x 24" x 167 Foot Package	3/4 ft.
8135-890-9873	Pressure Sensitive Tape (PPP-T-60), 2" x 60 Yard Roll	1 vd.
8135-985-7242	Paper, Volatile, Packaging (MIL-P-3420), 36" x 100 Foot Roll	1 ft.
9150-281-2007	Corrosion, Preventative Compound, Lubricating Oil, General Purpose (VV-L-800), 55 Gallon	1 pt.
5100 EGI E001	Drum.	1
9310-160-7858	Board, Stencil, UU-S-625, 100 sh	(***).

Name	No. req'd	Material	Dimensions	FSN
EndsSides	2 2 1 1 4 4 2	Plywood Plywood Wood Wood	36¼'' x 27¾'' x ¾''	5530-554-8709 5530-554-8709 5530-554-8709 5530-554-8709 5510-220-6078 5510-220-6214

<sup>\*</sup>Material requirements for 20 pistols.

\*\*Material requirements for 72 pistols.

\*\*These items will be required in addition to the packaging materials listed above and will be used as needed.

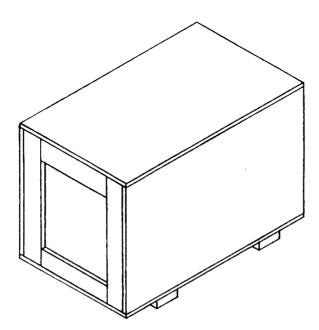


Figure A-13. Shipping Container.

### APPENDIX A-14

	FSN ITEM DESCRIPTION		
	<ul> <li>☐ 1005-561-2003</li> <li>☐ 1005-673-7965</li> <li>Pistol, Cal45, M1911A1, W/E.</li> <li>☐ Pistol, Cal45, M1911A1, W/E.</li> </ul>		
PRI	CSERVED:		
NOT	Function: Relates to instructions to be accomplished in preparation of the equipment Mech:  For initials of mechanic or responsible processing personnel to indicate completed.  Insp: For initials of inspector certifying that function has been completed as indicate or processing personnel.	function	has been
Step	Function	Mech	Insp
$1 \\ 2$	a. Unit Responsibility.  Assure that weapon is in good operating condition.  Certify that weapon, magazines and containers are free of ammunition and explosives.		
3	As directed, weapon, complete with tools and equipment, will be delivered to designated processing site.		
	Unit Commander, or representative, will reamin with equipment until acceptance by responsible preservation site personnel.		
	b. Cleaning, Preservation, Packaging, Packing and Marking.		
i	WARNING		
	Before cleaning and packaging, BE SURE WEAPON IS CLEAR. Do not actuate trigger until weapon has been cleared. Inspect chamber to insure that it is empty and check to see that no ammunition is in position to be introduced. Avoid having live ammunition in vicinity of work area.		
1	Disassemble weapon, as necessary, to accomplish thorough cleaning.		
2	Clean barrel bore, chamber and any parts having heavy contaminates with a metallic brush (1005-550-4036) saturated with solvent, cleaning compound (MIL-C-372) (6850-753-4806). Use rod furnished as "special tools".		
3	Remove cleaner from bore and chamber using swab, small arms, size $2\frac{1}{2}$ x $2\frac{1}{2}$ (1005–288–3565).		
4	Further cleaning of all surfaces shall be accomplished by complete immersion, or by wiping with rag (DDD-R-30) (7920-205-3570) saturated with solvent (P-D-680) (6850-285-8012) accompanied by scrubbing and agitation.		
5	Position parts to allow complete drainage.		
6 7	Rinse parts in clean solvent (P-D-680) (6850-285-8012) to remove residues.  Drain and dry with compressed air, or wipe with rags (DDD-R-30) (7920-205-3570).		
8	Cleaning of canvas, webbing, synthetic materials and wood, shall be by any process, or combination of processes which will accomplish thorough cleaning without		
9	damage to the item(s). Clean by brushing, wiping, etc. Reassemble weapon.		

Step	Function	Mech	Insp
10	Metallic surfaces of weapons shall be coated with corrosion preventative compound (VV-L-800) (9150-281-2007), applied by dipping.		
11	Drain excess oil from weapon, changing draining position as necessary to accomplish thorough drainage.		
12 13	Wrap pistol with a 12" x 18" piece of paper, volatile (MIL-P-3420) (8135-985-7242). Place each wrapped pistol in a 10" x 12" bag (MIL-B-131) (8135-282-0565).		
14	Close bag by heat sealing.		
15	Place sealed bag in unit fiberboard box (PPP-F-320) (8135-132-9067) size 10½" x 6" x 3½".		
16	Rod, cleaning shall be cleaned by wiping with rags (DDD-R-30) (7920-205-3570) saturated with solvent (P-D-680) (6850-285-8012).	E	
17 18	Dry rod using compressed air, or by wiping with rags (DDD-R-30) (7920-205-3570). Brush, cleaning shall be cleaned by immersion, followed by agitation in solvent (P-D-680) (6850-285-8012).		
19	Drain excess solvent from brush and dry with compressed air.		
20	Clean magazines by immersion and agitation in solvent (P-D-680) (6850-285-8012).		
21	Dry magazines with compressed air, or by wiping with rags (DDD-R-30) (7920–205-3570).		
22	Overwrap cleaning rod, brush, and magazines with volatile paper (MIL-P-3420) (8135-985-7242) size 12" x 12".		
23	Clean holster by wiping with rags (DDD-R-30) (7920-205-3570), or by using compressed air.		
24	Dry holster by wiping with rags (DDD-R-30) (7920-205-3570).		
25	Wrap all straps and thongs around body of holster.		
26	Wrap holster with barrier material (MIL-B-121) (8135-226-3124), size 12" x 16".		
27 28	Secure wrap with tape (PPP-T-60) (8135-890-9873) size 2" x 4" (3 pieces required). Place wrapped cleaning rod, brush, and magazines, together with the wrapped holster, in the unit container. Secure 16	·	
29	in the unit container. See step 16. Fill void space of unit container with cushioning material (PPP-C-843) (8135-855-6969) size 12" x 18".		
30	Seal all seams and joints of container with tape (PPP-T-60) (8135-890-9873) size 2" x 66".		
31	The following marking shall be applied to each unit container with ink, marking, stencil, black (TT-I-559) (7510-161-0811).  Federal Stock Number		
	Item description 1 Each		
	Preserved on (month-day-year) for a maximum of 180 days Gross Weight 4.22 Cube .166		
32	Assemble cleated plywood shipping container, 33%" x 26%" x 24%" in accordance with Figure A-14, using 8D nails (FF-N-105) (5315-010-6507), 10D nails (FF-N-105) (5315-010-6509) and 6D nails (FF-N-105) (5315-161-8607).		
33	Place 72 unit packaged weapons, W/E in a shipping container (Figure A-14).		
34	C ose shipping container with 8D nails (FF-N-105), (3515-010-6507).		
35	Secure shipping container with steel strapping (QQ-S-781) (8135-283-0669) %" x 117" long. (2 pieces required).		
36	Secure steel strapping with 3 seals 3/11 (8135-239-5293).		
37	The following marking shall be applied to each shipping container with minimum 1" letters using ink, marking, stencil, black (TT-I-559) (7510-161-0811).  Federal Stock Number		
	Item description		
	72 Each		
	Preserved on (month-day-year) for a maximum of 180 days	ļ	
	Gross Weight: 406 Cube 16.58	į	

TM 750-136

## WWW.SURVIVALEBOOKS.COM

Step	Function	Mech	Insp
38	Preparation instructions sheets shall be completed and placed in a waterproof envelope (MIL-B-131) (8135-282-0565) 10" x 12" and secured to the item/container in a conspicuous location.		
-	c. Deprocessing: Prior to placing the item in service following receipt, deprocessing action, in reverse of checklist must be completed.		

### Table A-14. Packaging Materials List

FSN	Item description	Unit of use qt
1005-288-3565	Swab, Small Arms Cleaning, 2½'' x 2½'', 1,000 per package	1 ea.
	Device Cleaning	1 ea.
*1005-550-4036	Nail, General Purpose (FF-N-105) 8D, 2%" long, 50 pounds per carton	⅔ lb.
**5315-010-6507	Nail, General Purpose (FF-N-105) 10D, 2%' long, 50 pounds per carton	¼ lb.
**5315-010-6509	Nail, General Purpose (FF-N-105) 10D, 2% 10dg, 50 pounds per carton Nail, General Purpose (FF-N-105) 6D, 1%" long, 50 pounds per carton	½ lb.
**5315-161-8607	Lumber, Soft Wood (MM-L-751), 1" x 4"	5 bf.
**5510-220-6078	Lumber, Soft Wood (MM-L-751), 1 X 4 Lumber, Soft Wood (MM-L-751) 3" x 4" Lumber, Soft Wood (MM-L-751) 3" x 4" Lumber, Soft Wood (MM-L-751) 3" x 4" Lumber, Soft Wood (MM-L-751) 3" x 4" Lumber, Soft Wood (MM-L-751) 3" x 4" Lumber, Soft Wood (MM-L-751) 3" x 4" Lumber, Soft Wood (MM-L-751) 3" x 4" Lumber, Soft Wood (MM-L-751) 3" x 4" Lumber, Soft Wood (MM-L-751) 3" x 4" Lumber, Soft Wood (MM-L-751) 3" x 4" Lumber, Soft Wood (MM-L-751) 3" x 4" Lumber, Soft Wood (MM-L-751) 3" x 4" Lumber, Soft Wood (MM-L-751) 3" x 4" Lumber, Soft Wood (MM-L-751) 3" x 4" Lumber, Soft Wood (MM-L-751) 3" x 4" Lumber, Soft Wood (MM-L-751) 3" x 4" Lumber, Soft Wood (MM-L-751) 3" x 4" Lumber, Soft Wood (MM-L-751) 3" x 4" Lumber, Soft Wood (MM-L-751) 3" x 4" Lumber, Soft Wood (MM-L-751) 3" x 4" Lumber, Soft Wood (MM-L-751) 3" x 4" Lumber, Soft Wood (MM-L-751) 3" x 4" Lumber, Soft Wood (MM-L-751) 3" x 4" Lumber, Soft Wood (MM-L-751) 3" x 4" Lumber, Soft Wood (MM-L-751) 3" x 4" Lumber, Soft Wood (MM-L-751) 3" x 4" Lumber, Soft Wood (MM-L-751) 3" x 4" Lumber, Soft Wood (MM-L-751) 3" x 4" Lumber, Soft Wood (MM-L-751) 3" x 4" Lumber, Soft Wood (MM-L-751) 3" x 4" Lumber, Soft Wood (MM-L-751) 3" x 4" Lumber, Soft Wood (MM-L-751) 3" x 4" Lumber, Soft Wood (MM-L-751) 3" x 4" Lumber, Soft Wood (MM-L-751) 3" x 4" Lumber, Soft Wood (MM-L-751) 3" x 4" Lumber, Soft Wood (MM-L-751) 3" x 4" Lumber, Soft Wood (MM-L-751) 3" x 4" Lumber Wood (MM-L-751) 3" x 4" Lumber Wood (MM-L-751) 3" x 4" Lumber Wood (MM-L-751) 3" x 4" Lumber Wood (MM-L-751) 3" x 4" Lumber Wood (MM-L-751) 3" x 4" Lumber Wood (MM-L-751) 3" x 4" Lumber Wood (MM-L-751) 3" x 4" Lumber Wood (MM-L-751) 3" x 4" Lumber Wood (MM-L-751) 3" x 4" Lumber Wood (MM-L-751) 3" x 4" Lumber Wood (MM-L-751) 3" x 4" Lumber Wood (MM-L-751) 3" x 4" Lumber Wood (MM-L-751) 3" x 4" Lumber Wood (MM-L-751) 3" x 4" Lumber Wood (MM-L-751) 3" x 4" Lumber Wood (MM-L-751) 3" x 4" Lumber Wood (MM-L-751) 3" x 4" Lumber Wood (MM-L-751) 3" x 4" Lumber Wood (MM-L-751) 3" x 4" Lumber Wood (MM-L-751) 3" x 4" Lumber Wood (MM-L-751	4¾ bf.
**5510-220-6214	Lumber, Soft Wood (MM-L-751) 3° X 4°	35¼ sf.
<b>**</b> 5530–554–8709	Plywood, Soft Wood (NN-P-530) 3/" x 48" x 96" sheet	3 pt.
6850-285-8012	Solvent, Dry Cleaning (P-D-680), 55 gallon drum	3 pt.
6850-753-4806	Cleaning Compound Solvent (MIL-C-372) 55 gallon drum	(***).
7510-161-0811	Ink, Marking, Stencil, Black (TT-I-559), 1 gallon can	(***).
7920-205-3570	Rag, Wiping (DDD-R-30), 50 pound bale	ı , ,
8135-132-9067	Fiberboard, Corrugated (PPP-F-320) 48" x 96" sheet.	2½ sf.
8135-226-3124	Derrier Meterial Greesenroof Waterproof, Flexible (MIL-B-121) 36" x 200 yard roll.	⅓ yd.
**8135-239-5293	Sool Stranging Closed Type W/O Ears, W. 1.7812 x 0.8075 Wide 5,000 per box	o ea.
8135-282-0565	Porrior Material Water-Vaporproofed Flexible (MIL-B-131) 36" x 200" yard roll	1/4 yd.
**8135-282-0565	Regretor Material Water-Vaporproofed Flexible (MIL-B-131) 36" x 200" yard roll	⅓ yd.
**8135-283-0669	Stranning Steel Nailless (QQ-S-781) $\frac{3}{4}$ x 0.023 100 pound coil	20 ft.
8135-855-6969	Cushioning Material, Cellulosic (PPP-C-843), 3/4" x 24" x 167 foot package	34 ft.
02	Procesure Sensitive Tane (PPP-T-60) 2" x 60 vard roll	3½ yd.
8135-890-9873	Paper, Volatile, Packaging (MIL-P-3420) 36" x 100 foot roll	1 ft.
8135-985-7242	Corrosion, Preventative Compound Lubricating Oil, General Purpose (VV-L-800), 55 gallon	1 pt.
9150-281-2007		_
	drum.	(***).
9310-160-7858	Board, Stencil (UU-S-625) 100 sh	1 ,

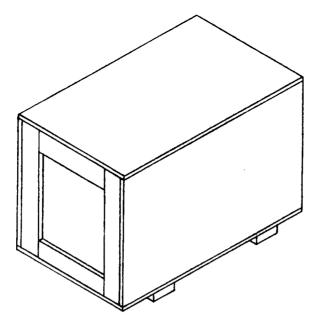
<sup>\*</sup>Material requirements for 20 pistols.

Name	No. req'd	Material	Dimensions	FSN
End	2 2 1 1 4 4 2	PlywoodPlywoodPlywood WoodWood	26¼'' x 24¾'' x ¾'' 36¼'' x 28¾'' x ¾'' 36¼'' x 27¾'' x ¾'' 36¼'' x 27¾'' x ¾'' 1'' x 4'' x 24¼'' 1'' x 4'' x 19'' 3'' x 4'' x 27¾''	5530-554-870 5530-554-870 5510-220-607 5510-220-607

<sup>\*\*</sup>Material requirements for 72 pistols.

\*\*These items will be required in addition to the packaging materials listed above and will be used as needed.

## Wiwissurvivalebooks.com



A-14. Shipping container.

### APPENDIX A-15

	FSN ITEM DESCRIPTION  1005-589-1271 Rifle, 7.62 Millimeter, M14,W/E.		
	SERVED:		
	Function: Relates to instructions to be accomplished in preparation of the equipment Mech: For initials of mechanic or responsible processing personnel to indicate to completed	unction .	nas bee
. ]	Insp: For initials of inspector certifying that function has been completed as indicate or processing personnel.	ed by the	mechan1
Step	Function	Mech	Insp
1 2 3 4	<ul> <li>a. Unit Responsibility.</li> <li>Assure that weapon is in operating condition prior to movement of processing site.</li> <li>Certify that weapon, magazines and containers are free of ammunition.</li> <li>Deliver weapon, complete with tools and equipment, to designated processing site.</li> <li>Unit Commander or representative will remain with weapons until acceptance by responsible preservation site personnel.</li> </ul>		
	b. Cleaning, Preservation, Packaging, Packing, and Marking.		
	WARNING		
	Before cleaning and packaging, BE SURE WEAPON IS CLEAR. Do not actuate trigger until weapon has been cleared. Inspect chamber to insure that it is empty and check to see that no ammunition is in position to be introduced. Avoid having live ammunition in vicinity of work area.		
$\begin{matrix} 1 \\ 2 \end{matrix}$	Disassemble weapon, as necessary, in preparation for thorough cleaning. Clean exterior surfaces of metal parts with a rag (DDD-R-30) (7920-205-3570), saturated with solvent cleaning compound (MIL-C-372) (6850-753-4806).		
3	Clean barrel bore, chamber and heavy contaminants of exterior surfaces with a snug fitting bristle brush (1005–556–4174) and (1005–690–8441), saturated with solvent cleaning compound (MIL–C–372) (6850–753–4806). Use rod furnished as "special tools."		
4	Further cleaning of metal parts shall be accomplished by complete immersion in drycleaning solvent (P-D-680) (6850-285-8012), accompanied by scrubbing and agitating or with a solvent-saturated rag (DDD-R-30) (7920-205-3570).		
5	Rinse parts with drycleaning solvent (P-D-680) (6850-285-8012).		
6	Drain and dry clean parts with dry compressed air or with dry wiping rags (DDD-R-30) (7920-205-3570). The barrel bore and chamber shall be dried with cleaning swabs (1005-288-3565). All cleaned surfaces shall be dried prior to preservative application.		
7	and an analysis of the second and the break of the break of the break of the break of the break of the break of the break of the break of the break of the break of the break of the break of the break of the break of the break of the break of the break of the break of the break of the break of the break of the break of the break of the break of the break of the break of the break of the break of the break of the break of the break of the break of the break of the break of the break of the break of the break of the break of the break of the break of the break of the break of the break of the break of the break of the break of the break of the break of the break of the break of the break of the break of the break of the break of the break of the break of the break of the break of the break of the break of the break of the break of the break of the break of the break of the break of the break of the break of the break of the break of the break of the break of the break of the break of the break of the break of the break of the break of the break of the break of the break of the break of the break of the break of the break of the break of the break of the break of the break of the break of the break of the break of the break of the break of the break of the break of the break of the break of the break of the break of the break of the break of the break of the break of the break of the break of the break of the break of the break of the break of the break of the break of the break of the break of the break of the break of the break of the break of the break of the break of the break of the break of the break of the break of the break of the break of the break of the break of the break of the break of the break of the break of the break of the break of the break of the break of the break of the break of the break of the break of the break of the break of the break of the break of the break of the break of the break of the break of the break of the break of the break of the break of the break of the break of the break		

Step	Function	Mech	Insp
8	Apply general purpose lubricating oil (VV-L-800) (9150-281-2007) to all metallic surfaces by any applicable procedure. Excess oil shall be thoroughly drained prior		
9	to packaging.  Insert a VCI treated bore tube (1005-336-0225) into bore of barrel bending pro-		
10	truding portion over the muzzle end.  Wrap weapon with a piece of volatile paper (MIL-P-3420) (8135-985-7242) 18" x 48".		
11	Wrap sling, Item 9 (Table A-15-2), in a piece of volatile paper (MIL-P-3420) (8135-282-0565), 8" x 12".	į	
12	Insert weapon and sling into a barrier bag (MIL-B-131) (8135-282-0565), 12" x 50".		
13 14	Close bag by heat sealing. Wrap each bagged weapon with cushioning material (PPP-C-843) (8135-855-6969), 18" x 48" (3 pcs required).		
15	Secure in place with pressure sensitive tape (PPP-T-60) (8135-890-9873), 2" x 6" (4 pcs required).		
16	Position four (4) bag-cushioned weapons alternately within a corrugated fiberboard box (PPP-F-320) (8135-132-9067) 45½" x 2½".		
17	Cover weapons with cushioning material (PPP-C-843) (8135-855-6969) 24" x 48".		
18	Position one piece of corrugated fiberboard (PPP-F-320) (8135-132-9067), 21" x 45", over cushioned rifles.		
19	Place cushioning material (PPP-C-843) (8135-855-6969) 24" x 48" over fiberboard sheet.		
20	Clean, dry, preserve and package basic issue items in accordance with Table A-15-2 and as specified herein.		
21	Wrap items 1, 2, and 3 (Table A-15-2) together in a piece of volatile paper (MIL-P-3420) (8135-985-7242), 6" x 10".		
22	Wrap item 4 (Table A-15-2) in a piece of volatile paper (MIL-P-3420) (8135-985-7242) 3" x 3".		
23	Place items 1 through 8 (Table A-15-2) in a barrier bag (MIL-B-131) (8135-282-0565), 10" x 12".		
24	Close bag by heat sealing.		
25	Wrap magazines, item 10 (Table A-15-2) with volatile paper (MIL-P-3420) (8135-985-7242), 9" x 9", (5 pcs required).		
$\begin{bmatrix} 26 \\ 27 \end{bmatrix}$	Place wrapped magazines in a barrier bag (MIL-B-131) (8135-282-0565), 10" x 12". Close bag by heat sealing.		
28	Insert four (4) sets of Basic Issue Items, packaged as specified above, in the container with the weapons.		
29	Cover Basic Issue Items with cushioning material (PPP-C-843) (8135-855-6969), 24" x 48".		
30	Close box and seal with pressure sensitive tape (PPP-T-60) (8135-890-9873), 2" x 200".		
31	The following marking shall be applied to each unit container with ink, marking, stencil black (TT-I-559) (7510-161-0811): 1005-589-1271		
	Rifle, 7.62 Millimeter, M14 W/E 4 Each		
	Preserved on (month-day-year) for a maximum of 180 days Gross Weight: 54.60 Cube: 3.500		
32	Assemble shipping container 46" x 44" x 30" (see figure A-15-2) utilizing 8D nails (FF-N-105) (5315-010-6507), 16D nails (FF-N-105) (5315-010-6511) and 6D		
33	nails (FF-N-105) (5315-161-8607).  Pack ten (10) Rifle containers unit packaged as above, in assembled shipping		
	container.		

Step	Function	Mech	Insp
34	Close container with 8D nails (FF-N-105) (5315-010-6507).		
35	Apply steel strapping (QQ-S-781) (8135-283-0669) "x" x 160" (3 pieces required).		
36	Secure stranging with seals, $\frac{3}{4}$ (8135–239–5293) (3 required).		
37	Apply the following marking on each shipping container using ink, marking, stencil, black (TT-I-559) (7510-161-0811) in 1" minimum size letters:		
	1005-589-1271		
	Rifle, 7.62 Millimeter, M14, W/E		
	40 Each		ĺ
	Preserved on (month-day-year) for a maximum of 180 days		
	Gross Weight: 732.00 Cube: 49.260		
38	Preparation instructions sheets shall be completed and placed in a waterproof envelope (MIL-B-131) (8135-282-0565), 10" x 12" and secured to the item/container in a conspicuous location.		
	c. Deprocessing. Prior to placing this item in service, following receipt, deprocessing action will be in reverse of checklist above.		

### Table A-15-1. Packaging Materials List

FSN	Item description	Unit of use qt
1005-288-3565	Swab, Small Arms Cleaning, 2½" x 2½", 1,000 per Package	3 ea.
1005-286-336-0225	Tube, Bore, VCI Treated .19 O.D. x 28½"	1 ea.
	Brush, Cleaning, Small Arms Bore	1 ea.
*1005-556-4174	Brush, Cleaning, Small Arms Chamber	1 ea.
*1005-690-8441	Nail, General Purpose (FF-N-105), 8D, 2%" Lg., 50 Pounds per Carton	⅓ lb.
**5315-010-6507	Nail, General Purpose (FF-N-105), 16D, 3¼" Lg., 50 Pounds per Carton	⅓ lb.
**5315-010-6511	Nail, General Purpose (FF-N-105), 6D, 1%" Lg., 50 Pounds per Carton	⅓ lb.
**5315-161-8607	Lumber, Soft Wood (MM-L-751), 1" x 4"	8 bf.
**5510-220-6078	Lumber, Soft Wood (MM-L-751), 4" x 4"	13¼ bf.
**5510-220-6226	Plywood, Soft Wood (NN-P-530), ¾" x 48" x 96" Sheet	81¾ sf.
**5530-554-8709	Solvent, Drycleaning (P-D-680), 55 Gallon Drum	1 pt.
6850-285-8012	Cleaning Compound Solvent (MIL-C-372) 55 Gallon Drum	1 pt.
6850-753-4806	Ink, Marking, Stencil, Black (TT-I-559) 1 Gallon Can	(****).
7510–161–0811	Rag, Wiping (DDD-R-30), 50 Pound Bale	(****).
7920–205–3570	Fiberboard, Corrugated (PPP-F-320), 48" x 96" Sheet	32½ sf.
**8135-132-9067	Seal, Strapping, Closed Type W/O Ears, ¾'', 1.7812 x 0.8075 Wide, 5000 per Box	3 ea.
**8135-239-5293	Barrier Material, Water-Vaporproofed, Flexible (MIL-B-131), 36" x 200 Yard Roll	1¾ yd.
8135-282-0565	Barrier Material, Water-Vaporproofed, Flexible (MIL-B-131), 36" x 200 Yard Roll.	1/3 yd.
***8135-282-0565	Strapping, Steel, Nailless (QQ-S-781) 3/" x 0.023", 100 Pound Coil	38¼ ft.
***8135-283-0669	Cushioning Material, Cellulosic (PPP-C-843), 34" x 24" x 167 Foot Package	12 ft.
8135-855-6969	Cushioning Material, Cellulosic (PPP-C-843), 34" x 24" x 167 Foot Package Cushioning Material, Cellulosic (PPP-C-843), 34" x 24" x 167 Foot Package	4 ft.
**8135-855-6969	Pressure Sensitive Tape (PPP-T-60), 2" x 60 Yard Roll	l .
8135-890-9873	Pressure Sensitive Tape (PPP-T-60), 2' x 60 Yard Roll	5½ yd.
**8135-890-9873	Pressure Sensitive Tape (PPP-1-00), 2 x 00 Tata Con-	3½ ft.
8135-985-7242	Paper, Volatile, Packaging (MIL-P-3420) 36" x 100 Foot Roll	2 oz.
9150-281-2007	Corrosion Preventative Compound, Lubricating Oil, General Purpose (VV-L-800), 55 Gallon Drum.	
9310-160-7858	Board, Stencil, UU-S-625 100 sh	(****).

<sup>\*</sup>Material requirements for 50 rifles.

<sup>\*\*</sup>Material requirements for 40 rifles.

\*\*Material requirements for 40 rifles.

\*\*\*These items will be required in addition to the packaging materials listed above and will be used as needed.

### ₩₩₩%SURVIVALEBOOKS.COM

Table A-15-2. Preservation for Basic Issue Items

Step	Item description	Qty	Clean- ing	Drying	Pre- serva- tive	Con- tainer & Class	Con- tainer Size	Re- marks	Mech	Insp
1	Rod Section, Cleaning, Small Arms	4	C-3	D-1						
2	Swab, Holder, Section, Small Arms	1	C-3	D-1		ĺ				
3	Combination Tool.	1	C-3	D-1						
4	Conversion Kit, Spring and Selector	1	C-3	D-1						
5	Brush, Cleaning, Small Arms, Bore	1	C-1							
6	Case, Small Arms Cleaning Rod.	1	C-1							
7	Brush, Cleaning, Small Arms, Chamber	1	C-1							
8	Case Lubricant	1	C-1						İ	
9	Sling, Small Arms: M1, Webbing	1	C-1							
10	Magazine, Cartridge (20 Cartridges)	1	C-1							

#### EXPLANATION OF CODES

- C-1 Any applicable method not injurious to the item. Normally accomplished by wiping with a rag (DDD-R-30) (7920-205-3570).
- C-3 Wipe or scrub item with a rag (DDD-R-30) (7920-205-3570) saturated with drycleaning solvent (P-D-680) (6850-285-8012), or dip in solvent and brush clean.
- D-1 Wipe with clean rag (DDD-R-30) (7920-205-3570) to insure removal of solvent.
- P-9 Apply a light coat of corrosion preventative compound, lubricating oil, general purpose (VV-L-800) (9150-281-2007) by dipping or brushing.
- P-18 Wrap item with paper volatile corrosion inhibitor (MIL-P-3420) (8135-985-7242). Place dull side of material to the inside and foil side to outside.
- P-19 Apply a light coat of corrosion preventive compound (MIL-C-16173) (8030-526-1604), by dipping or brushing. Allow to dry before handling.

#### NOTE

#### CONTAINERS:

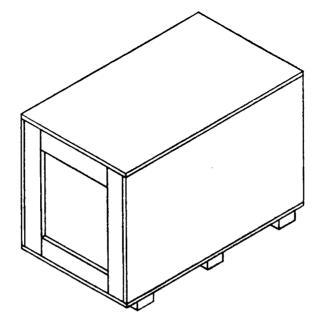
E-Bag—Fabricated from (MIL–B–131) (8135–282–0565).

Box-Fabricated from (PPP-F-320) (8135-132-9067).

Bag closure—Heat Seal.

Box closure—RSC Cartons: Seal the center seams of top and bottom with tape (PPP-T-60) (8135-890-9873). OPF Cartons: Seal the top center seam with tape (PPP-T-60) (8135-890-9873).

Name	Qty. req'd	Material	Dimensions	FSN
Ends	2 2 1 1 3 4 4	Plywood Plywood Plywood Wood	49" x 30" x ¾"	5530-554-8709 5530-554-8709 5530-554-8709 5530-554-8709 5510-220-6226 5510-220-6078 5510-220-6078



 $Figure\ A-15.\ Shipping\ container.$ 

## APPENDIX A-16

	FSN ITEM DESCRIPTION		
r	☐ 1005-602-0898 Pistol, Cal22 High Standard.		
	1005-736-7841 Pistol, Cal22 Ruger, Mark I.		
	☐ 1005-831-1267 Pistol, Cal22 Smith and Wesson M46.		
PRE	SERVED:		
	(Month) (Day) (Year)		
	SERVED FOR A MAXIMUM OF 180 DAYS		
1	Function: Relates to instructions to be accomplished in preparation of the equipment Mech:  For initials of mechanic or responsible processing personnel to indicate a completed.  Insp:  For initials of inspector certifying that function has been completed as indicate or processing personnel.	function	has been
Step	Function	Mech	Insp
	a. Unit Responsibility.		
1	Assure that weapon is in good operating condition.		
$\begin{bmatrix} 2 \\ 3 \end{bmatrix}$	Certify that weapon, magazine, and containers are free of ammunition and explosives.  As directed, weapon, complete with tools and equipment, will be delivered to desig-		
	nated processing site.		
4	Unit Commander, or representative, will remain with equipment until acceptance by		
	responsible preservation site personnel.		
	b. Cleaning, Preservation, Packaging, Packing and Marking.		
ļ	WARNING		
	Before cleaning and packaging, BE SURE WEAPON IS CLEAR.  Do not actuate trigger until weapon has been cleared. Inspect chamber		
	to insure that it is empty and check to see that no ammunition is in		
	position to be introduced. Avoid having live ammunition in vicinity of	ĺ	
	work area.		
1	Disassemble weapon as necessary to accomplish thorough cleaning.		
2	Clean barrel bore, chamber and any parts having heavy contaminates with a metallic brush (1005-903-1296) saturated with solvent, cleaning (MIL-C-372) (6850-753-4806). Use rod furnished as "special tools."		
3	Remove cleaner from bore, using swabs, size $2\frac{1}{2}$ x $2\frac{1}{2}$ (1005–288–3565).	ĺ	
4	Further cleaning of all surfaces shall be accomplished by complete immersion, or by		
	wiping with rags (DDD-R-30) (7920-205-3570) saturated with solvent (P-D-680) (6850-285-8012) accomplished by scrubbing and agitation.		
5	Position parts to allow complete drainage.		
6	Rinse parts in clean solvent (P-D-680) (6850-285-8012), to remove residues.		
7	Drain and dry with compressed air, or wipe with rags (DDD-R-30) (7920-205-3570).		
8	Cleaning of canvas, webbing, synthetic materials and wood shall be by any process,		
	or combination of processes which will accomplish thorough cleaning without		
	damage to the item(s). Clean by brushing, wiping, etc.		
9 10	Reassemble weapon.  Metallic surfaces, of weapons, shall be coated with corrosion preventative compound		
10	(VV-L-800) (9150-281-2007) applied by dipping.		

step	Function	Mech	Insp
11	Drain excess oil from weapon, changing draining position as necessary, to accomplish thorough drainage.		
12	Wrap pistol with a 16" x 18" piece of paper, packaging (MIL-P-3420) (8135-985-7242).		
13 14	Place each wrapped pistol in a 7" x 15" bag (MIL-B-131) (8135-282-0565). Close bag by heat sealing.		
15	Place sealed bag in a fiberboard box (PPP-F-320) (8135-132-9067). Size 11½" x 5½" x 2½".		
16	Fill void space, of box, with cushioning material (PPP-C-843) (8135-855-6969). Size 12" x 12".		
17	Close box and seal the top center seam with tape (PPP-T-60) (8135-890-9873), size 2" x 14".		
18	The following marking shall be applied to each unit container with ink, marking, stencil, black (TT-I-559) (7510-161-0811):	į	
	Federal stock number		
	Item description 1 Each		
	Preserved on (month-day-year) for a maximum of 180 days		
	Gross weight: 3.65 Cube: .107		
19	Assemble cleated plywood shipping container, size 36" x 29%" x 21%", in accordance with Figure A-16, using 8D nails (FF-N-105) (5315-010-6507), 10D nails (FF-N-105) (5315-010-6509) and 6D nails (FF-N-105) (5315-161-8607).		
20	Place 120 unit packaged pistols in a shipping container. (Figure A-16).		
21	Close shipping container with 8D nails (FF-N-105) (5315-10-657).		
22	Secure shipping container with three (3) steel straps (QQ-S-781) (8135-283-0669), size ¾" x 125" long.		
23	Secure steel strapping with 3 seals, (8135–239–5293).		
24	The following marking shall be applied to each shipping container, with minimum size 1" letters, using ink, marking, stencil, black (TT-I-559) (7510-161-0811).		
	Federal stock number		
	Item description		
	120 Each		
	Preserved on (month-day-year) for a maximum of 180 days		
ر م	Gross weight: 545.00 Cube: 18.07		
25	Preparation instructions sheets shall be completed and placed in a waterproof envelope (MIL-B-131) (8135-282-0565), size 10" x 12" and secured to the item/container in a conspicuous location.		
	c. Deprocessing.		
	Prior to placing the item in service following receipt, deprocessing action, in reverse of checklist must be completed.		

Table A-16. Packaging Materials List

FSN	Item description		
1005-288-3565	Swab, Small Arms Cleaning, 2½" x 2½", 1000 per package	1 ea.	
*1005-903-1296	Brush, Cleaning, Small Arms	1 ea.	
5315-010-6507	Nail, General Purpose (FF-N-105), 8D 2%" long, 50 pounds per carton	⅔ lb.	
5315-010-6509	Nail, General Purpose (FF-N-105), 10D, 2%" long, 50 pounds per carton	1/10 lb.	
5315-161-8607	Nail, General Purpose (FF-N-105), 6D, 1%" long, 50 pounds per carton	,	
\$5510-220-6078	Lumber, Soft Wood (MM-L-751), 1" x 4"	5 bf.	
*5510-220-6214	Lumber, Soft Wood (MM-L-751), 3" x 4"		
*5530-554-8709	Plywood, Soft Wood (NN-P-530) 3/1" x 48" x 96" sheet	38 sf.	
6850-285-8012	Solvent, Dry Cleaning (P-D-680), 55 gallon drum		
6850-753-4806	Cleaning Compound Solvent (MIL-C-372), 55 gallon drum		
7510-161-0811	Ink, Marking, Stencil, Black (TT-I-559), 1 gallon can	(**)	
7920-205-3570	Rag, Wiping (DDD-R-30), 50 pound bale		
8135-132-9067	Fiberboard, Corrugated (PPP-F-320), 48" x 96" sheet		
*8135-239-5293	Seal, Strapping, Closed Type W/O Ears, ¾", 1.7812 x 0.8075 Wide, 5000 per Box	3 ea.	
8135-282-0565	Barrier Material, Water-Vaporproofed, Flexible (MIL-B-131), 36' x 200 Yard Roll.		
*8135-282-0565	Barrier Material, Water-Vaporproofed, Flexible (MIL-B-131), 36" x 200 Yard Roll	1/3 yd.	
*8135-283-0669	Strapping, Steel, Nailless (QQ-S-781) 1/4" x 0.023", 100 Pound Coil	30 ft.	
8135-855-6969	Cushioning Material, Cellulosic (PPP-C-843), ¾" x 24" x 167 Foot Package	½ ft.	
8135-890-9873	Pressure Sensitive Tape (PPP-T-60), 2" x 60 Yard Roll		
8135-985-7242	Paper, Volatile, Packaging (MIL-P-3420), 36" x 100 Foot Roll.		
9150-281-2007	Corrosion, Preventative Compound, Lubricating Oil, General Purpose, (VV-L-800), 55 Gallon Drum.	1 pt.	
9310-160-7858	Board, Stencil, UU-S-625 100 sh	(**)	

Name	No. req'd	Material	Dimensions	FSN
End		Plywood	29¾′′ x 21½′′ x ¾′′	5530-554-8709
Side	_ 2	Plywood	39'' x 21½'' x ¾''	5530-554-8709
Top	. 1	Plywood	39'' x 31¼'' x ¾''	5530-554-8709
Bottom	_ 1	Plywood	39" x 31¼" x ¾"	5530-554-8709
Vertical Cleat	_ 4	Wood	1'' x 4'' x 21¼''	5510-220-6078
Horizontal Cleat	_ 4	Wood	1'' x 4'' x 22½''	5510-220-6078
Skid	_ 2	Wood	3'' x 4'' x 31¼''	5510-220-6214

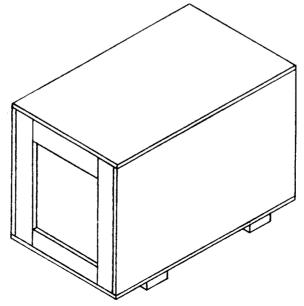


Figure A-16. Shipping Container.

<sup>\*</sup>Material requirements for 120 pistols.

\*\*These items will be required in addition to the packaging materials listed above and will be used as needed.

TM 750-136

## WWW.SURVIVALEBOOKS.COM

## APPENDIX A-17

[	FSN ITEM DESCRIPTION  1005-602-2105 Machine Gun Caliber .50 Browning M2 HB TT (M45).  1005-693-4854 Machine Gun Caliber .50 Browning M2 HB TT.		
	SERVED:		
I	Function: Relates to instructions to be accomplished in preparation of the equipment Mech:  For initials of mechanic or responsible processing personnel to indicate completed.  Insp:  For initials of inspector certifying that function has been completed as indicate or processing personnel.	function	has beer
Step	Function	Mech	Insp
1 2 3 4	<ul> <li>a. Unit Responsibility.</li> <li>Assure that weapon and equipment are in good operating condition.</li> <li>Certify that weapon is free of ammunition in gun barrels, magazines and containers.</li> <li>Deliver complete weapon to designated processing area.</li> <li>Unit commander or representative will remain with equipment until acceptance by responsible preservation site personnel.</li> </ul>		
	b. Cleaning, Preservation, Packaging, Packing and marking.		
	WARNING		
	Before cleaning and packaging, BE SURE WEAPON IS CLEAR. Do not actuate trigger until weapon has been cleared. Inspect chamber to insure that it is empty and check to see that no ammunition is in position to be introduced. Avoid having live ammunition in vicinity of work area.		
1	Disassemble weapon as necessary to accomplish desired cleaning.		
2	Clean all metallic surfaces by wiping with rag (DDD-R-30) (7920-205-3570) saturated with (MIL-C-372) (6850-753-4806).		
3	Cleaning barrel bore and chamber with swabs (1005–288–3565) using (MIL-C-372) (6850–753–4806).		
4	Clean surfaces of machine gun parts having burned powder residue with a metallic brush (1005-550-4037) saturated with rifle bore cleaner (MIL-C-372) (6850-753-4806). Use rod furnished as "special tools".		
5	After cleaning with (MIL-C-372) (6850-753-4806) rinse with a dry cleaning solvent (P-D-680) (6850-285-8012).		
6	Drain and dry with compressed air or wiping rag (DDD-R-30) (7920-205-3570) changing drying position as necessary to accomplish thorough drainage.		
7 8	Dry barrel bore and chamber with swabs (1005–288–3565). All cleaned surfaces shall be thoroughly dried prior to preservations.		
9	Preserve all metallic surfaces with preservative oil (VV-L-800) (9150-281-2007).		
10	Completely drain off excess oil prior to reassembly and packaging.		
11	Disengaged gun barrel shall be packaged separate from machine gun.		

# Williams SURVIVALEBOOKS.COM

Step	Function	Mech	Insp
12	Insert a bore tube, volatile corrosion inhibitor (1005-336-0216) into bore extending		
13	tube one inch beyond barrel.  Wrap gun barrel in paper volatile packaging (MIL-P-3420) (8135-985-7242), 8" x 48".		
14	Secure wrap with tape (PPP-T-60) (8135-890-9873) 2" x 6" (5 pieces).		
15	The wrapped gun barrel shall be further cushioned with cellulosic material (PPP-C-843) (8135-855-6969) 9" x 48" and taped with (PPP-T-60) (8135-890-9873) 2" x 10" (5 pieces).		
16	Locate cushioned and wrapped gun barrel in (MIL-B-131) bag 10" x 50" (8135-282-0565).		
17	Heat seal bag.		
18	Wrap machine gun in paper volatile packaging (MIL-P-3420) (8135-985-7242), 36" x 36".		
19 20	Secure wrap with (PPP-T-60) (8135-890-9873) 2" x 5" (4 pieces).  Cushion machine gun with cellulosic material (PPP-C-843) (8135-855-6969) 36" x 36".		
21	Locate wrapped and cushioned machine gun in bag (MIL-B-131) (8135-282-0565) bag 16" x 50".		
22	Heat seal bag.		
23	Locate bagged gun and bagged gun barrel into a fiberboard box, $46\%'' \times 9\%'' \times 10\%''$ ID (PPP-F-320) (8135-132-9067).		
24	Cushioning material (4 pieces) 46%" x 9½" and (4 pieces) 9½" x 10½" (8135–132–9568) (MIL-C-7769) shall be used to sandwich and separate gun and barrel in container.		
25	Close container with (PPP-T-60) tape (8135-890-9873) 2" x 50" (2 pieces).		
26	Apply two girthwise straps of filament tape 1" x 42" (2 pieces) (PPP-T-97) (8135-582-4772).		
27	Apply the following information on each fiberboard container with stencil ink (TT-I-559) (7510-161-0811):		
	Federal stock number		
	Item description 1 Each		
	Preserved on (month-day-year) for a maximum of 180 days		
	Gross weight: 79 Cube: 3		
28	Assemble exterior shipping container (see Figure A-17) with 8D nails (FF-N-105) (5315-010-6507) and apply skids with 10D nails (FF-N-105) (5315-010-6509).		
29	Pack nine (9) packaged machine guns into a cleated plywood box, inside dimensions 47¾" x 30¼" x 32¼" (see Figure A-17).		
30	Close container with 8D nails (FF-N-105) (5315-010-6507) and apply two steel strapping bands (QQ-S-781) (8135-283-0669) locking strapping with seals (8135-239-5293).		
31	Apply the following marking to 1" letters on cleated plywood box with stencil ink (TT-I-559) (7510-161-0811):		
	Federal stock number 9 each Item description		
	Preserved on (month-day-year) for a maximum of 180 days Gross weight: 868 Cube: 31		
32	Preparation instructions sheets shall be completed and placed in a waterproof en-		
	velope (MIL-B-131) (8135-282-0565), 10" x 12" and secured to the item/container in a conspicuous location.		

Step	Function	Mech	Insp
	<ul> <li>c. Deprocessing.</li> <li>Prior to placing this item in service, following receipt, deprocessing action will be in reverse of check list above.</li> </ul>		

### Table A-17. Packaging Materials List

FSN	Item description	Unit of use qt
1005-288-3565	Swab, Small Arms Cleaning, 2½" x 2½", 1,000 Per Package	10 ea.
1005-336-0216	Tube, Bore, VCI Treated, .45 O.D. x 45½" Long.	
1005-550-4037	Brush, Cleaning, Cal50, M4	
5315-010-6507	Nail, General Purpose (FF-N-105), 8D, 2%" Long, 50 Pounds Per Carton	1 lb.
5315-010-6509	Nail, General Purpose (FF-N-105) 10D, ½ lb. 2%" Long, 50 Pounds Per Carton	½ lb.
5510-220-6078	Lumber, Soft Wood (MM-L-751), 1" x 4"	
5510-220-6194	Lumber, Soft Wood (MM-L-751), 2" x 4"	6 bf.
*5530-554-8 <b>7</b> 09	Plywood, Soft Wood (NN-P-530) 3/4" x 48" x 96" Sheet	58 sf.
6850-285-8012	Solvent, Dry Cleaning (P-D-680), 55 Gallon Drum	1 pt.
6850-753-4806	Cleaning Compound Solvent (MIL-C-372), 55 Gallon Drum	1 pt.
7510-161-0811	Ink, Marking, Stencil, Black (TT-I-559), 1 Gallon Can	(**).
7920-205-3570	Rag, Wiping (DDD-R-30), 50 Pound Bale	
8135-132-9067	Fiberboard, Corrugated (PPP-F-320), 48" x 96" Sheet	16¼ sf.
8135-132-9568	Cushioning, Bound Fiber (MIL-C-7769) 24" x 97" Sheet.	7½ ft.
k8135-239-5293	Seal, Strapping, Closed Type W/O Ears, ¾'', 1.7812 x 0.8075 Wide, 5,000 Per Box	3 ea
8135-282-0565	Barrier Material, Water-Vaporproofed, Flexible (MIL-B-131), 36" x 200 Yard Roll	2¼ yd.
*8135-282-0565	Barrier Material, Water-Vaporproofed, Flexible (MIL-B-131) 36" x 200 Yard Roll	⅓ yd.
*8135-283-0669	Strapping, Steel, Nailless (QQ-S-781), 3/" x 0.023", 100 Pound Coil	24 ft.
8135-582-4772	Filament-Reinforced Pressure Sensitive Tape (PPP-T-97), 1" x 60 Yard Roll	21/3 yd.
8135-855-6969	Cushioning Material, Cellulosic (PPP-C-843), ¾'' x 24'' x 167 Foot Package	6 ft.
8135-890-9873	Pressure Sensitive Tape (PPP-T-60), 2'' x 60 Yard Roll	7¼ yds.
8135-985-7242	Paper, Volatile, Packaging (MIL-P-3420) 36" x 100 Foot Roll	4 ft.
9150-281-2007	Corrosion, Preventative Compound, Lubricating Oil, General Purpose (VV-L-800), 55 Gallon Drum.	1 pt.
9310-160-7858	Board, Stencil, UU-S-625 100 sh	(**).

Name	Qty req'd	Material	Dimensions	FSN
EndsSides	2 2 1 1 4 4 2	Plywood Plywood Plywood Wood Wood	50¾" x 32¾" x ¾"	5530-554-8709 5530-554-8709 5530-554-8709 5530-554-8709 5510-220-6078 5510-220-6078 5510-220-6194

<sup>\*</sup>Material requirements for 9 each Machine Guns.

\*\*These items will be required in addition to the packaging materials listed above and will be used as needed.

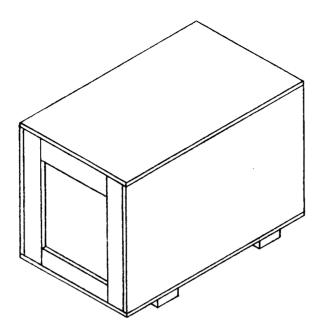


Figure A-17. Shipping Container.

## APPENDIX A-18

[	FSN TEM DESCRIPTION  1005-605-7710 Machine Gun, 7.62MM: M60, W/E.		
PRE	SERVED: (Month) (Day) (Year)		
NOT	SERVED FOR A MAXIMUM OF 180 DAYS	. 1:	,
	Function: Relates to instructions to be accomplished in preparation of the equipment Mech: For initials of mechanic or responsible processing personnel to indicate from completed.	unction	has bee
]	Insp: For initials of inspector certifying that function has been completed as indicate or processing personnel.	ed by the	mechan
Step	Function	Mech	Insp
	a. Unit Responsibility.		
$egin{array}{c} 1 \ 2 \end{array}$	Assure that weapon is in operating condition prior to movement to processing site.  Certify that weapon and containers are free of ammunition.		
3	Deliver weapon to designated processing site.		
4	Unit Commanders or representative will remain with weapon until acceptance by responsible preservation site personnel.		
	b. Cleaning, Preservation, Packaging, Packing, and Marking.		
	WARNING		
	Before cleaning and packaging, Be Sure Weapon Is Clear. Do not actuate trigger until weapon has been cleared. Inspect chamber to insure that it is empty and check to see that no ammunition is in position to be introduced. Avoid having live ammunition in vicinity of work area.		
1	Disassemble weapon as necessary in preparation for cleaning.		
2	Clean exterior surfaces of metal parts with a rag (DDD-R-30) (7920-205-3570), saturated with solvent cleaning compound (MIL-C-372) (6850-753-4806).		
3	Clean barrel bore, chamber and heavy contaminants of exterior metal surfaces with snug fitting bristle brushes (1005-556-4174) and (1005-690-3115), saturated with solvent cleaning compound (MIL-C-372) (6850-753-4806). Use rod furnished as "special tools".		
4	Further cleaning of metal parts shall be accomplished by complete immersion in dry cleaning solvent (P-D-680) (6850-285-8012), accompanied by scrubbing and agitation or with a solvent saturated wiping rag (DDD-R-30) (7920-205-3570).		
5	Rinse parts with clean dry-cleaning solvent (P-D-680) (6850-285-8012).		
6	Drain and dry cleaned parts with dry compressed air or with wiping rags (DDD-R-30) (7920-205-3570). The barrel bore and chamber shall be dried with cleaning swabs (1005-288-3565). All cleaned surfaces shall be dried prior to preservation application.		
7	Apply general purpose lubricating oil (VV-L-800) (9150-281-2007), to all metallic surfaces by any applicable procedure. Excess oil shall be drained prior to packaging.		
8	Reassemble weapon with the exception of the barrel assembly.		
9	Wrap weapon with a piece of volatile paper (MIL-P-3420) (8135-985-7242), 24" x 36".		

# WMV50V36SURVIVALEBOOKS.COM

Step	Function	Mech	Insp
10	Overwrap weapon with cushioning material (PPP-C-843) (8135-855-6969), 24" x 36".		
11	Secure overwrap with pressure sensitive tape (PPP-T-60) (8135-890-9873), 2" x 6" (4 pieces required).		
12	Place overwrapped weapon into a barrier bag (MIL-B-131) (8135-282-0565), 16" x 40".		
13	Close bag by heat sealing.		
14	Insert a VCI treated bore tube (1005-336-0225) (2 rqd), into the bore of each barrel assembly bending protruding portion over the muzzle end.		
15	Wrap each barrel assembly with a piece of volatile paper (MIL-P-3420) (8135-985-7242) 20" x 36" (2 required).		
16	Overwrap each barrel assembly with cushioning material (PPP-C-843) (8135-855-6969) 20" x 36" (2 required).		
17	Secure each overwrap with pressure sensitive tape (PPP-T-60) (8135-890-9873)  2" x 6" (6 pieces required).		
18	Place each overwrapped barrel assembly into a barrier bag (MIL-B-131) (8135-282-0565), 14" x 35" (2 required).		
19	Close bags by heat sealing.		
20	Place bagged barrel assemblies and weapon in a corrugated fiberboard box (PPP-F-320) (8135-132-9067), 33" x 12", x 9".		
21	Clean, dry preserve and package basic issue items in accordance with Table A-18-2 and as specified herein.		
$\begin{bmatrix} 22 \\ 23 \end{bmatrix}$	Place item 1 through 3 (table A-18-2) in a barrier bag (MIL-B-131) (8135-282-0565) 4" x 6".		
$\frac{23}{24}$	Seal bag by heat sealing.		
2 <del>4</del> 25	Wrap item 4 (table A-18-2) in volatile paper (MIL-P-3420) (8135-985-7242), 3" x 6".		
26   26	Wrap item 5 (table A-18-2) in volatile paper (MIL-P-3420) (8135-985-7242), 6" x 12".		
27	Wrap items 6 through 8 (table A-18-2) in volatile paper (MIL-P-3420) (8135-985-7242), 6" x 9".  Fold item (table A-18-2) and proper in a lattice (AGE Postero) (started)		
28	Fold item (table A-18-2) and wrap in volatile paper (MIL-P-3420) (8135-985-7242), 8" x 12".		
29	Place items 4 through 9 (table A-18-2) in a barrier bag (MIL-B-131) (8135-282-0565), 9" x 9".  Seal bag by heat sealing.		
30	Place item 10 (table A-18-2) in a barrier bag (MIL-B-131) (8135-282-0565), 9" x 9".		
31	Seal bag by heat sealing.	1	
32	Place items 1 through 14 (table A-18-2) in the box with the barrel assemblies and weapon.		
33	Close box and seal with pressure sensitive tape (PPP-T-60) (8135-890-9873) 2" x 26" (2 required).		
34	The following markings shall be applied to each unit container with ink, marking, stencil black (TT-I-559) (7510-161-0811): 1005-605-7710		
	Machine Gun, 7.62MM: M60 W/E 1 Each		
	Preserved on (month-day-year) for a maximum of 180 days		
.	Gross Weight: 44.00 Cube: 2.393		
35	Assembly shipping container, 47½" x 39½" x 34" for Bill of Material (table A-18-2) utilizing, 6D (FF-N-105) (5315-161-8607), 8D (FF-N-105) (5315-010-6507) and 16D (FF-N-105) (5315-010-6511) nails.		

Step	Function	Mech	Insp
36	Pack 15 machine guns boxes as unit packaged above in assembled shipping container, 47%" x 39%" x 34".		
37	Secure lid with 8D nails (FF-N-105) (5315-010-6507).		
38	Apply steel strapping (QQ-S-781) (8135-283-0669), "" x 163" (3 required).		
39	Secure strapping with seals, $\%$ (8135–239–5293) (3 required).		
40	The following marking shall be applied to each shipping container with minimum size 1" letters, using ink, marking, stencil, black (TT-I-559) (7510-161-0811) 1005-605-7710  Machine Gun, 7.62MM, M60 W/E		
	15 Each Preserved on (month-day-year) for a maximum of 180 days Gross Weight: 725.00 CUBE: 46.271		
41	Preparation instructions sheets shall be completed and placed in a waterproof envelope (MIL-B-131) (8135-282-0565) 10" x 12" and secured to the item/container in a conspicious location.		
	c. Deprocessing.  Prior to placing this item in service, following receipt, deprocessing action will be in reverse of check list above.		

Table A-18-1. Packaging Moterials List

FSN	Item description	Unit of use qty
1005–288-3565	Swab, Small Arms, Cleaning, 21/2" x 21/2", 1,000 Per Package	3 ea.
1005-288-3305	Tube, Bore, VCI Treated, .19 O.D. x 28½"	2 ea.
2000 000	Brush, Cleaning, Small Arms, Bore	1 ea.
*1005-556-4174	Brush, Cleaning, Small Arms, Chamber	1 ea.
*1005-690-3115	Nail, General Purpose (FF-N-105), 8D, 2%" Long, 50 Pounds Per Carton	1 lb.
**5315-010-6507	Nail, General Purpose (FF-N-105), 3D, 278 Hong, 50 Founds Fer Carton	½ lb.
**5315-010-6511	Nail, General Purpose (FF-N-105), 10D, 374 Long, 50 Pounds Per Carton.	½ lb.
**5315-161-8607	Nail, General Purpose (FF-N-103), 01, 1% Long, 30 Tounds 1et Caron.	7½ bf.
**5510-220-6078	Lumber, Soft Wood (MM-L-751), 1" x 4"	13¼ bf.
**5510-220-6226	Lumber, Soft Wood, 4 x 4 (MM-L-751)	, -
**5530-554-8709	Plywood, Soft Wood (NN-P-530), 3/11 x 4811 x 9611 Sheet	1 pt.
6850-285-8012	Solvent, Dry Cleaning (P-D-680), 55 Gallon Drum	1 pt.
6850-753-4806	Cleaning Compound Solvent (MIL-C-372), 55 Gallon Drum	(***).
7510-161-0811	Ink, Marking, Stencil, Black (TT-I-559), 1 Gallon Can	(***).
7920-205-3570	Rag, Wiping (DDD-R-30), 50 Pound Bale.	14 sf.
8135-132-9067	Fiberboard, Corrugated (PPP-F-320), 48" x 96" Sheet	3 ea.
**8135-239-5293	Seal, Strapping, Closed Type W/O Ears, 3/4", 1.7812 x 0.8075 Wide, 5,000 Per Box.	
8135-282-0565	Barrier Material, Water-Vaporproofed, Flexible (MIL-B-131), 36" x 200 Yard Roll	3½ yd.
**8135-282-0565	Barrier Material, Water-Vaporproofed, Flexible (MIL-B-131), 36" x 200 Yard Roll.	⅓ yd.
**8135-283-0669	Strapping, Steel, Nailless (QQ-S-781), 3/4" x 0.023", 100 Pound Coil	40¾ ft.
8135-855-6969	Cushioning Material, Cellulosic (PPP-C-843), 3" x 24" x 167 Foot Package	8 ft.
8135-890-9873	Pressure Sensitive Tane (PPP-T-60), 2'' x 60 Yard Roll	3½ yd.
8135-985-7242	Paper Volatile Packaging (MIL-P-3420), 36'' x 100 Foot Roll	6 ft.
9150-281-2007	Corrosion, Preventative Compound, Lubricating Oil, General Purpose (VV-L-800), 55 Gallon	⅓ oz.
	Drum.	
9310-160-7858	Board, Stencil (UU-S-625), 100 Sheets	(***).

<sup>\*</sup>Material requirements for 20 machine guns.

<sup>\*\*</sup>Material requirements for 15 machine guns.

\*\*These items will be required in addition to the packaging materials listed above and will be used as needed.

## WINV5W36SURVIVALEBOOKS.COM

## Table A-18-2. Preservation for Basic Issue Items

Item No.	Item description	Qty reqd	Cleaning	Drying	Preser- vation	Con- tainer	Con- tainer size	Con- tainer class	Mech	Insp
1 2 3 4 5 6 7 8 9 10	Brush, Cleaning, Small Arms: Bore	1 1 1 1 5 1	C-1 C-1 C-1 C-3 C-3 C-3 C-3 C-3 C-1 C-1	D-1 D-1 D-1 D-1 D-1			3.20	LIBOS		
12	Lubricating Oil, Semi-fluid (MIL-L-46000A (LSA) 4 oz Flat Oval Bottle.	1	C-1							
13 14	Mitten, Cloth M1942 Asbestos	1	C-1 C-1							

#### EXPLANATION OF CODES

- C-1 Any applicable method not injurious to the item. Normally accomplished by wiping with a dry rag (DDD-R-30) (7920-205-3570).
- C-3 Wipe or scrub item with a rag (DDD-R-30) (7920-205-3570) saturated with dry-cleaning solvent (P-D-680) (6850-285-8012), or dip in solvent and brush clean.
- D-1 Wipe with clean rag (DDD-R-30) (7920-205-3570) to insure removal of solvent.
- P-9 Apply a light coat of corrosion preventative compound, lubricating oil, general purpose (VV-L-800) (9150-281-2007) by dipping or brushing.
- P-18 Wrap item with paper volatile corrosion inhibitor (MIL-P-3420) (8135-985-7242). Place dull side of material to the inside and foil side to outside.
- P-19 Apply a light coat of corrosion preventive compound (MIL-C-16173) (8030-526-1604) by dipping or brushing. Allow to dry before handling.

#### Containers:

E-Bag—Fabricated from (MIL-B-131) (8135-282-0565).

Box-Fabricated from (PPP-F-320) (8135-132-9067).

Bag closure—Heat seal.

Box closure—RSC Cartons: Seal the center seams of top and bottom with tape (PPP-T-60) (8135-890-9873). OPF Cartons: Seal the top center seam with tape (PPP-T-60) (8135-890-9873).

Name	No. req'd	Material	Dimensions	FSN
Ends	2 2 1 1 3 4 4	Wood	50½" x 41" x ¾"	5530-554-8709 5530-554-8709 5510-220-6220 5510-220-6078

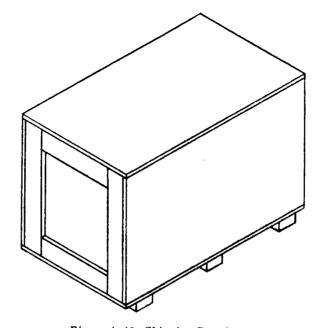


Figure A-18. Shipping Container.

## APPENDIX A-19

	FSN ITEM DESCRIPTION		
	□ 1005-670-7670 Carbine, Caliber .30, M1, W/E.		
	□ 1005-670-7675 Carbine, Caliber .30, M2, W/E.		
DDE			
	SERVED: (Month) (Day) (Year)		
NOT			
	Function: Relates to instructions to be accomplished in preparation of the equipment Mech: For initials of mechanic or responsible processing personnel to indicate completed.	function	has been
	Insp: For initials of inspector certifying that function has been completed as indicat or processing personnel.	ed by the	mechanic
Step	Function	Mech	Insp
	a. Unit Responsibility.		
1	Assure that the weapon and equipment are in operating condition prior to movement to processing site.		
2	Certify that weapon, magazines and containers are free of ammunition.		
3	Deliver weapon, completed with tools and equipment to designated processing site.		
4	Unit Commander or representative will remain with weapons until acceptance by responsible preservation site personnel.		
	b. Cleaning, Preservation, Packaging, Packing and Marking.		
	WARNING		
	Before cleaning and packaging, BE SURE WEAPON IS CLEAR. Do not actuate trigger until weapon has been cleared. Inspect chamber to insure that it is empty and check to see that no ammunition is in position to be introduced. Avoid having live ammunition in vicinity of work area.		
1	Disassemble weapon as necessary in preparation for cleaning.		
2	Clean exterior surfaces of metal parts with a cleaning rag (DDD-R-30) (7920-205-3570), saturated with solvent cleaning compound (MIL-C-372) (6850-753-4806).		
3	Clean barrel bore, chamber and heavy contaminants of exterior surfaces with a snug fitting metallic bristle brushes (1005-556-4174) and (1005-690-8441) saturated with solvent cleaning compound (MIL-C-372) (6850-753-4806). Use rod furnished as "special tools".		
4	Further cleaning of metal parts shall be accomplished by complete immersion in drycleaning solvent (P-D-680) (6850-285-8012), accompanied by scrubbing and agitating or with a solvent saturated cleaning rag (DDD-R-30) (7920-205-3570).	1 1 1 1 1 1 1 1 1 1 1 1 1 1 1 1 1 1 1	
5	Rinse parts with clean dry-cleaning solvent (P-D-680) (6850-285-8012).		
6	Drain and dry cleaned parts with dry compressed air or with wiping rags (DDD-R-30) (7920-205-3570). The barrel bore and chamber shall be dried with cleaning swabs (1005-288-3565). All cleaned surfaces shall be dried prior to preservative application.		
7	Cleaning of canvas, webbing, synthetic materials, and wood shall be by any process or combination of processes which will accomplish thorough cleaning without damage to the item(s) (brushing wining etc.)		

# WTM/5W/36SURVIVALEBOOKS.COM

Step	Function	Mech	Insp
8	Apply general purpose lubricating oil (VV-L-800) (9150-281-2007), to all metallic surfaces by any applicable procedure. Excess oil shall be drained from weapon prior		
9	to unit packaging.  Insert a VCI treated bore tube (1005-336-0225) into bore of barrel bending protruding portion over the muzzle end.		
10	Fold sling and wrap with a piece of volatile paper (MIL-P-3420) (8135-985-7242), 8" x 12".	:	
11	Wrap weapon with a piece of volatile paper (MIL-P-3420) (8135-985-7242), 18" x 40".		
12 13	Insert sling, and weapon in a barrier bag (MIL-B-131) (8135-282-0565), 12" x 40". Close bag by heat sealing.		
14	Wrap bagged weapon with cushioning material (PPP-C-843) (8135-855-6969), 18" x 40" (3 pcs.).		
15	Secure in place with pressure sensitive tape (PPP-T-60) (8135-890-9873), $2'' \times 6''$ (4 pcs. required).		
16	Position four (4) bag-cushioned weapons alternately within a corrugated fiberboard box (PPP-F-320) (8135-132-9067), 36½" x 21½" x 4½".		
17	Cover weapons with cushioning material (PPP-C-843) (8135-855-6969), 22" x 40".		
18	Insert a piece of corrugated fiberboard (PPP-F-320) (8135-132-9067) 36" x 21" in container.		
19	Cover fiberboard with cushioning material (PPP-C-843) (8135-855-6969), 22" x 40".		
20	Clean, dry, preserve and package Basic Issue Items in accordance with Table A-19-2 and specified herein.	D. A. Carlotte	
21	Wrap magazines, item 2 (Table A-19-2), with volatile paper (MIL-P-3420) (8135-985-7242) 9" x 9" (7 pcs. required).		
$\frac{22}{23}$	Insert wrapped magazines in barrier bag (MIL-B-131) (8135-282-0565), 10" x 12". Close bag by heat sealing.		
24 24	Wrap items, 3, 4, 5, and 6 (Table A-19-2) with a piece of volatile paper, (MIL-P-3420) (8135-985-7242) 10" x 10".		
25	Place items 3 through 11 in a barrier bag (MIL-B-131) (8135-282-0565), 12" x 12".		
26	Close bag by heat sealing.		
27 28	Insert 4 sets of Basic Issue Items in container.  Cover bagged items with cushioning material (PPP-C-843) (8135-855-6969), 22"		
29	x 40".  Close and seal containers with pressure sensitive tape (PPP-T-60) (8135-890-9873), 2" x 180".		
30	The following marking shall be applied to each unit container with ink, marking, stencil, black (TT-I-559) (7510-161-0811).		
	Federal Stock Number Item description		
	4 Each		
	Preserved on (month-day-year) for a maximum of 180 days		
31	Gross Weight: 35.00 Cube: 2.37 Assemble a shipping container 50" x 44" x 37" (see Figure A-19-1) with 8D nails		
91	(FF-N-105) (5315-010-6507), 16D nails (FF-N-105) (5315-010-6511) and 6D nails (FF-N-105) (5315-161-8607).		
32	Place 20 carbine containers, unit packaged as above in shipping container.	1	
33	Secure lid with 8D nails (FF-N-105) (5315-010-6507).		
<b>34</b>	Apply steel strapping (QQ-S-781) (8135-283-0669) 3/" x 178" (3 pcs.).		
35	Secure strapping with seals (8135-239-5293) (3 required).		

Step	Function	Mech	Insp
36	The following marking shall be applied to each shipping container with minimum size 1" letters using ink, marking, stencil, black (TT-I-559) (7510-161-0811).  Federal Stock Number		
	Item description		
	80 Each Preserved on (month-day-year) for a maximum of 180 days Gross Weight: 886.00 Cube: 57.662		
37	Preparation instructions sheet shall be completed and placed in a waterproof envelope (MIL-B-131) (8135-282-0565), size 10" x 12" and secured to the item/container in a conspicuous location.	'	
	c. Deprocessing.  Prior to placing this item in service following receipt, deprocessing action will be in reverse of check list above.		

### Table A-19-1. Packaging Materials List

FSN	Item description	Unit of use qt
1005–288–3565	Swab, Small Arms Cleaning, 2½" x 2½", 1,000 per package	3 ea.
1005-336-0225	Bore, Tube, VCI treated, .19 OD x 28½"	1 ea.
*1005-556-4174	Brush, Cleaning, Small Arms: Bore	1 ea.
*1005-690-8441	Brush, Cleaning, Small Arms; Chamber	1 ea.
***5315-010-6507	Nail, General Purpose (FF-N-105) 8D, 2%" Lg., 50 pounds per carton	1 lb.
***5315-010-6511	Nail, General Purpose (FF-N-105), 16D, 3¼" Lg., 50 pounds per carton	½ lb.
***5315-161-8607	Nail, General Purpose (FF-N-105), 6D, 1%" Lg., 50 pounds per carton	⅓ lb.
***5510-220-6078	Lumber, Soft Wood (MM-L-751), 1" x 4"	8 bf.
***5510-220-6226	Lumber, Soft Wood (MM-L-751), 4" x 4"	15 bf.
5530-554-8709	Plywood, Soft Wood (NN-P-530) 3/4" x 48" x 96" sheet	83½ sf.
6850-285-8012	Solvent, Dry Cleaning (P-D-680) 55 gallon drum	1 pt.
6850-753-4806	Cleaning Compound Solvent (MIL-C-372), 55 gallon drum	1 pt.
7510-161-0811	Ink, Marking, Stencil, Black (TT-I-559), 1 gallon can	(****).
7920-205-3570	Rag, Wiping (DDD-R-30), 50 pound bale	(****).
**8135-132-9067	Fiberboard, Corrugated (PPP-F-320) 48" x 96" sheet	27 sf.
***8135-239-5293	Seal. Strapping, Close Type W/O Ears, 3/11, 1.7812 x 0.8075 Wide 5000 per box	3 ea.
8135-282-0565	Barrier Material, Water-Vaporproofed Flexible (MIL-B-131) 36" x 200 yard roll	1¼ yd.
***8135-282-0565	Barrier Material, Water-Vaporproofed Flexible (MIL-B-131) 36" x 200 yard roll	⅓ yd.
***8135-283-0669	Strapping, Steel, Nailless (QQ-S-781) 3/11 x 0.02311 100 pound coil	46¾ ft.
8135-855-6969	Cushioning Material, Cellulosic (PPP C-843), 34" x 24" x 167 foot package	9¾ ft.
**8135-855-6969	Cushioning Material, Cellulosic (PPP-C-843) 3/4" x 24" x 167 foot package	27½ ft.
**8135-890-9873	Pressure sensitive tape (PPP-T-60) 2" x 60 yard roll	¾ yd.
**8135-890-9873	Pressure Sensitive tape (PPP-T-60) 2" x 60 yard roll	5 yd.
8135-985-7242	Paper, Volatile, Packaging (MIL-P-3420), 36" x 100 foot roll	3½ ft.
9150-281-2007	Corrosion, Preventative Compound, Lubricating Oil, General Purpose (VV-L-800), 55 gallon drum.	1/8 OZ.
9310-160-7858	Board, Stencil (UU-S-625) 100 sh	(****).

<sup>\*</sup>Material specified for 20 Carbines.

<sup>\*\*</sup>Material specified for 4 Carbines.

<sup>\*\*\*</sup>Material specified for 80 Carbines.
\*\*\*These items will be required in addition to the packaging materials listed above and will be used as needed.

## ₩₩₩ֈֈ&URVIVALEBOOKS.COM

Table A-19-2. Preservation for Basic Issue Items

Item No.	Item description	Qty req'd	Clean- ing	Drying	Pre- serva- tive	Con- tainer	Con- tainer size	Con- tainer Class	Mech	Insp
1	Sling, Small Arms: M1 Webbing	1	C-1							
2	Magazine Cartridge	7	C-3	D-1						
3	Handle Assembly Cleaning Rod	1	C-3	D-1						
4	Swab Holder Section, Small Arms Cleaning Rod	1	C-3	D-1						
5	Rod Section Cleaning, Small Arms	3	C-3	D-1					, ,	
6	Oiler, Carbine	1	C-3	D-1						
7	Brush, Cleaning, Small Arms: Bore	1	C-1							
8	Brush, Cleaning, Small Arms: Chamber	1	C-1							
9	Cap, Magazine	6	C-1							
10	Buffer, Cleaning Rod	1	C-1					1		
11	Grease, Rifle, 5CC	1	C-1							

### EXPLANATION OF CODES

- C-1 Any applicable method not injurious to the item. Normally accomplished by wiping with a dry rag (DDD-R-30) (7920-205-3570).
- C-3 Wipe or scrub item with a rag (DDD-R-30) (7920-205-3570) saturated with dry-cleaning solvent (P-D-680) (6850-285-8012), or dip in solvent and brush clean.
- D-1 Wipe with clean rag (DDD-R-30) (7920-205-3570) to insure removal of solvent.
- P-9 Apply a light coat of corrosion preventative compound, lubricating oil, general purpose (VV-L-800) (9150-281-2007) by dipping or brushing.
- P-18 Wrap item with paper volatile corrosion inhibitor (MIL-P-3420) (8135-985-7242). Place dull side of material to the inside and foil side to outside.
- P-19 Apply a light coat of corrosion preventive compound (MIL-C-16173) (8030-526-1604) by dipping or brushing. Allow to dry before handling.

#### CONTAINERS:

E-Bag-Fabricated from (MIL-B-131) (8135-282-0565).

Box-Fabricated from (PPP-F-320) (8135-132-9067).

Bag closure—Heat Seal.

Box Closure—RSC Cartons: Seal the center seams of top and bottom with tape (PPP-T-60) (8135-890-9873). OPF Cartons: Seal the top center seam with tape (PPP-T-60) (8135-890-9873).

Name	Qty req'd	Material	Dimensions	FSN
Ends	2		44'' x 37'' x ¾''	5530-554-8709
Sides	<b>2</b>	Plywood	53'' x 37'' x ¾''	5530-554-8709
Top	1	Plywood	53'' x 45½'' x ¾''	5530-554-8709
Bottom	1	Plywood	53'' x 45½'' x ¾''	5530-554-8709
Cleat	4	Wood	1'' x 4'' x 36¾''	5510-220-6078
Cleat	4	Wood	1'' x 4'' x 36%''	5510-220-6078
Skid	3	Wood	4'' x 4'' x 45½''	5510-220-6226

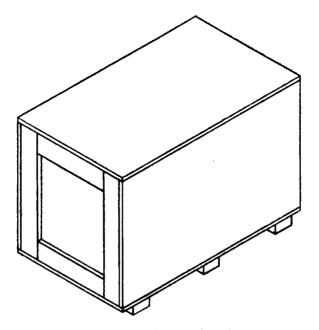


Figure A-19. Shipping Container.

## APPENDIX A-20

	FSN ITEM DESCRIPTION		
	1005-672-1643 Machinegun, Cal30 Browning M1919A4, Flexible W/E.		
PRE	SERVED:		
	(Month) (Day) (Year)		
	SERVED FOR A MAXIMUM OF 180 DAYS		
NOT		C 1:	
	Function: Relates to instructions to be accomplished in preparation of the equipment Mech: For initials of mechanic or responsible processing personnel to indicate		
	Mech: For initials of mechanic or responsible processing personnel to indicate completed.	lunction	nas bee
-	Insp: For initials of inspector certifying that function has been completed as indicat	ed by the	mechani
-	or processing personnel.	ca sy the	
	Transfer of the state of the state of the state of the state of the state of the state of the state of the state of the state of the state of the state of the state of the state of the state of the state of the state of the state of the state of the state of the state of the state of the state of the state of the state of the state of the state of the state of the state of the state of the state of the state of the state of the state of the state of the state of the state of the state of the state of the state of the state of the state of the state of the state of the state of the state of the state of the state of the state of the state of the state of the state of the state of the state of the state of the state of the state of the state of the state of the state of the state of the state of the state of the state of the state of the state of the state of the state of the state of the state of the state of the state of the state of the state of the state of the state of the state of the state of the state of the state of the state of the state of the state of the state of the state of the state of the state of the state of the state of the state of the state of the state of the state of the state of the state of the state of the state of the state of the state of the state of the state of the state of the state of the state of the state of the state of the state of the state of the state of the state of the state of the state of the state of the state of the state of the state of the state of the state of the state of the state of the state of the state of the state of the state of the state of the state of the state of the state of the state of the state of the state of the state of the state of the state of the state of the state of the state of the state of the state of the state of the state of the state of the state of the state of the state of the state of the state of the state of the state of the state of the state of the state of the state of the state of the state of the state of the state of the st		
Step	Function	Mech	Insp
	a. Unit Responsibility.		
1	Assure that weapon and equipment are in good operating condition.		
<b>2</b>	Certify that weapon is free of ammunition in gun barrels, magazines and containers.		
3	Deliver complete weapon to designated processing area.		
4	Unit Commander or representative, will remain with equipment, until acceptance		
	by responsible preservation site personnel.		
	b. Cleaning, Preservation, Packaging, Packing and Marking.		
	WARNING		
	Before cleaning and packaging, BE SURE WEAPON IS CLEAR. Do		
	not actuate trigger until weapon has been cleared. Inspect chamber to		
	insure that it is empty and check to see that no ammunition is in posi-		
	tion to be introduced. Avoid having live ammunition in vicinity of		
	work area.		
1	Disassemble weapon as necessary to accomplish desired cleaning. Remove handle		
2	assembly operating slide for packaging purposes.  Clean all metallic surfaces by wiping with rag (DDD-R-30) (7920-205-3570)		
2	saturated with cleaning solvent (MIL-C-372) (6850-753-4806).		
3	Clean both barrel bores and chambers with swabs (1005–288–3565) saturated with		
Ū	bore cleaner (MIL-C-372) (6850-753-4806).		
4	Clean surfaces of parts having burned powder residue with a metallic bristle (1005-		
	556-4174) saturated with bore cleaner (MIL-C-372) (6850-753-4806). Use rod		
	furnished as "special tools."		
5	After cleaning with (MIL-C-372) (6850-753-4806) rinse with a drycleaning solvent		
	(P-D-680) (6850-285-8012).		
6	Drain and dry with compressed air or wiping rag (DDD-R-30) (7920-205-3570)		
7	changing drying position as necessary to accomplish thorough draining.		
8	Dry both barrels and chambers with swabs (1005-288-3565).  All cleaned surfaces, of machinegun, shall be thoroughly dried prior to preservation.		
9	Preserve all metallic surfaces with preservation oil (VV-L-800) (9150-281-2007).		
10	Completely drain off excess oil prior to reassembly and packaging.		
11	Insert a bore tube volatile corrosion inhibitor (1005–336–0225) into each barrel bore		
	extending tube 1" beyond barrel end and crimp over.		
12	Wrap retracting slide handle assembly in paper volatile packaging (MIL-P-3420)		
	(8135_085_7949) size 2" y 5"		1

Step	Function	Mech	Insp
13	Wrap a piece of paper volatile packaging around barrel jacket (MIL-P-3420) (8135-		
	985-7242) 4" x 12" to locate wrapped handle assembly.		
14	Secure wrapped handle assembly securely to wrapped barrel jacket with (PPP-T-60) (8135-890-9873) tape 2" x 12".		
15	Wrap extra gun barrel paper volatile inhibitor (MIL-P-3420) (8135-985-7242) 6" x 26".		
16	Wrap machinegun in paper volatile packaging (MIL-P-3420) (8135-985-7242) 24" x 53".		
17	Secure wrapped gun barrel to wrapped machinegun, immobilizing with filament reinforced pressure sensitive tape (PPP-T-97) (8135-582-4772) 1" x 24" (3 pieces required).		
18	Cushion wrapped machine gun with attached barrel, with cellulosic material (PPP-C-843) (8135-855-6969) 24" x 53".		
19	Secure cushioning with tape (PPP-T-60) (8135-890-9873) $1'' \times 20''$ (5 pieces required).		
20	Locate cushioned machinegun into a bag (MIL-B-131) (8135-282-0565) 14" x 53".		
21	Heat seal bag reducing the air volumn in the bag, to a practical minimum.		
22	Basic issue items shall be cleaned, dried, preserved and packaged, in accordance with Table A-20-2.		
23	Locate basic issue items, 1 thru 14, see Table A-20-2, in a bag (MIL-B-131) (8135-282-0565) 12" x 20".		
24	Heat seal BII bag.		
25	Fabricate a fiberboard box, 48%" x 9" x 6", inside dimensions (8135–132–9067) (PPP-F-320).		
26	Cushioning material three (3) thicknesses (MIL-C-7769) (8135-132-9568) 6" x 9", shall be located in <i>EACH</i> end of the container.		
27	Cushioning Material (2) thicknesses 9" x 43" (MIL-C-7769) (8135-132-9568) shall be located in bottom of fiberboard container.		
28	Locate bagged and cushioned machinegun with bagged BII equipment in cushioned container.		
29	Locate (2) additional pieces of cushioning material 9" x 43" (MIL-C-7769) (8135–132-9568) on top of wrapped machinegun and BII equipment.		
30	Close container with (PPP-T-60) (8135-890-9873) tape 2" x 51" (2 pieces required).		
31	Apply three (3) girthwise straps of filament reinforced pressure sensitive tape (PPP-T-97) (8135-582-4772) 1" x 36" (3 pieces required).		
32	Apply the following information on each fiberboard container with stencil ink (TT-I-559) (7510-161-0811):		
	1005-672-1643 Machinegun, Cal30 1919A4 W/E		
	1 Each		
	Preserved on (month-day-year) for a maximum of 180 days		
	Gross weight: 49.00 Cube: 1.75		
33	Assemble exterior shipping container 50" x 38\\" x 32\" I.D. (see Figure A-20) with 8D nails (FF-N-105) (5315-010-6507) and apply skids with 10D nails (FF-N-		
	105) (5315–010–6509).		
34	Pack (20) machineguns in assembled shipping container.	Ì	
35	Close container with 8D nails (FF-N-105) (5315-010-6507).		
36	Apply 3 steel straps girthwise around shipping container (QQ-S-781) (8135-283-0669) 157" x ¾" (3 required).		
37	Secure strapping with seals (8135-239-5293) (3 required).		

Step	Function	Mech	Insp
38	Apply the following marking in 1" letters on cleated plywood box with stencil ink (TT-I-559) (7510-161-0811): 1005-672-1643		
	Machinegun Cal30 1919A4 W/E		
	20 Each Preserved on (month-day-year) for a maximum of 180 days Gross weight: 1,170 Cube: 46.231		
39	Preparation instructions sheets shall be completed and placed in a waterproof envelope (MIL-B-131) (8135-282-0565) 10" x 12" and secured to the item/container in a conspicuous location.		
	c. Deprocessing.  Prior to placing this item in service, following receipt, deprocessing action will be in reverse of check list above.		

Table A-20-1. Packaging Materials List

FSN	Item description	Unit of use qty
1005-288-3565	Swab, Small Arms Cleaning, 2½'' x 2½'' 1,000 Per Package	10 ea.
1005-336-0225	Bore Tube, VCI treated, .19 OD x 28½"	1 ea.
1005-556-4174	Brush, cleaning, Small Arms, Bore	1 ea.
5315-010-6507	Nail, General Purpose (FF-N-105), 8D, 2¾" Long, 50 pounds per carton	1 lb.
5315-010-6509	Nail, General Purpose (FF-N-105), 10D, 2%" Long, 50 pounds per carton	⅓ lb.
5510-220-6078	Lumber, Soft Wood (MM-L-751) 1" x 4"	7½ bf.
5510-220-6194	Lumber, Soft Wood (MM-L-751) 2" x 4"	4 bf.
5530-554-8709	Plywood, Soft Wood (NN-P-530) 3/11 x 48/11 x 96/11 Sheet	68 sf.
6850-285-8012	Solvent, Dry Cleaning (P-D-680) 55 Gallon Drum	1 pt.
6850-753-4806	Cleaning Compound Solvent (MIL-C-372) 55 Gallon Drum	1 pt.
7510-161-0811	Ink, Marking, Stencil, Black (TT-I-559) 1 Gallon Can	(**)
7920-205-3570	Rag, Wiping (DDD-R-30) 50 Pound Bale	(**)
8135-132-9067	Fiberboard, Corrugated (PPP-F-320) 48" x 96" Sheet	$12\frac{1}{4}$ sf.
8135-132-9568	Cushioning, Bound Fiber (MIL-C-7769) 24" x 72" Sheet.	5% ft.
8135-239-5293	Seal, Strapping, Closed Type W/O Ears 3/", 1.7812 x 0.8075 Wide 5,000 Per Box	3 ea.
8135-282-0565	Barrier Material, Water-Vaporproofed, Flexible (MIL-B-131) 36" x 200 Yard Roll	
8135-282-0565	Barrier Material, Water-Vaporproofed, Flexible (MIL-B-131) 36" x 200 Yard Roll	⅓ yd.
8135-283-0669	Strapping, Steel, Nailless (QQ-S-781) ¾" x 0.023", 100 Pound Coil	
8135-582-4772	Filament-Reinforced Pressure Sensitive Tape (PPP-T-97) 1" x 60 Yard Roll	5 yd
8135-855-6969	Cushioning Material, Cellulosic (PPP-C-843), 34" x 24" x 167 Foot Package	4½ ft.
8135-890-9873	Pressure Sensitive Tape (PPP-T-60) 2" x 60 Yard Roll	6 ft.
8135-985-7242	Paper, Volatile, Packaging (MIL-P-3420) 36" x 100 Foot Roll	3½ ft.
9150-281-2007	Corrosion, Preventative Compound, Lubricating Oil, General Purpose (VV-L-800) 55 Gallon Drum.	1 pt.
9310-160-7858	Board, Stencil, UU-S-625 100 sh	(**)

<sup>\*</sup>Material requirements for 20 machineguns.

\*\*These items will be required in addition to the packaging materials listed above and will be used as needed.

## ₩₩₩₩\$₩\$6SURVIVALEBOOKS.COM

Table A-20-2. Preservation for Basic Issue Items

Item No.	Item description	Qty req'd	Clean- ing	Dry- ing	Preservative	Container	Container size	Con- tainer class	Mech	Insp
1	Bore Brush Cleaning	4	C-1		None	Bag	3 x 5	E		
$^2$	Chamber Brush Cleaning	1	C-1		None	Bag	3 x 5	$\mathbf{E}$		
3	Buffer Cleaning Rod	1	C-1		None	Bag		$\mathbf{E}$		
4	Case Cleaning Rod	1	C-1		None	Bag	4 x 10	E		
5	Cover Machine Gun	1	C-1		None	Bag	10 x 12	E		
6	Cover, Spare Barrel	1	C-1		None	Bag		E		
7	Envelope, Spare Parts	1	C-1		None	Bag		E		
8	Extractor	1	C-1		P-9	Bag		$\bar{\mathbf{E}}$		
9	Handle Assembly	1	C-1		P-9		6 x 10	Ē		
10	Handle Assembly	1	C-1		P-9	Bag		$\bar{\mathbf{E}}$		
11	Rod, Section Cleaning	5	C-1		P-9	Bag	2½ x 7	$\tilde{\mathbf{E}}$		
12	Holder Cleaning Patch	1	C-1		P-9	Bag	, -	Ē		
13	Wrench Combination	1	C-1		P-9	Bag	$3 \times 10_{}$	E		
14	Tech. Manual	1	C-1		None	Bag	9 x 12	E		

#### EXPLANATION OF CODES

- C-1 Any applicable method not injurious to the item. Normally accomplished by wiping with a dry rag (DDD-R-30) (7920–205-3570)
- C-3 Wipe or scrub item with a rag (DDD-R-30) (7920-205-3570) saturated with dry cleaning solvent (P-D-680) (6850-285-8012), or dip in solvent and brush clean.
- D-1 Wipe with clean rag (DDD-R-30) (7920-205-3570) to insure removal of solvent.
- P-9 Apply a light coat of corrosion preventative compound, lubricating oil, general purpose (VV-L-800) (9150-281-2007) by dipping or brushing.
- P-18 Wrap item with paper volatile corrosion inhibitor (MIL-P-3420) (8135-985-7242). Place dull side of material to the inside and foil side to outside.
- P-19 Apply a light coat of corrosion preventive compound (MIL-C-16173) (8030-526-1604) by dipping or brushing. Allow to dry before handling.

#### CONTAINERS:

E-Bag—Fabricated from (MIL-B-131) (8135-282-0565).

Box—Fabricated from (PPP-F-320) (8135-132-9067).

Bag closure—Heat seal.

Box closure—RSC Cartons: Seal the center seams of top and bottom with tape (PPP-T-60) (8135-890-9873). OPF Cartons: Seal the top center seams with tape (PPP-T-60) (8135-890-9873).

Name	No. req'd	Material	Dimensions	FSN
Ends	$\frac{4}{2}$	Wood	53'' x 39¾'' x ¾''	5510-220-6078 5530-554-8709 5530-554-8709

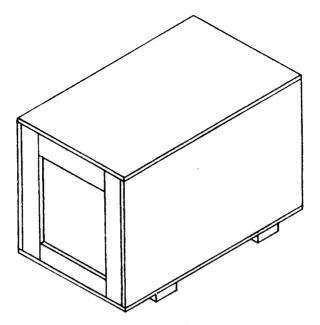


Figure A-20. Shipping Container.

## APPENDIX A-21

	FSN	ITEM DESCRIPTION		
[	☐ 1005-672-1649 Machine	Gun Caliber .30 1919A6 W/E.		
PRES	Function: Relates to instructions	to be accomplished in preparation of the equipment	for shipn	nent.
	completed.	ic or responsible processing personnel to indicate feertifying that function has been completed as indicate		
Step		Function	Mech	Insp
1 2 3 4	Certify that weapon is free of am Deliver complete weapon to design	tive will remain with equipment until acceptance		
	b. Cleaning, Preservation, Packag	ing, Packing and Marking.		
		WARNING		
	Do not actuate trigger unt to insure that it is empty	taging, BE SURE WEAPON IS CLEAR.  ill weapon has been cleared. Inspect chamber and check to see that no ammunition is in Avoid having live ammunition in vicinity of		
1	Disassemble weapon as necessar and carrying handle and packa	ry to accomplish cleaning. Remove shoulder piece		
2	Clean all metallic surfaces by saturated with cleaning solven	wiping with rag (DDD-R-30) (7920-205-3570) t (MIL-C-372) (6850-753-4806).		
3	Clean both barrel bores and cha bore cleaner (MIL-C-372) (68	mbers with swabs (1005–288–3565) saturated with (350–753–4806).		
4		urned powder residue with a metallic brush (1005- ore cleaner (MIL-C-372) (6850-753-4806). Use rod		
5	(P-D-680) (6850-285-8012).	e) (6850-753-4806) rinse with a dry cleaning solvent		
6	changing drying position as ne	air or wiping rag (DDD-R-30) (7920-205-3570) cessary to accomplish thorough draining.		
7	Dry both barrels and chambers	with swabs (1005–288–3565).		
8	All cleaned surfaces of machine a	gun shall be thoroughly dried prior to preservation.		
9 10		th preservative oil (VV-L-800) (9150-281-2007).		

# Windsay SURVIVALEBOOKS.COM

Step	Function	Mech	Insp
11	Insert a bore tube volatile corrosion inhibitor (1005–336–0225) into each barrel bore		
	extending tube one inch beyond barrel end and crimp over.		
12	Fold the tripod to its smallest dimension. Locking into position by wrapping one		
	(1) piece of paper volatile packaging (MIL-P-3420) (8135-985-7242) 6" x 20" around gun barrel and tripod.	1	
13	Secure paper volatile packaging (MIL-P-3420) (8135-985-7242) with two (2) pieces of filament reinforced pressure sensitive tape (PPP-T-97) (8135-582-4772) 1" x 20" applied girthwise around gun barrel and tripod.		
14	Wrap removed shoulder piece with paper volatile packaging (MIL-P-3420) (8135–985-7242) 14" x 20" secured with (PPP-T-60) (8135-890-9873) tape 2" x 14" (2 pieces).		
15	Wrap carrying handle with paper volatile inhibitor (M1L-P-3420) (8135-985-7242) 14" x 14".		
16	Wrap extra gun barrel in paper volatile inhibitor (MIL-P-3420) (8135-985-7242) 6" x 26".		
17	Wrap machine gun with barrel and tripod attached in paper, volatile packaging (MIL-P-3420) (8135-985-7242) 24" x 53".		
18	Secure extra gun barrel, shoulder piece and handle, carrying, to wrapped machine gun with barrel attached with filament reinforced pressure sensitive tape (PPP-T-97) (8135-582-4772) 1" x 24" (6 pieces required).		
19	Cushion wrapped machine gun with cellulosic material (PPP-C-843) (8135-855-6969) 24" x 53".		
20	Secure cushioning with tape (PPP-T-60) (8135-890-9873) 2" x 20" (5 pieces).		
21	Locate cushioned machine gun into a bag (MIL-B-131) (8135-282-0565) 14" x 53".		
22	Heat seal bag reducing the air volume in the bag to a practical minimum.		
$\frac{23}{24}$	Basic issue items shall be preserved and packaged as specified. See Table A-21-2. Locate items 1 thru 12, see Table A-21-2, into a bag (MIL-B-131) (8135-282-0565) 10" x 20".		
25	Heat seal bag.		
<b>26</b>	Fabricate fiberboard box 45%'' x 9'' x 6'' I.D. (PPP-F-320) (8135-132-9067).		
27	Cushioning material three (3) thicknesses, 6 x 9 x 1 shall be located in each end of the container (MIL-C-7769) (8135-132-9568).		
28	Cushioning material (2) thicknesses, 9" x 39" (MIL-C-7769) (8135-132-9568) shall be located in bottom of fiberboard container.		
29	Locate bagged and cushioned machine gun with bagged BII equipment in cushioned container.		
30	Locate 2 additional pieces cushioning material 9" x 39" (MIL-C-7769) (8135-132-9568) on top of wrapped machine gun and BII equipment.		
31	Close container with (PPP-T-60) (8135-890-9873) tape 2" x 48" (2 pieces required).		
32	Apply two girthwise straps of filament reinforced pressure sensitive tape (PPP-T-97) (8135-582-4772) 1" x 36" (2 pieces required).		
33	Apply the following information on each fiberboard container, with stencil, ink (TT-I-559) (7510-161-0811). 1005-672-1649		
	Machine Gun Caliber 1916A6 W/E  1 Each  Preserved on (month day rear) for a various of 180 days		
9.4	Preserved on (month-day-year) for a maximum of 180 days Gross weight: 50.50 Cube: 1.66		
34	Assemble exterior shipping container 46%" x 38%" x 32%" (see Figure A-21) with 8D nails (FF-N-105) (5315-010-6507) and apply skids with 10D nails (FF-N-105) (5315-010-6509).		
35	Pack twenty machine guns in assembled shipping container.		

Step	Function	Mech	Insp
36	Close container with 8D nails (FF-N-105) (5315-010-6507).		
37	Apply two steel straps (QQ-S-781) (8135-283-0671), 160" x 1\", (3 required) to container.		
38	Secure strapping with seals (8135–239–5294) (3 required).		
39	Apply the following marking in 1" letters on cleated plywood box with stencil ink (TT-I-559) (7510-161-0811).		
	1005-672-1649		
	Machine Gun Caliber .30 1919A6 W/E		
	20 Each		
	Preserved on (month-day-year) for a maximum of 180 days		
	Gross weight: 1195 Cube: 43.236		
40	Preparation instructions sheets shall be completed and placed in a waterproof envelope (M1L-B-131) (8135-282-0565), 10" x 12" and secured to the item/container in a conspicuous location.		
	c. Deprocessing.	,	
	Prior to placing this item in service, following receipt, deprocessing action will be in reverse of check list above.		

### Table A-21-1. Packaging Materials List

FSN	Item description	Unit of use qty
1005 000 9505	Swab, Small Arms Cleaning, 2½'' x 2½'' Long	10 ea.
1005-288-3565	Bore, Tube, VCI Treated, .19 O.D. x 28½" Long	2 ea.
1005-336-0225		1 ea.
*1005-556-4174	Brush, Cleaning, Small Arms, Bore	1 lb.
*5315-010-6507	Nail, General Purpose (FF-N-103), 8D, 2% Long, 30 Founds Fe Carton	½ lb
*5315-010-6509	Nail, General Purpose (FF-N-105), 10D, 2%'' Long, 50 Pounds Per Carton	, -
<b>*</b> 5510–220–6078	Lumber, Soft Wood, (MM-L-751), 1" x 4"	/ -
*5510-220-6194	Lumber, Soft Wood, (MM-L-751), 2" x 4"	68 sf.
*5530 <b>–</b> 554–8709	Plywood, Soft Wood (NN-P-530) 3/" x 48" x 96" Sheet	1 pt.
6850-285-8012	Solvent, Dry Cleaning (P-D-680) 55 Gallon Drum.	
6850-753-4806	Cleaning Compound Solvent (MIL-C-372) 55 Gallon Drum	. 1 pt. . (**)
7510-161-0811	Ink, Marking, Stencil, Black (TT-I-559), 1 Gallon Can	1
7920-205-3570	Rag, Wiping (DDD-R-30) 50 Pound Bale	(**)
8135-132-9067	Fiberboard, Corrugated (PPP-F-320) 48" x 96"	12 sf.
8135-132-9568	Cushioning, Bound Fiber (MIL-C-7769) 24" x 75 Foot Roll	6 ft.
*8135-239-5294	Seal, Strapping, 1¼", 1000 Per Box	3 ea.
8135-282-0565	Barrier Material, Water-Vaporproofed Flexible (MIL-B-131), 36" x 200 Yard Roll	2¼ yd.
*8135-282-0565	Barrier Material. Water-Vaporproofed Flexible (MIL-B-131), 36" x 200 Yard Roll.	.   ½ yd.
*8135-283-0671	Strapping Steel Nailless (QQ-S-781), 1¼" x .035", 90 Pound Coil	. 42 ft.
8135-582-4772	Filament-Reinforced Pressure Sensitive Tape (PPP-T-97), 1" x 60 Yard Roll	7 /8 ya.
8135-855-6969	Cushioning Material, Cellulosic (PPP-C-843), 34" x 24" x 167 Foot Package	. 4½ It.
8135-890-9873	Pressure Sensitive Tape (PPP-T-60) 2" x 60 Yard Roll	. 6¼ yd.
8135-985-7242	Paper, Volatile, Packaging (MIL-P-3420) 36" x 100 Foot Roll.	43/4 ft.
9150-281-2007	Corrosion, Preventative Compound, Lubricating Oil, General Purpose (VV-L-800), 55 Gallon Drum.	1 pt.
9310-160-7858	Board, Stencil, UU-S-625 100 sh	_ (**)

<sup>\*</sup>Material requirements for 20 machine guns.

\*\*These items will be required in addition to the packaging materials listed above and will be used as needed.

## William SURVIVALEBOOKS.COM

Table A-21-2. Preservation for Basic Issue Items

Item No.	Item description	Qty req'd	Clean- ing	Drying	Preserva- tive	Container	Container size	Contain- er class	Mech	Insp
1 2 3 4 5 6 7 8 9 10 11 12	Bore Brush Cleaning Chamber, Brush Cleaning_ Buffer, Cleaning Rod Case, Cleaning Rod Cover, Spare Barrel Envelope, Spare Parts Extractor Handle Ass'y Section Cleaning Rod Holder Cleaning Patch Wrench Comb Tech Manual	4 1 1 1 1 1 1 5 1	C-1 C-1 C-1 C-1 C-1 C-1 C-1 C-1 C-1 C-1		P-9 P-9 P-9 P-9 P-9	Bag Bag Bag Bag Bag Bag Bag Bag Bag Bag Bag Bag	3 x 5	E E E E E E E E E E E E E E E E E E E		

#### EXPLANATION OF CODES

- C-1 Any applicable method not injurious to the item. Normally accomplished by wiping with a dry rag (DDD-R-30) (7920-205-3570).
- C-3 Wipe or scrub item with a rag (DDD-R-30) (7920-205-3570) saturated with dry-cleaning solvent (P-D-680) (6850-285 8012), or dip in solvent and brush clean.
- D-1 Wipe with clean rag (DDD-R-30) (7920-205-3570) to insure removal of solvent.
- P-9 Apply a light coat of corrosion preventative compound, lubricating oil, general purpose (VV-L-800) (9150-281-2007) by dipping or brushing.
- P-18 Wrap item with paper volatile corrosion inhibitor (MIL-P-3420) (8135-985-7242). Place dull side of material to the inside and foil side to outside.
- P-19 Apply a light coat of corrosion preventive compound (MIL-C-16173) (8030-526-1604) by dipping or brushing. Allow to dry before handling.

  NOTE

#### CONTAINERS:

E-Bag-Fabricated from (MIL-B-131) (8135-282-0565).

Box—Fabricated from (PPP-F-320) (8135-132-9067).

Bag closure—Heat seal.

Box closure—RSC Cartons: Seal the center seams of top and bottom with tape (PPP-T-60) (8135-890-9873).

OPF Cartons: Seal the top center seam with tape (PPP-T-60) (8135-890-9873).

Name	Qty req'd	Material	Dimensions	FSN
Ends	2 4 4 2 1 1 3	Wood Wood Plywood	38¼'' x 32¾'' x ¾'' 1'' x 4'' x 32¾'' 1'' x 4'' x 31'' 49½'' x 32¾'' x ¾'' 49½'' x 39¾'' x ¾'' 49½'' x 39¾'' x ¾'' 4'' x 4'' x 39¾''	5510-220-6073 5510-220-6073 5530-554-8709 5530-554-8709 5530-554-8709

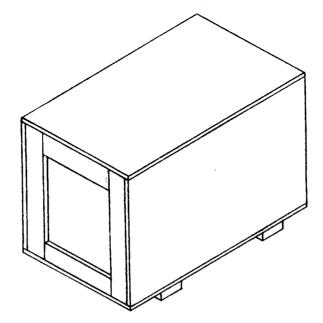


Figure A-21. Shipping Container.

## APPENDIX A-22

	FSN ITEM DESCRIPTION		
[	□ 1005-672-1767 Submachine Gun, Cal45 M3, W/E.		
PRE	SERVED: (Month) (Day) (Year)		
NOT	SERVED FOR A MAXIMUM OF 180 DAYS		
-	Function: Relates to instructions to be accomplished in preparation of the equipment Mech: For initials of mechanic or responsible processing personnel to indicate	for shipm function	nent. has been
	completed.  Insp: For initials of inspector certifying that function has been completed as indicate or processing personnel.	ed by the	mechanio
Step	Function	Mech	Insp
1	a. Unit Responsibility.  Assure that weapon and equipment are in operating condition prior to movement to processing site.	:	
2	Certify that weapon, magazines, and containers are free of ammunition.		
3	Deliver weapon, complete with tools and equipment, to designated processing site.		
4	Unit Commander, or representative will remain with weapons until acceptance by responsible preservation site personnel.		
	b. Cleaning, Preservation, Packaging, Packing and Marking.		
	WARNING		
	Before cleaning and packaging, BE SURE WEAPON IS CLEAR. Do not actuate trigger until weapon has been cleared. Inspect chamber to insure that it is empty and check to see that no ammunition is in position to be introduced. Avoid having live ammunition in vicinity of work area.		
1	Disassemble weapon, as necessary, prior to cleaning.		
2	Clean barrel bore, chamber, and any parts subjected to burned powder residues with a metallic brush (1005-550-4036), saturated with solvent cleaning compound (MIL-C-372) (6850-753-4806). Use rod furnished as "special tools".		
3	Further cleaning of all metal parts shall be accomplished by complete immersion in solvent (P-D-680) (6850-285-8012), accompanied by scrubbing and agitation, or, with solvent saturated rags (DDD-R-30) (7920-205-3570).		
4	Rinse parts with clean solvent (P-D-680) (6850-285-8012).		
5	(7920-205-3570).		
6	The barrel bore and chamber shall be dried with swabs (1005-288-3565).		
7	or combination of processes, which will accomplish thorough cleaning without damage to the item(s). Clean by brushing, wiping, etc.		
8	Reassemble weapon with the exception of the barrel, flash hider, magazine, and stock.		
9			

Drain excess oil from weapon changing draining position as necessary to accomplish thorough drainage.  Insert a VCI treated bore tube (1005-336-0225) into barrel bore and bend protruding portion over the muzzle end.  Wrap barrel and magazine with a piece of volatile paper (MIL-P-3420) (8135-985-7242), size 12" x 12".  Insert stop plate of stock into the magazine slot of receiver.  Wrap the receiver and stock with a piece of volatile paper (MIL-P-3420) (8135-985-7242), size 18" x 18".  Place the wrapped barrel and magazine together with the wrapped receiver and stock into a fiberboard container (PPP-F-320) (8135-132-9067), size 13½" x 7½" x 3½".  Insert cushioning material (PPP-C-843) (8135-855-6969) 24" x 24", 2 pieces re-		
Insert a VCI treated bore tube (1005-336-0225) into barrel bore and bend protruding portion over the muzzle end.  Wrap barrel and magazine with a piece of volatile paper (MIL-P-3420) (8135-985-7242), size 12" x 12".  Insert stop plate of stock into the magazine slot of receiver.  Wrap the receiver and stock with a piece of volatile paper (MIL-P-3420) (8135-985-7242), size 18" x 18".  Place the wrapped barrel and magazine together with the wrapped receiver and stock into a fiberboard container (PPP-F-320) (8135-132-9067), size 13\%" x 7\%" x 3\%".  Insert cushioning material (PPP-C-843) (8135-855-6969) 24" x 24", 2 pieces re-		
Wrap barrel and magazine with a piece of volatile paper (MIL-P-3420) (8135-985-7242), size 12" x 12".  Insert stop plate of stock into the magazine slot of receiver.  Wrap the receiver and stock with a piece of volatile paper (MIL-P-3420) (8135-985-7242), size 18" x 18".  Place the wrapped barrel and magazine together with the wrapped receiver and stock into a fiberboard container (PPP-F-320) (8135-132-9067), size 13½" x 7½" x 3½".  Insert cushioning material (PPP-C-843) (8135-855-6969) 24" x 24", 2 pieces re-		
Insert stop plate of stock into the magazine slot of receiver.  Wrap the receiver and stock with a piece of volatile paper (MIL-P-3420) (8135-985-7242), size 18" x 18".  Place the wrapped barrel and magazine together with the wrapped receiver and stock into a fiberboard container (PPP-F-320) (8135-132-9067), size 13\%" x 7\%" x 3\%".  Insert cushioning material (PPP-C-843) (8135-855-6969) 24" x 24", 2 pieces re-		
into a fiberboard container (PPP-F-320) (8135-132-9067), size 13½" x 7½" x 3½".  Insert cushioning material (PPP-C-843) (8135-855-6969) 24" x 24", 2 pieces re-		
Insert cushioning material (PPP-C-843) (8135-855-6969) 24" x 24", 2 pieces re-	į	
76".		
and as specified herein.		
3420) (8135-985-7242), size 12" x 12".		
985-7242), size 9" x 9".		
7242), size 24" x 36".		
Place magazines in layers 4 wide prior to wrapping.		
Secure wrapped magazines with tape (PPP-T-60) (8135-890-9873), size 2" x 36". Wrap item 8 (table A-22-2) with a piece of barrier material (MIL-B-121) (8135-226-3124), size 12" x 12".		
NOTE		
Nest 5 items together prior to wrapping.		
Secure wrapped items 8 (table A-22-2) with tape (PPP-T-60) (8135-890-9873), size 2" x 12".		
Place boxed weapon (step 16) and 1 set of packaged basic issue items into the unit		
Insert cushioning material (PPP-C-843) (8135-855-6969), size 12" x 24", into the unit container.		
Close unit container and seal all seams and joints with tape (PPP-T-60) (8135-890-9873), 2" x 84".		
stencil, black (TT-I-559) (7510-161-0811): 1005-672-1767		
1 Each Preserved on (month-day-year) for a maximum of 180 days		
Gross weight: 23.00 Cube: .727  Assemble a shipping container, 29¾" x 26½" x 19¾" (Figure A-22) with 8D nails (FF-N-105) (5315-010-6507), 10D nails (FF-N-105) (5315-010-6509) and 6D nails (FF-N-105) (5315-161-8607).		
Place 12 unit containers in shipping container.		
	quired, into the above container.  Seal all seams and joints of container with tape (PPP-T-60) (8135-890-9873), 2" x 76".  Clean, dry, preserve, and package basic issue items in accordance with table A-22-2, and as specified herein.  Wrap items 1, 2, 3, 4 and 5 (table A-22-2) with a piece of volatile paper (MIL-P-3420) (8135-985-7242), size 12" x 12".  Wrap item 6 (table A-22-2) with a piece of volatile paper (MIL-P-3420) (8135-985-7242), size 9" x 9".  Wrap item 7 (table A-22-2) with a piece of volatile paper (MIL-P-3420) (8135-985-7242), size 24" x 36".  NOTE  Place magazines in layers 4 wide prior to wrapping.  Secure wrapped magazines with tape (PPP-T-60) (8135-890-9873), size 2" x 36".  Wrap item 8 (table A-22-2) with a piece of barrier material (MIL-B-121) (8135-226-3124), size 12" x 12".  NOTE  Nest 5 items together prior to wrapping.  Secure wrapped items 8 (table A-22-2) with tape (PPP-T-60) (8135-890-9873), size 2" x 12".  Place boxed weapon (step 16) and 1 set of packaged basic issue items into the unit container (PPP-F-320) (8135-132-9067), size 14" x 8" x 9".  Insert cushioning material (PPP-C-843) (8135-855-6969), size 12" x 24", into the unit container.  Close unit container and seal all seams and joints with tape (PPP-T-60) (8135-890-9873), 2" x 84".  The following marking shall be applied to each unit container with ink, marking, stencil, black (TT-I-559) (7510-161-0811): 1005-672-1767  Submachine Gun, Cal. 45, M3, W/E  1 Each  Preserved on (month-day-year) for a maximum of 180 days  Gross weight: 23.00 Cube: .727  Assemble a shipping container, 29%" x 26%" x 19%" (Figure A-22) with 8D nails (FF-N-105) (5315-010-6507), 10D nails (FF-N-105) (5315-010-6509) and 6D nails (FF-N-105) (5315-101-6507).	quired, into the above container.  Seal all seams and joints of container with tape (PPP-T-60) (8135-890-9873), 2" x 76".  Clean, dry, preserve, and package basic issue items in accordance with table A-22-2, and as specified herein.  Wrap items 1, 2, 3, 4 and 5 (table A-22-2) with a piece of volatile paper (MIL-P-3420) (8135-985-7242), size 12" x 12".  Wrap item 6 (table A-22-2) with a piece of volatile paper (MIL-P-3420) (8135-985-7242), size 9" x 9".  Wrap item 7 (table A-22-2) with a piece of volatile paper (MIL-P-3420) (8135-985-7242), size 24" x 36".  NOTE  Place magazines with tape (PPP-T-60) (8135-890-9873), size 2" x 36".  Wrap item 8 (table A-22-2) with a piece of barrier material (MIL-B-121) (8135-226-3124), size 12" x 12".  NOTE  Nest 5 items together prior to wrapping.  Secure wrapped items 8 (table A-22-2) with tape (PPP-T-60) (8135-890-9873), size 2" x 12".  Place boxed weapon (step 16) and 1 set of packaged basic issue items into the unit container (PPP-F-320) (8135-132-9067), size 14", x 8", x 9".  Insert cushioning material (PPP-C-843) (8135-855-6969), size 12" x 24", into the unit container.  Close unit container and seal all seams and joints with tape (PPP-T-60) (8135-890-9873), 2" x 84".  The following marking shall be applied to each unit container with ink, marking, stencil, black (TT-I-559) (7510-161-0811): 1005-672-1767  Submachine Gun, Cal45, M3, W/E  1 Each  Preserved on (month-day-year) for a maximum of 180 days  Gross weight: 23.00 Cube: .727  Assemble a shipping container, 29" x 26", x 19" (Figure A-22) with 8D nails (FF-N-105) (5315-010-6507), 10D nails (FF-N-105) (5315-010-6509) and 6D nails (FF-N-105) (5315-010-6507), 10D nails (FF-N-105) (5315-010-6509) and 6D nails (FF-N-105) (5315-010-6507), 10D nails (FF-N-105) (5315-010-6509) and 6D nails (FF-N-105) (5315-010-6507), 10D nails (FF-N-105) (5315-010-6509) and 6D nails (FF-N-105) (5315-010-6507), 10D nails (FF-N-105) (5315-010-6509) and 6D nails (FF-N-105) (5315-010-6507).

Step	Function	Mech	Insp
32	Apply steel strapping (QQ-S-781) (8135-283-0669), %" x 122" (2 required).		
33	Secure strapping with seals $3'''$ (8135-239-5293) (2 required).		
34	The following marking shall be applied to each shipping container with minimum size 1" letters, using ink, marking, stencil, black (TT-I-559) (7510-161-0811): 1005-672-1767		
	Submachine Gun, Cal45, M3, W/E		
	12 Each		
35	Preserved on (month-day-year) for a maximum of 180 days Gross weight: 361.00 Cube: 12.67 Preparation instructions sheets shall be completed and placed in a waterproof envelope (MIL-B-131) (8135-282-0565), 10" x 12" and secured to the item/con-		
	tainer in a conspicuous location.		
	c. Deprocessing.  Prior to placing the item in service following receipt, deprocessing action in reverse of check list must be completed.		5

## Table A-22-1. Packaging Materials List

FSN	Item description	Unit of use qty
1005-288-3565 *1005-336-0225 **1005-550-4036 ***5315-010-6507 ***5315-010-6509 ***5510-220-6078 ***5510-220-6214 ***5530-554-8709 6850-285-8012 6850-753-4806 7510-161-0811 7920-205-3570 8135-132-9067 8135-226-3124 ***8135-282-0565 ***8135-283-0669 8135-855-6969 8135-856-6969 8135-890-9873 8135-985-7242 9150-281-2007	Swab, Small Arms Cleaning, 2% x 2% 1,000 per Lackage  Tube, Bore, VCI Treated, .19 O.D. x 28½"  Brush, Cleaning  Nail, General Purpose (FF-N-105) 8D, 2¾" Lg., 50 Pounds per Carton  Nail, General Purpose (FF-N-105) 6D, 1¾" Lg., 50 Pounds per Carton  Nail, General Purpose (FF-N-105) 6D, 1¾" Lg., 50 Pounds per Carton  Lumber Soft Wood (MM-L-751) 1" x 4"	2/½ sr. 1 pt. 1 pt. (****) 9 sf. ½ yd. 2 ea. ½ yd. 34 ft. 2 ft. 2 yd. 3½ ft.
9310-160-7858	Drum.  Board, Stencil (UU-S-625) 100 sh	(****)

<sup>\*</sup>Material requirements for 2 weapons.

ŋ

<sup>\*\*</sup>Material requirements for 5 weapons.

<sup>\*\*\*</sup>Material requirements for 12 weapons.
\*\*\*These items will be required in addition to the packaging materials listed above and will be used as needed.

## 

## Table A-22-2. Preservation for Basic Issue Items

Item No.	Item description	Qty req'd	Cleaning	Drying	Preserva- tion	Container	Container size	Container class	Mech	Insp
1 2 3 4 5 6 7	Brush, Cleaning, Bore Oiler Brush, Cleaning, Chamber Flash Hider Filler, Magazine Sling Magazine Assy Cap, Magazine	1 1 1 1 1 1 15 15	C-3 C-1 C-3 C-3 C-3 C-1 C-3 C-1	(*) D-1 (*) D-1 D-1 (*) D-1 D-1						

#### EXPLANATION OF CODES

- C-1 Any applicable method not injurious to the item. Normally accomplished by wiping with a dry rag (DDD-R-30) (7920-205-3570).
- C-3 Wipe or scrub item with a rag (DDD-R-30) (7920-205-3570) saturated with dry-cleaning solvent (P-D-680) (6850-285-8012), or dip in solvent and brush clean.
- D-1 Wipe with clean rag (DDD-R-30) (7920-205-3570) to insure removal of solvent.
- P-9 Apply a light coat of corrosion preventative compound, lubricating oil, general purpose (VV-L-800) (9150-281-2007) by dipping or brushing.
- P-18 Wrap item with paper volatile corrosion inhibitor (MIL-P-3420) (8135-985-7242). Place dull side of material to the inside and foil side to outside.
- P-19 Apply a light coat of corrosion preventive compound (MIL-C-16173) (8030-526-1604) by dipping or brushing. Allow to dry before handling.
- (\*) Dry by using dry, compressed air.

#### NOTE

#### CONTAINERS:

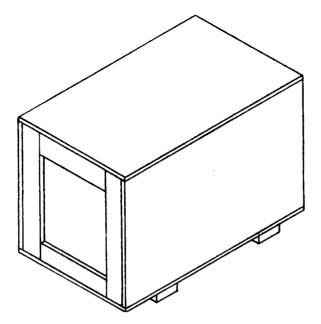
E-Bag—Fabricated from (MIL-B-131) (8135-282-0565).

Box-Fabricated from (PPP-F-320) (8135-132-9067).

Bag closure—Heat Seal.

Box closure—RSC Cartons: Seal the center seams of top and bottom with tape (PPP-T-60) (8135-890-9873). OPF Cartons: Seal the top center seam with tape (PPP-T-60) (8135-890-9873).

Name	Qty req'd	Material	Dimensions	FSN
Ends	2 2 1 1 4 4 2	Plywood	32¾'' x 19¾'' x ¾'' 32¾'' x 28'' x ¾'' 32¾'' x 28'' x ¾'' 1'' x 4'' x 19½''	5530-554-8709 5530-554-8709 5530-554-8709 5530-554-8709 5510-220-6078 5510-220-6078 5510-220-6214



 $Figure \ A-22. \ Shipping \ container.$ 

## APPENDIX A-23

	FSN ITEM DESCRIPTION		
Г	FSN TEM DESCRIPTION 1005-672-1771 Submachine Gun, Caliber .45, M3A1, W/E.		
PRE	SERVED:(Month) (Day) (Year)		
NOT	SERVED FOR A MAXIMUM OF 180 DAYS		
NOI ]	Function: Relates to instructions to be accomplished in preparation of the equipment	for shipm	ent.
	Mech: For initials of mechanic or responsible processing personnel to indicate	function .	has been
-	completed. Insp: For initials of inspector certifying that function has been completed as indicate	ed by the	mechanic
	Insp: For initials of inspector certifying that function has been completed as indicate or processing personnel.		
		Mech	Insp
Step	Function		
	71 '4 D		
1	a. Unit Responsibility.  Assure that weapon and equipment are in operating condition prior to movement		
1	to processing site.		
2	Certify that weapon, magazine, and containers are free of ammunition.		
3	Deliver weapon, complete with tools and equipment, to designated processing site.	ļ	
4	Unit Commander or representative will remain with weapons until acceptance by responsible preservation site personnel.		
	b. Cleaning, Preservation, Packaging, Packing, and Marking.		
	WARNING		
	Before cleaning and packaging, Be Sure Weapon Is Clear. Do not actuate trigger until weapon has been cleared. Inspect chamber to insure that it is empty and check to see that no ammunition is in position to be introduced. Avoid having live ammunition in vicinity of work area.		
1	Disassemble weapon as necessary, prior to cleaning.		
1 2	Clean barrel bore, chamber, and any parts subject to burned powder residues with a metallic brush (1005-550-4036) saturated with solvent cleaning compound (MIL-C-372) (6850-753-4806). Use rod furnished as "special tools".		
3	Further cleaning of all metal parts shall be accomplished by complete immersion in solvent (P-D-680) (6850-285-8012), accompanied by scrubbing and agitation, or with solvent saturated rags (DDD-R-30) (7920-205-3570).		
4	Rinse parts with clean solvent (P-D-680) (6850-285-8012).		
5	Drain and dry cleaned parts with dry compressed air, or with rags (DDD-R-30)		
	(7920-205-3570).		
6	The barrel bore and chamber shall be dried with swabs (1005-288-3565).		
7	Cleaning of canvas, webbing, synthetic materials, and wood, shall be by any process, or combination of processes which will accomplish thorough cleaning without		
	damage to the item(s). Clean by brushing, wiping, etc.		
8	Reassemble weapon with the exception of the barrel, flash hider, magazine, and		
9	stock.  Metallic surfaces of weapons shall be coated with corrosion preventative compound (VV-L-800) (9150-281-2007), applied by dipping.		

Step	Function	Mech	Insp
10	Drain excess oil from weapon changing draining position as necessary to accomplish thorough drainage.		
11	Insert a VCI treated bore tube (1005-336-0216) into barrel bore and bend protruding portion over the muzzle end.		
12	Wrap barrel and magazine with a piece of volatile paper (MIL-P-3420) (8135-985-7242) size 12" x 12".		
13	Insert stop plate of stock into the magazine slot of receiver.		
14	Wrap the receiver and stock with a piece of volatile paper (MIL-P-3420) (8135-985-7242), 18" x 18".		
15	Place the wrapped barrel and magazine, together with the wrapped receiver and stock, into a fiberboard container (PPP-F-320) (8135-132-9067), 13½" x 7½" x 3½".		
16	Insert cushioning material (PPP-C-843) (8135-855-6969), 24" x 24" (2 pieces required) into the above container.		
17	Seal the center seams of top and bottom of container with pressure sensitive tape (PPP-T-60) (8135-890-9873), 2" x 16" (2 pieces required).		
18	Clean, dry, preserve and package Basic Issue Items in accordance with table A-23-2, and as specified herein.		
19	Wrap items 1, 2, and 3 (table A-23-2) with a piece of volatile paper (MIL-P-3420) (8135-985-7242), 12" x 12".		
20	Wrap item 4 (table A-23-2) with a piece of volatile paper (MIL-P-3420) (8135-985-7242), 9" x 9".		
21	Wrap item 5 (table A-23-2) with a piece of volatile paper (MIL-P-3420) (8135-985-7242), 24" x 36".		
	NOTE		
	Place magazines in layers, 4 wide, prior to wrapping.		
22 23	Secure wrapped magazines with tape (PPP-T-60) (8135-890-9873), 2" x 36".  Wrap item 6 (table A-23-2) with a piece of barrier material (MIL-B-121) (8135-226-3124), 12" x 12".		
	NOTE		
	Nest 5 items together prior to wrapping.		
24	Secure wrapped item 6 (table A-23-2) with tape (PPP-T-60) (8135-890-9873), 2" x 12".		
25	Place boxed weapon (step 16) and 1 set of packaged Basic Issue Items into the unit container (PPP-F-320) (8135-132-9067), 14¼" x 8¾" x 9¾".		
26	Insert cushioning material (PPP-C-843) (8135-855-6969), 12" x 24", into the unit container.		
27	Close unit container by sealing center seams of top and bottom with tape (PPP-T-60) (8135-890-9873), 2" x 17" (2 pieces required).		
28	The following markings shall be applied to each unit container with ink, marking, stencil, black (TT-I-559) (7510-161-0811): 1005-672-1771 Submachine Gun, Caliber .45, M3 W/E		
	1 each Preserved on (month-day-year) for a maximum of 180 days		
	Gross weight: 25.00 Cube: 0.727		
29	Assemble a shipping container, 29¾" x 26½" x 19¾" (see fig. A-23) with 8D nails (FF-N-105) (5315-010-6507), 10D nails (FF-N-105) (5315-010-6509) and 6D nails (FF-N-105) (5315-161-8607).		
	Place twelve (12) unit containers in shipping container.		
30	1 acc twelve (12) unit containers in shinning container		

Step	Function	Mech	Insp
32	Apply steel strapping (QQ-S-781) (8135-283-0669), ¾" x 122" (2 required).		
33	Secure strapping with seals, 3" (8135-239-5293) (2 required).		
34	The following markings shall be applied to each shipping container with minimum size 1" letters, using ink, marking, stencil, black (TT-I-559) (7510-161-0811): 1005-672-1767		ı
	Submachine Gun, Caliber .45, M3 W/E		
35	12 each Preserved on (month-day-year) for a maximum of 180 days Gross weight: 385.00 Cube: 12.67 Preparation instructions sheets shall be completed and placed in a waterproof envelope (MIL-B-131) (8135-282-0565), size 10" x 12" and secured to the item/container in a conspicuous location.		
	c. Deprocessing.  Prior to placing the item in service following receipt, deprocessing action in reverse of checklist must be completed.		

## Table A-23-1. Packing Materials List

FSN	Item description	Unit of use qty
1005-288-3565 *1005-336-0216	Swab, Small Arms Cleaning, $2\frac{1}{2}$ '' x $2\frac{1}{2}$ '', 1,000 per Package	5 ea. 1 ea. 1 ea.
**1005-550-4036 ***5315-010-6507 ***5315-010-6509	Brush, Cleaning	½ lb. ½ lb. ½ lb.
***5315-161-8607 ***5510-220-6078 ***5510-220-6214	Lumber, Soft Wood (MM-L-751) 3" x 4"	4½ bf. 4¼ bf.
***5530-554-8709 6850-285-8012 6850-753-4806	Cleaning Compound Solvent (MIL-C-372), 55 Gallon Drum	1 pt. 1 pt.
7510–161–0811 7920–205–3570 8135–132–9067	Ink, Marking, Stencil, Black (TT-I-559), 1 Gallon Can-Rag, Wiping (DDD-R-30), 50 Pound Bale-Fiberboard, Corrugated (PPP-F-320), 48" x 96" Sheet-Fiberboard, Corrugated (PPP-F-720), 48" x 96" Sheet-Fiberboard, Corrugated (PPP-F-720), 48" x 96" Sheet-Fiberboard, Corrugated (PPP-F-720), 48" x 96" Sheet-Fiberboard, Corrugated (PPP-F-720), 48" x 96" Sheet-Fiberboard, Corrugated (PPP-F-720), 48" x 96" Sheet-Fiberboard, Corrugated (PPP-F-720), 48" x 96" Sheet-Fiberboard, Corrugated (PPP-F-720), 48" x 96" Sheet-Fiberboard, Corrugated (PPP-F-720), 48" x 96" Sheet-Fiberboard, Corrugated (PPP-F-720), 48" x 96" Sheet-Fiberboard, Corrugated (PPP-F-720), 48" x 96" Sheet-Fiberboard, Corrugated (PPP-F-720), 48" x 96" Sheet-Fiberboard, Corrugated (PPP-F-720), 48" x 96" Sheet-Fiberboard, Corrugated (PPP-F-720), 48" x 96" x 96" Sheet-Fiberboard, Corrugated (PPP-F-720), 48" x 96" x 96" x 96" x 96" x 96" x 96" x 96" x 96" x 96" x 96" x 96" x 96" x 96" x 96" x 96	(****) (****) 9½ sf.
8135-226-3124 ***8135-239-5293 ***8135-282-0565	Barrier Material, Greaseproof, Waterproof Flexible (MIL-B-121), 36" x 200 Yard Roll Seal, Strapping, Closed Type W/O Ears, 34", 1.7812 x 0.8075 Wide, 5,000 per Box Barrier Material, Greaseproof, Watervaporproof Flexible (MIL-B-131), 36" x 200 Yard Roll.	z ea.
***8135-283-0669 8135-855-6969	Strapping, Steel, Nailless (QQ-S-781), ¾'' x 0.023'', 100 Pound Coil  Cushioning Material, Cellulosic (PPP-C-843), ¾'' x 24'' x 167 Foot per Package  Pressure Sensitive Tape (PPP-T-60), 2'' x 60 Yard Roll	21 It. 5 ft.
8135-890-9873 8135-985-7242 9150-281-2007	Paper, Volatile, Packaging (MIL-P-3420) 36" x 100 Foot Roll-Corrosion, Preventative Compound, Lubricating Oil, General Purpose (VV-L-800), 55 Gallon	1¼ ft. 1 pt.
9310-160-7858	Drum. Board, Stencil, UU-S-625 100 sh	(****)

<sup>\*</sup>Material Requirements for 2 weapons.

\*\*Material Requirements for 5 weapons.

\*\*\*Material Requirements for 24 weapons.

<sup>\*\*\*\*</sup>These items will be required in addition to the packaging materials listed above and will be used as needed.

#### Table A-23-2. Preservation for Basic Issue Items

Step	Item description	Qty	Cleaning	Drying	Preserv- ative	Container	Container size	Container class	Mech	Insp
1 2 3 4 5 6	Brush, Bore	1 1 1 1 15	C-3 C-3 C-3 C-1 C-3 C-1	(*) (*) D-1 (*) D-1 D-1						

#### EXPLANATION OF CODES

- C-1 Any applicable method not injurious to the item. Normally accomplished by wiping with a dry rag (DDD-R-30) (7920-205-3570).
- C-3 Wipe or scrub item with a rag (DDD-R-30) (7920-205-3570) saturated with dry-cleaning solvent (P-D-680) (6850-285-8012), or dip in solvent and brush clean.
- D-1 Wipe with clean rag (DDD-R-30) (7920-205-3570) to insure removal of solvent.
- \* Dry by using dry compressed air.
- P-9 Apply a light coat of corrosion preventative compound, lubricating oil, general purpose (VV-L-800) (9150-281-2007) by dipping or brushing.
- P-18 Wrap item with paper volatile corrosion inhibitor (MIL-P-3420) (8135-985-7242). Place dull side of material to the inside and foil side to outside.
- P-19 Apply a light coat of corrosion preventive compound (MIL-C-16173) (8030-526-1604) by dipping or brushing. Allow to dry before handling.

#### NOTE

#### CONTAINERS:

E-Bag—Fabricated from (MIL-B-131) (8135-282-0565).

Box—Fabricated from (PPP-F-320) (8135-132-9067).

Bag closure—Heat seal.

Box closure—RSC Cartons: Seal the center seams of top and bottom with tape (PPP-T-60) (8135-890-9873). OPF Cartons: Seal the top center seam with tape (PPP-T-60) (8135-890-9873).

Name	No. req'd	Material	Dimensions	FSN
End Side Top Bottom Vertical Cleat Horizontal Cleat Skid	2 1 1 4 4	Plywood	32¾'' x 19¾'' x ¾'' 32¾'' x 28'' x ¾'' 32¾'' x 28'' x ¾'' 1'' x 4'' x 19¾''	5530-554-87 5530-554-87 5530-554-87 5510-220-60 5510-220-60

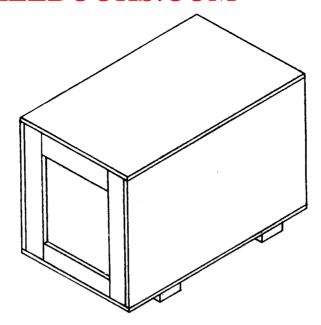


Figure A-23. Shipping container.

### APPENDIX A-24

	FSN ITEM DESCRIPTION		
	□ 1005-673-3246 Mount, Machinegun: AA, Caliber .50 M63, W/E.		
PRE	SERVED:		
	(Month) (Day) (Year) SERVED FOR A MAXIMUM OF 180 DAYS		
NOT	E: Function: Relates to instructions to be accomplished in preparation of the equipment	for shipn	nent.
	Mech: For initials of mechanic or responsible processing personnel to indicate	function	has been
]	completed. Insp: For initials of inspector certifying that function has been completed as indicate	ed by the	mechanic
	or processing personnel.	1	
Step	Function	Mech	Insp
	a. Unit Responsibility.		
1	Assure that mount is in operating condition.		
2	Deliver mount to designated processing site.		
3	Unit Commander or representative will remain with mounts until acceptance by responsible preservation site personnel.		
	b. Cleaning, Preservation, Packaging, Packing and Marking.		
1	Disassemble mount as necessary in preparation for cleaning.  Clean all exposed unpainted or finished surfaces of metal parts with cleaning rags		
2	(DDD-R-30) (7920-205-3570) saturated with solvent cleaning compound		
	(MIL-C-372) (6850-753-4806).		
3	Further cleaning of metal parts shall be accomplished by complete immersion in drycleaning solvent (P-D-680) (6850-285-8012) accompanied by scrubbing and agitation or with a solvent saturated cleaning rag (DDD-R-30) (7920-205-3570).		
4	Rinse parts with clean drycleaning solvent $(P-D-680)$ $(6850-285-8012)$ .		
5	Drain and dry cleaned parts with dry compressed air or with wiping rag (DDD-R-30) (7920-205-3570). All cleaned parts shall be dried prior to preservation application.		
6	Apply general purpose lubricating oil (VV-L-800) (9150-281-2007) to all unpainted surfaces by any applicable procedure. Excess oil shall be drained prior to packaging.		
7	Reassemble mount with the exception of the leg assembles and ammunition tray holder.		
8	Fold mount in a position to obtain the minimum cube.		
9	Wrap mount with a piece of volatile paper (M1L-P-3420) (8135-985-7242) 36" x 72".		
10	Alternate two (2) leg assemblies and wrap together with a piece of volatile paper (M1L-P-3420) (8135-985-7242), 24" x 36" (2 pcs. required).		-
11	Wrap ammunition tray holder with a piece of volatile paper (M1L-P-3420) (8135-985-7242) 24" x 36".		
12	Assemble shipping container, $33\frac{1}{4}$ x $22^{11}$ x $16\frac{1}{2}$ (see Figure A-24-1) utilizing 6D (FF-N-105) (5315-161-8607), and 8D (FF-N-105) (5315-010-6507) nails.		
13	Place a 33" x 22" piece of cushioning (M1L-C-7769) (8135-132-9568) in the bottom		
14	of container.  Place wrapped leg assemblies on each side of box.		

## W\*W5W3:SURVIVALEBOOKS.COM

Step	Function	Mech	Insp
15	Place a 33" x 22" piece of cushioning (MlL-C-7769) (8135-132-9568) on top of leg		
	assemblies.		
16	Place wrapped mount on top of cushioning.		
17	Place wrapped ammunition tray holder in void beside Mount.		
18	Place a 33" x 22" piece of cushioning (MIL-C-7769) (8135-132-9568) on top of mount.		
19	Fold Base and Elevation Cover, Bearing Cover, Elevator Bottom Cover and Elevator Top Cover and place in container.		
20	Secure lid with 8D nails (FF-N-105) (5315-010-6507).		
21	The following marking shall be applied to each unit container with ink, marking, stencil, black (TT-I-559) (7510-161-0811): 1005-673-3246	3	
]	Mount, Machinegun: AA, Caliber .50, M63, W/E 1 each		
	Preserved on (month-day-year) for a maximum of 180 days		
	Gross Weight: 230 Cube: 8.873		
22	Assemble a skid, 47" x 36%" (see Figure A-24-2) with 8D nails (FF-N-105) (5315-010-6507).		
23	Place four (4) unit containers on skid.		
24	Place a 47" x 36", x ½" plywood board (NN-P-530) (5530-618-6958) on top of containers.		
25	Apply four (4) steel strapping bands (QQ-S-781) (8135-283-0669) 2 lengthwise, size %" x 180" (2 required) and 2 girthwise size %" x 140" (2 required).		
26	Secure strapping with seals (8135–239–5293), 4 required.		
27	The following marking shall be applied to the plywood board on top of container with minimum size 1" letters using ink, marking, stencil, black (TT-I-559) (7510-161-0811):  1005-673-3246		
	Mount, Machinegun: AA, CALIBER .50, M63, W/E 4 each Preserved on (month-day-year) for a maximum of 180 days Gross Weight: 1,000.00 Cube: 40.055		
28	Gross Weight: 1,000.00 Cube: 40.055  Preparation instructions sheets shall be completed and placed in a waterproof envelope (MIL-B-131) (8035-282-0565), size 10" x 12" and secured to the item/container in a conspicuous location.		
	c. Deprocessing.  Prior to placing this item in service following receipt, deprocessing action in reverse of checklist must be completed.		

### Table A-24. Packaging Materials List

	qty
5315-010-6507 5315-010-6507 5315-161-8607 5510-220-6078 5510-220-6078 5550-220-6194 5530-554-8709 5530-554-8709 6850-285-8012 6850-753-4806 7510-161-0811 7920-205-3570 813, General Purpose (FF-N-105), 8D, 2¾" Long, 50 Pounds Per Carton. Nail, General Purpose (FF-N-105), 6D, 1¾" Long, 50 Pounds Per Carton. Lumber, Soft Wood (MM-L-751), 1" x 4". Lumber, Soft Wood (MM-L-751), 1" x 4". Lumber, Soft Wood (MM-L-751), 2" x 4". Plywood, Soft Wood (NN-P-530), ¾" x 48" x 96" Sheet. Solvent, Drycleaning (P-D-680), 55 Gallon Drum. Cleaning Compound Solvent (MIL-C-372) 55 Gallon Drum. Ink, Marking, Steneil, Black (TT-I-559) 1 Gallon Can. Rag, Wiping (DDD-R-30), 50 Pound Bale. Cushioning, Bound Fiber (MIL-C-7769) 24" x 72" Sheet.	/% lb. // lb. // lb. // lb. // lb. // lb. // lb. // lb. // lb. // lb. // lb. // lb. // lb. // lb. // lb. // lb. // lb. // lb. // lb. // lb. // lb. // lb. // lb. // lb. // lb. // lb. // lb. // lb. // lb. // lb. // lb. // lb. // lb. // lb. // lb. // lb. // lb. // lb. // lb. // lb. // lb. // lb. // lb. // lb. // lb. // lb. // lb. // lb. // lb. // lb. // lb. // lb. // lb. // lb. // lb. // lb. // lb. // lb. // lb. // lb. // lb. // lb. // lb. // lb. // lb. // lb. // lb. // lb. // lb. // lb. // lb. // lb. // lb. // lb. // lb. // lb. // lb. // lb. // lb. // lb. // lb. // lb. // lb. // lb. // lb. // lb. // lb. // lb. // lb. // lb. // lb. // lb. // lb. // lb. // lb. // lb. // lb. // lb. // lb. // lb. // lb. // lb. // lb. // lb. // lb. // lb. // lb. // lb. // lb. // lb. // lb. // lb. // lb. // lb. // lb. // lb. // lb. // lb. // lb. // lb. // lb. // lb. // lb. // lb. // lb. // lb. // lb. // lb. // lb. // lb. // lb. // lb. // lb. // lb. // lb. // lb. // lb. // lb. // lb. // lb. // lb. // lb. // lb. // lb. // lb. // lb. // lb. // lb. // lb. // lb. // lb. // lb. // lb. // lb. // lb. // lb. // lb. // lb. // lb. // lb. // lb. // lb. // lb. // lb. // lb. // lb. // lb. // lb. // lb. // lb. // lb. // lb. // lb. // lb. // lb. // lb. // lb. // lb. // lb. // lb. // lb. // lb. // lb. // lb. // lb. // lb. // lb. // lb. // lb. // lb. // lb. // lb. // lb. // lb. // lb. // lb. // lb. // lb. // lb. // lb. // lb. // lb. // lb. // lb. // lb. // lb. // lb. // lb. // lb. // lb. // lb. // lb. // lb. // lb. // lb. // lb. // lb. // lb. // lb. // lb. // lb. // lb. // lb. // lb. // lb. // lb. // lb. // lb. // lb. // lb. // lb. // lb. // lb. // lb. // lb. // lb. // lb. // lb. // lb. // lb. // lb. // lb. // lb. // lb. // lb. // lb. // lb. // lb. // lb. // lb. // lb. // lb. // lb. // lb. // lb. // lb. // lb. // lb. // lb. // lb. // lb. // lb. // lb. // lb. // lb. // lb. // lb. // lb. // lb. // lb. // lb. // lb. // lb. // lb. // lb. // lb. // lb. // lb. // lb. // lb. // lb. // lb. // lb. // lb. // lb. // lb. // lb. // lb. // lb. // lb. // lb. // lb. //

### APPENDIX A-24

	FSN ITEM DESCRIPTION		
[	1005-673-3246 Mount, Machinegun: AA, Caliber .50 M63, W/E.		
PRE	SERVED: (Month) (Day) (Year)		
	SERVED FOR A MAXIMUM OF 180 DAYS		
NOT	E: Function: Relates to instructions to be accomplished in preparation of the equipment	for shipn	nent.
	Mech: For initials of mechanic or responsible processing personnel to indicate completed.	function	has beer
]	Insp: For initials of inspector certifying that function has been completed as indicate or processing personnel.	ed by the	mechanio
Step	Function	Mech	Insp
	a. Unit Responsibility.		
1	Assure that mount is in operating condition.		
2	Deliver mount to designated processing site.	ı	
3	Unit Commander or representative will remain with mounts until acceptance by responsible preservation site personnel.		
	b. Cleaning, Preservation, Packaging, Packing and Marking.		
1	Disassemble mount as necessary in preparation for cleaning.		
2	Clean all exposed unpainted or finished surfaces of metal parts with cleaning rags (DDD-R-30) (7920-205-3570) saturated with solvent cleaning compound (MIL-C-372) (6850-753-4806).		
3	Further cleaning of metal parts shall be accomplished by complete immersion in drycleaning solvent (P-D-680) (6850-285-8012) accompanied by scrubbing and agitation or with a solvent saturated cleaning rag (DDD-R-30) (7920-205-3570).		
4	Rinse parts with clean drycleaning solvent (P-D-680) (6850-285-8012).		
5	Drain and dry cleaned parts with dry compressed air or with wiping rag (DDD-R-30) (7920-205-3570). All cleaned parts shall be dried prior to preservation application.		
6	Apply general purpose lubricating oil (VV-L-800) (9150-281-2007) to all unpainted surfaces by any applicable procedure. Excess oil shall be drained prior to packaging.		
7	Reassemble mount with the exception of the leg assemblies and ammunition tray holder.		
8	Fold mount in a position to obtain the minimum cube.		
9	Wrap mount with a piece of volatile paper (M1L-P-3420) (8135-985-7242) 36" x 72".		
10	Alternate two (2) leg assemblies and wrap together with a piece of volatile paper (M1L-P-3420) (8135-985-7242), 24" x 36" (2 pcs. required).		
11	Wrap ammunition tray holder with a piece of volatile paper (MIL-P-3420) (8135-985-7242) 24" x 36".		
12	Assemble shipping container, 33¼" x 22" x 16½" (see Figure A-24-1) utilizing 6D (FF-N-105) (5315-161-8607), and 8D (FF-N-105) (5315-010-6507) nails.		
13	- Commence of the bottom		
14	11 11 11 11		

## WMW5W3:SURVIVALEBOOKS.COM

Step	Function	Mech	Insp
15	Place a 33" x 22" piece of cushioning (M1L-C-7769) (8135-132-9568) on top of leg assemblies.		
16	Place wrapped mount on top of cushioning.		
17	Place wrapped ammunition tray holder in void beside Mount.		
18	Place a 33" x 22" piece of cushioning (MIL-C-7769) (8135-132-9568) on top of mount.		
19	Fold Base and Elevation Cover, Bearing Cover, Elevator Bottom Cover and Elevator Top Cover and place in container.		
20	Secure lid with 8D nails (FF-N-105) (5315-010-6507).		
21	The following marking shall be applied to each unit container with ink, marking, stencil, black (TT-I-559) (7510-161-0811): 1005-673-3246		
	Mount, Machinegun: AA, Caliber .50, M63, W/E 1 each		
İ	Preserved on (month-day-year) for a maximum of 180 days		
	Gross Weight: 230 Cube: 8.873		
22	Assemble a skid, 47" x 36%" (see Figure A-24-2) with 8D nails (FF-N-105) (5315-010-6507).		
23	Place four (4) unit containers on skid.	Í	
24	Place a 47" x 36", x ", plywood board (NN-P-530) (5530-618-6958) on top of containers.		
25	Apply four (4) steel strapping bands (QQ-S-781) (8135-283-0669) 2 lengthwise, size ¾" x 180" (2 required) and 2 girthwise size ¾" x 140" (2 required).		
26	Secure strapping with seals (8135–239–5293), 4 required.		
27	The following marking shall be applied to the plywood board on top of container with minimum size 1" letters using ink, marking, stencil, black (TT-I-559)		
	(7510–161–0811): 1005–673–3246		
	Mount, Machinegun: AA, CALIBER .50, M63, W/E 4 each	į	
	Preserved on (month-day-year) for a maximum of 180 days Gross Weight: 1,000.00 Cube: 40.055		
28	Preparation instructions sheets shall be completed and placed in a waterproof envelope (MIL-B-131) (8035-282-0565), size 10" x 12" and secured to the item/container in a conspicuous location.		
	c. Deprocessing.		
	Prior to placing this item in service following receipt, deprocessing action in reverse of checklist must be completed.		

### Table A-24. Packaging Materials List

F8N	Item description	Unit of use qty
5315-010-6507 *5315-010-6507 5315-161-8607 5510-220-6078 *5510-220-6194 5530-554-8709 *5530-618-6958 6850-285-8012 6850-753-4806 7510-161-0811 7920-205-3570 8135-132-9568	Nail, General Purpose (FF-N-105), 8D, 2¾" Long, 50 Pounds Per Carton Nail, General Purpose (FF-N-105), 8D, 2¾" Long, 50 Pounds Per Carton Nail, General Purpose (FF-N-105), 6D, 1¾" Long, 50 Pounds Per Carton Lumber, Soft Wood (MM-L-751), 1" x 4" Lumber, Soft Wood (MM-L-751), 1" x 4" Lumber, Soft Wood (MM-L-751), 2" x 4" Plywood, Soft Wood (MN-P-530), ¾" x 48" x 96" Sheet Plywood, Soft Wood (NN-P-530), ½" x 48" x 96" Sheet Solvent, Drycleaning (P-D-680), 55 Gallon Drum Cleaning Compound Solvent (MIL-C-372) 55 Gallon Drum Ink, Marking, Stencil, Black (TT-I-559) 1 Gallon Can Rag, Wiping (DDD-R-30), 50 Pound Bale Cushioning, Bound Fiber (MIL-C-7769) 24" x 72" Sheet	/% lb. // lb. // lb. // lb. // lb. // lb. // lb. // lb. // lb. // lb. // lb. // lb. // lb. // lb. // lb. // lb. // lb. // lb. // lb. // lb. // lb. // lb. // lb. // lb. // lb. // lb. // lb. // lb. // lb. // lb. // lb. // lb. // lb. // lb. // lb. // lb. // lb. // lb. // lb. // lb. // lb. // lb. // lb. // lb. // lb. // lb. // lb. // lb. // lb. // lb. // lb. // lb. // lb. // lb. // lb. // lb. // lb. // lb. // lb. // lb. // lb. // lb. // lb. // lb. // lb. // lb. // lb. // lb. // lb. // lb. // lb. // lb. // lb. // lb. // lb. // lb. // lb. // lb. // lb. // lb. // lb. // lb. // lb. // lb. // lb. // lb. // lb. // lb. // lb. // lb. // lb. // lb. // lb. // lb. // lb. // lb. // lb. // lb. // lb. // lb. // lb. // lb. // lb. // lb. // lb. // lb. // lb. // lb. // lb. // lb. // lb. // lb. // lb. // lb. // lb. // lb. // lb. // lb. // lb. // lb. // lb. // lb. // lb. // lb. // lb. // lb. // lb. // lb. // lb. // lb. // lb. // lb. // lb. // lb. // lb. // lb. // lb. // lb. // lb. // lb. // lb. // lb. // lb. // lb. // lb. // lb. // lb. // lb. // lb. // lb. // lb. // lb. // lb. // lb. // lb. // lb. // lb. // lb. // lb. // lb. // lb. // lb. // lb. // lb. // lb. // lb. // lb. // lb. // lb. // lb. // lb. // lb. // lb. // lb. // lb. // lb. // lb. // lb. // lb. // lb. // lb. // lb. // lb. // lb. // lb. // lb. // lb. // lb. // lb. // lb. // lb. // lb. // lb. // lb. // lb. // lb. // lb. // lb. // lb. // lb. // lb. // lb. // lb. // lb. // lb. // lb. // lb. // lb. // lb. // lb. // lb. // lb. // lb. // lb. // lb. // lb. // lb. // lb. // lb. // lb. // lb. // lb. // lb. // lb. // lb. // lb. // lb. // lb. // lb. // lb. // lb. // lb. // lb. // lb. // lb. // lb. // lb. // lb. // lb. // lb. // lb. // lb. // lb. // lb. // lb. // lb. // lb. // lb. // lb. // lb. // lb. // lb. // lb. // lb. // lb. // lb. // lb. // lb. // lb. // lb. // lb. // lb. // lb. // lb. // lb. // lb. // lb. // lb. // lb. // lb. // lb. // lb. // lb. // lb. // lb. // lb. // lb. // lb. // lb. // lb. // lb. // lb. // lb. // lb. // lb. // lb. // lb. // lb. // lb. // lb. // lb. // lb. //

Table A-24. Packaging Materials List—Continued

FSN	Item description	Unit of use qty
*8135-239-5293 *8135-282-0565 *8135-283-0669 8135-985-7242 9150-281-2007 9310-160-7858	Seal, Strapping, Closed Type W/O Ears, ¾′′, 1.7812 x 0.8075 Wide, 5,000 Per Box	54 ft. 11¾ ft.

<sup>\*</sup>Material requirements for 4 mounts.

#### Bill of Materials

Name	Qty req'd	Material	Dimensions	FSN
Ends	2 2 1 1 4 4	Plywood Plywood Plywood Wood Wood	36¼'' x 23½'' x ¾'' 36¼'' x 23½'' x ¾''	5530-554-8709 5530-554-8709

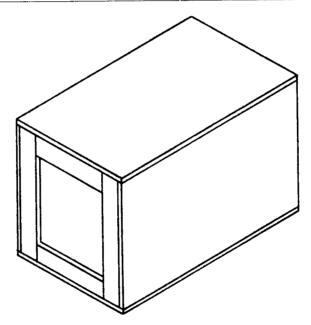


Figure A-24-1. Shipping Container

Name	Qty req'd	Material	Dimensions	FSN
Stringers  Deck board  Frame members  Top	3 1 3 1	Plywood Wood		5510-220-6194 5530-618-6598 5510-220-6078 5530-618-6598

<sup>\*\*</sup>These items will be required in addition to the packaging materials listed above and will be used as needed.

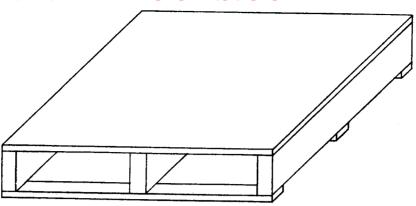


Figure A-24-2. Shipping Pallet.

### APPENDIX A-25

	FSN ITEM DESCRIPTION  1005-673-7955 Pistol, Cal45, M1911, W/E.		
PRE	SERVED: (Month) (Day) (Year)		
PRE NOT	SERVED FOR A MAXIMUM OF 180 DAYS		
1102	Function: Relates to instructions to be accomplished in preparation of the equipment	for shipn	nent.
	Mech: For initials of mechanic or responsible processing personnel to indicate	function	has been
-	completed. Insp: For initials of inspector certifying that function has been completed as indicat	ad by the	mechanic
•	Insp: For initials of inspector certifying that function has been completed as indicat or processing personnel.	ed by the	meename
Step	Function	Mech	Insp
	a. Unit Responsibility.		
1	Assure that weapon is in good operating condition.		
<b>2</b>	Certify that weapon, magazines and containers are free of ammunition and explosives.		
3	As directed, weapon, complete with tools and equipment will be delivered to desig-		
4	nated processing site. Unit Commander, or representative, will remain with equipment until acceptance by		
-1	responsible preservation site personnel.		
	b. Cleaning, Preservation, Packaging, Packing and Marking.		
	WARNING		
	Before cleaning and packaging, BE SURE WEAPON IS CLEAR. Do		•
	not actuate trigger until weapon has been cleared. Inspect chamber to		
	insure that it is empty and check to see that no ammunition is in position to be introduced. Avoid having live ammunition in vicinity of work		
	area.		
1	Disassemble weapon, as necessary, to accomplish thorough cleaning.		
2	Clean barrel bore, chamber, and any parts having heavy contaminants with a metallic		
	brush (1005-550-4036) saturated with solvent, cleaning compound (MIL-C-372) (6850-753-4806). Use rod furnished as "special tools."		
3	Remove cleaner from bore and chamber using swabs, small arms, size $2\frac{1}{2}$ x $2\frac{1}{2}$		
	(1005-288-3565).		
4	Further cleaning of all surfaces shall be accomplished by complete immersion in, or		
	by wiping with rags (DDD-R-30) (7920-205-3570) saturated with solvent, (P-D-680) (6850-285-8012) accompanied by scrubbing and agitation.		
5	Position parts to allow complete drainage.		
6	Rinse parts in clean solvent (P-D-680) (6850-285-8012) to remove residues.		
7	Drain and dry with compressed air, or wipe with rags (DDD-R-30) (7920-205-3570).		
8	Cleaning of canvas, webbing, synthetic materials and wood, shall be by any process which will accomplish thorough cleaning without damage to the item(s). Clean by		
	brushing, wiping, etc.		
9	Reassemble weapon.		
10	Metallic surfaces of weapons shall be coated with corrosion preventative compound (VV-I-800) (9150-281-2007) applied by dipping.		

Step	Function	Mech	Insp
11	Drain excess oil from weapon changing draining position, as necessary, to accomplish thorough drainage.		<u> </u>
12	Wrap pistol with a 12" x 18" piece of paper, volatile (MIL-P-3420) (8135-985-7242).		
13	Place each wrapped pistol in a 10" x 12" bag (MIL-B-131) (8135-282-0565).		
14	Close bag by heat sealing.		
15	Place sealed bag in unit fiberboard box (PPP-F-320) (8135-132-9067) size, 10½" x 6" x 3½".		
16	Clean magazines by immersion and agitation in solvent (P-D-680) (6850-285-8012).		
17	Dry magazines with compressed air, or by wiping with rags (DDD-R-30) (7920–205-3570).		
18	Overwrap magazine with paper, volatile (MIL-P-3420) (8135-985-7242) size, 6" x 9".		
19	Clean holster by wiping with rags (DDD-R-30) (7920-205-3570), or by using compressed air.		
20	Dry holster by wiping with rags (DDD-R-30) (7920-205-3570).		
21	Wrap all straps and thongs around body of holster.		
$\begin{bmatrix} 22 \\ 23 \end{bmatrix}$	Wrap holster with barrier material (MIL-B-121) (8135-226-3124) size, 12" x 16". Secure wrap with tape (PPP-T-60) (8135-890-9873) 2" x 4" (3 pieces required).		
24	Place wrapped magazine and holster in the unit container, see Step 16.		
25	Fill void space of unit container with cushioning material (PPP-C-843) (8135-855-6969) size, 12" x 12".		
26	Seal center seams of container with tape (PPP-T-60) (8135-890-9873) size 2" x 13" (2 required).		
27	The following marking shall be applied to each unit container with ink, marking, stencil, black (TT-I-559) (7510-161-0811): 1005-673-7955		
	Pistol, Cal45, M1911, W/E 1 Each		
	Preserved on (month-day-year) for a maximum of 180 days		
	Gross weight: 4.00 Cube: .166		
28	Assemble cleated plywood shipping container, size 33¼" x 26½" x 24¾" in accordance with Figure A-25 using 8D nails (FF-N-105) (5315-010-6507), 10D nails (FF-N-105) (5315-010-6509), and 6D nails (FF-N-105) (5315-161-8607).		
29	Place 72 unit packaged weapons W/E, in a shipping container (Figure A-25).		
30	Close shipping container with 8D nails (FF-N-105) (5315-010-6507).		
31	Secure shipping container with steel strapping (QQ-S-781) (8135-283-0669) ¾" x 114" long (3 pieces required).		
32	Secure strapping with seals (8135–239–5293) (3 required).		
33	The following marking shall be applied each to shipping container with minimum size 1" letters using ink, marking, stencil, black (TT-I-559) (7510-161-0811): 1005-673-7955 Pistol, Cal45, M1911, W/E		
	72 Each Preserved on (month-day-year) for a maximum of 180 days		
	Gross weight: 385.00 Cube: 16.58		
34	Preparation instructions sheets shall be completed and placed in a waterproof envelope (MIL-B-131) (8135-282-0565) 10" x 12" secured to the item/container in a conspicuous location.		
	c. Deprocessing.		
	c. Deprocessing.  Prior to placing the item in service following receipt, deprocessing action, in reverse of checklist must be completed.		

Table A-25. Packaging Materials List

FSN	Item description	Unit of use qt
1005-288-3565	Swab, Small Arms Cleaning, 2½" x 2½" 1,000 Per Package	10 ea.
*1005-550-4036	Brush, Cleaning	1 ea.
**5315-010-6507	Nail, General Purpose (FF-N-105), 8D, 2%" Long, 50 Pounds Per Carton.	½ lb.
**5315-010-6509	Nail, General Purpose (FF-N-105), 10D, 2%" long, 80 pounds per carton	
**5315-161-8607	Nail, General Purpose (FF-N-105) 6D, 1%" long, 50 pounds per carton	
**5510-220-6078	Lumber, Soft Wood (MM-L-751), 1" x 4"	
**5510-220-6214	Lumber, Soft Wood (MM-L-751), 3" x 4"	4¾ bf.
**5530-554-8709	Plywood, Soft Wood (NN-P-530) 3/4" x 48" x 96" sheet	35¼ sf.
6850-285-8012	Solvent, Dry Cleaning (P-D-680) 55 Gallon Drum	1 pt.
6850-753-4806	Cleaning Compound Solvent (MIL-C-372) 55 Gallon Drum	
7510-161-0811	Ink, Marking, Stencil, Black (TT-I-559) 1 Gallon Can	
7920-205-3570	Rag, Wiping (DDD-R-30), 50 Pound Bale	(***)
8135-132-9067	Fiberboard, Corrugated (PPP-F-320) 48" x 96" Sheet	$2\frac{1}{2}$ sf.
8135-226-3124	Barrier Material, Greaseproof Waterproof Flexible (MIL-B-121) 36" x 200 yard roll	1/4 yd.
**8135-239-5293	Seal, Strapping, Closed Type W/O Ears, ¾'', 1.7812 x 0.8075 Wide 5000 Per Box	3 ea.
8135-282-0565	Barrier Material, Water-Vaporproofed, Flexible (MIL-B-131), 36" x 200 Yard Roll.	½ yd.
**8135-282-0565	Barrier Materiel Water-vaporproofed, Flexible (MIL-B-131) 36" x 200 Yard Roll	
**8135-283-0669	Strapping, Steel, Nailless QQ-S-781) ¾" x 0.023" 100 Pound Coil	38 ft.
8135-855-6969	Cushioning Material, Cellulosic (PPP-C-843), 34" x 24" x 167 Foot Package	
8135-890-9873	Pressure Sensitive Tape (PPP-T-60) 2" x 60 Yard Roll	
8135-985-7242	Paper, Volatile, Packaging (MIL-P-3420), 36" x 100 Foot Roll	
9150-281-2007	Corrosion, Preventative Compound, Lubricating Oil, General Purpose (VV-L-800), 55 Gallon Drum.	1 pt.
9310-160-7858	Board, Stencil, UU-S-625 100 sh	(***)

<sup>\*</sup>Material requirements for 20 pistols W/E.

		But of materia	// W	
Name	No. req'd	Material	Dimensions	FSN
End	2 2 1 1 4 4 2	PlywoodPlywoodPlywood		5530-554-8709 5530-554-8709 5530-554-8709 5530-554-8709 5510-220-6078 5510-220-6078 5510-220-6214
			'	

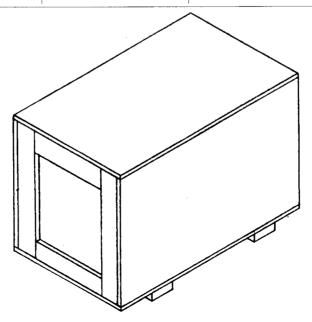


Figure A-25. Shipping Container.

<sup>\*\*</sup>Material requirements for 72 pistols W/E.

<sup>\*\*\*</sup>These items will be required in addition to the packaging materials listed above and will be used as needed.

### APPENDIX A-26

	FSN ITEM DESCRIPTION		
	☐ 1005-674-1309 Rifle, Caliber .30 Automatic Browning M1918, A2, W/E.		
PRE	SERVED: (Month) (Day) (Year)		
PRE NOT	SERVED FOR A MAXIMUM OF 180 DAYS		
	Function: Relates to instructions to be accomplished in preparation of the equipment Mech: For initials of mechanic or responsible processing personnel to indicate completed.	function	has been
	Insp: For initials of inspector certifying that function has been completed as indicat or processing personnel.	ed by the	mechanio
Step	Function	Mech	Insp
	a. Unit Responsibility.	ı	
1	Assure that the weapon is in operating condition prior to movement to processing site.		
$\begin{bmatrix} 2 \\ 3 \end{bmatrix}$	Certify that weapon, magazine and container are free of ammunition.  Deliver weapon, complete with tools and equipment, to designated processing site.		
4	Unit Commander or representative will remain with weapons until acceptance by responsible preservation site personnel.		
	b. Cleaning, Preservation, Packaging, Packing and Marking.		
	WARNING		
	Before cleaning and packaging, BE SURE WEAPON IS CLEAR. Do not actuate trigger until weapon has been cleared. Inspect chamber to insure that it is empty and check to see that no ammunition is in position to be introduced. Avoid having live ammunition in vicinity of work area.		
1	Disassemble weapon, as necessary, in preparation for cleaning. Remove bipod assembly and flash hider.		
2	Clean exterior surfaces of metal parts with a cleaning rag (DDD-R-30) (7920-205-3570), saturated with solvent cleaning compound (MIL-C-372) (6850-753-4806).		
3	Clean barrel bore, chamber and heavy contaminants of exterior metal surfaces with snug fitting bristle brushes, (1005-556-4174) and (1005-690-8441), saturated with solvent cleaning compound (MIL-C-372) (6850-753-4806). Use rod furnished as "special tools".		
4	Further cleaning of parts shall be accomplished by complete immersion in drycleaning solvent (P-D-680) (6850-285-8012), accompanied by scrubbing and agitation or with a solvent saturated wiping rag (DDD-R-30) (7920-205-3570).		
5	Rinse parts with clean dry-cleaning solvent (P-D-680) (6850-285-8012).		
6	Drain and dry cleaned parts with dry compressed air or with wiping rags (DDD-R-30) (7920-205-3570). The barrel bore and chamber shall be dried with cleaning swabs, (1005-288-3565). All cleaned surfaces shall be dried prior to preservative		
7	application.  Apply general purpose lubricating oil (VV-L-800) (9150-281-2007), to all metallic surfaces by any applicable procedure. Excess oil shall be drained prior to packaging		

## Windsalv36SURVIVALEBOOKS.COM

Step	Function	Mech	Insp
8	Reassemble weapon except for bipod assembly and flash hider.		
9	Insert a VCI treated bore tube (1005-336-0225), into bore of barrel bending protruding portion over the muzzle end.		
10	Wrap weapon with a piece of volatile paper. (MIL-P-3420) (8135-985-7242) 18" x 50".		
11	Fold sling (item 28, table A-26-2) and wrap in volatile paper (MIL-P-3420) (8135–985-7242) $8'' \times 12''$ .		
12	Insert wrapped sling and weapon minus bipod assembly and flash hider into a barrier bag (MIL-B-131) (8135-282-0565) 12" x 50".		
13	Close bag by heat sealing.		
14	Wrap bagged weapon with cushioning material (PPP-C-843) (8135-855-6969) 20" x 50".		
15	Secure wrap in place with pressure sensitive tape (PPP-T-60) (8135-890-9873)  2" x 6" (4 pieces required).		
16	Wrap Bipod Assembly with a piece of volatile paper (MIL-P-3420) (8135-985-7242)  18" x 18".  Wrap Flock Hiden with a piece of volatile paper (MIL P 2420) (8135-985-7242)		
17 18	Wrap Flash Hider with a piece of volatile paper (MIL-P-3420) (8135-985-7242) 6" x 6".  Insert wrapped Bipod Assembly and Flash Hider in a barrier bag (MIL-B-131)		
19	(8135–282–0565) 8" x 16".  Close bag by heat sealing.		
20	Position two (2) cushioned weapon with sling in a corrugated fiberboard box, (PPP-		
20 21	F-320) (8135-132-9067) 48" x 13" x 8". Position two (2) bagged Bipod Assembly with Flash Hider into container.		
22	Clean, dry, preserve and package basic issue items in accordance with table A-26-2 and as specified herein.		
23	Wrap items 1 through 10 (table A-26-2) in volatile paper (MIL-P-3420) (8135-985-7242) 6" x 18".		
24	Place wrapped items 1 through 10 (table A-26-2) in a barrier bag (MIL-B-131) (8135-282-0565) 4" x 18".		
25	Close bag by heat sealing.		
26	Fold items 13 and 14 (table A-26-2).		
27	Place folded items 13 and 14 (table A-26-2) in a barrier bag (MIL-B-131) (8135-282-0565) 6" x 6".		
28 ·	Close bag by heat sealing.		
29	Place items 15 through 17 (table A-26-2) in a barrier bag (MIL-B-131 (8135-282-0565) 4" x 6".		
30	Close bag by heat sealing.  When items 18 through 20 (table A 26 2) in relatile money (MIL P 2420) (8125)		
31	Wrap items 18 through 20 (table A-26-2) in volatile paper (MIL-P-3420) (8135-985-7242) 6" x 9".		
32	Place wrapped items 18 through 20 (table A-26-2) in a barrier bag (MIL-B-131) (8135-282-0565) 2½" x 10".		
$\frac{33}{34}$	Close bag by heat sealing. Line a corrupted fibrihand box (PPP F 220) (\$125, 122, 9067) 27/1/ x 7// x 21/1/		
	Line a corrugated fiberboard box (PPP-F-320) (8135-132-9067) 27'%' x 7'' x 2\''', with volatile paper (MIL-P-3420) (8135-985-7242) 20'' x 36''.		
35 36	Place item 21 (table A-26-2) in lined box and fold volatile paper (MIL-P-3420) (8135-985-7242) over item.		
36 37	Close box with pressure sensitive tape (PPP-T-60) (8135-890-9873) 2" x 30" (2 pieces required).  Place boxed item 20 (table A 26, 2) in a harrion box (MIL B 131) (8135-382, 0565)		
37	Place boxed item 20 (table A-26-2) in a barrier bag. (MIL-B-131)(8135-282-0565)  12" x 32".		
$\frac{38}{39}$	Close bag by heat sealing.  Basic issue items cleaned dried preserved and peelroged as stated above and in		
บฮ	Basic issue items cleaned, dried, preserved and packaged as stated above and in table A-26-2 shall be placed in the box with the weapon. (1 set per weapon).		

Step	Function	Mech	Insp
40	Close box and seal with pressure sensitive tape (PPP-T-60) (8135-890-9873),		
41	2" x 50" (2 pieces required).  The following marking shall be applied to each unit container with ink, marking, stencil, black (TT-I-559) (7510-161-0811).  1005-674-1309		
	Rifle, Caliber .30, Automatic: Browning M1918A2, W/E		
	2 Ea		
	Preserved on (month-day-year) for a maximum of 180 days Gross Weight: 80.00 Cube: 3.241		
42	Assemble shipping container, 49" x 43" x 28" (see figure A-26), utilizing 6D (FF-N-105) (5315-161-8607), 8D (FF-N-105) (5315-010-6507) and 16D (FF-N-105) (5315-010-6511) nails.		
43	Pack 10 rifle boxes as unit packaged above in assembled shipping container.		
44	Secure lid with 8D nails (FF-N-105) (5315-010-6507).		
45	Apply strapping (QQ-S-781) (8135-283-0669) 3/" x 160" (3 pieces required).		
46	Secure strapping with seals (8135–239–5293) (3 required).		
47	The following marking shall be applied to each shipping container with minimum size 1" letters using ink, marking, stencil, black (TT-I-559) (7510-161-0811). 1005-674-1309		
	Rifle, Caliber .30, Automatic: Browning		
	M1918A2, W/E		
	20 Ea		
	Preserved on (month-day-year) for a maximum of 180 days Gross Weight: 940.00 Cube: 44.337		
48	Preparation instructions sheets shall be completed and placed in a waterproof envelope (MIL-B-131) (8135-282-0565), size 10" x 12" and secured to the item/container in a conspicuous location.		
	c. Deprocessing.  Prior to placing this item in service, following receipt, deprocessing action will be in reverse of check list above.		

Table A-26-1. Packaging Materials List

FSN	Item description	Unit of use qty
		9
1005 - 288 - 3565	Swab, Small Arms Cleaning, $2\frac{1}{2}$ " x $2\frac{1}{2}$ ", 1,000 per package	3 ea.
1005-336-0225	Tube, Bore, VCI Treated .19 O.D. x 28½"	1 ea.
*1005-556-4174	Brush, Cleaning, Small Arms: Bore	1 ea.
*1005-690-8441	Brush, Cleaning, Small Arms: Chamber	1 ea.
*5315-010-6507	Nail, General Purpose (FF-N-105) 8D 2%'' LG., 50 pound carton	1 lb.
*5315-010-6511	Nail, General Purpose (FF-N-105) 16D 3¼" LG., 50 pound carton	⅓ lb.
*5315-161-8607	Nail, General Purpose (FF-N-105) 6D 1%" LG., 50 pound carton	½ lb.
*5510-220-6078	Lumber, Soft Wood (MM-L-751) 1" x 4"	
*5510-220-6226	Lumber, Soft Wood, 4 x 4 (MM-L-751)	
*5530-554-8709	Plywood, Soft Wood (NN-P-530) 34" x 48" x 96" sheet	69 sf.
6850-285-8012	Solvent, Dry Cleaning (P-D-680) 55 gallon drum	1 pt.
6850-753-4806	Cleaning Compound Solvent (MIL-C-372) 55 gallon drum	1 pt.
7510-161-0811	Ink, Marking, Stencil, Black (TT-I-559) 1 gallon can	(***)
7920-205-3570	Rag, Wiping (DDD-R-30) 50 pound bale	(***)
**8135-132-9067	Fiberboard, Corrugated (PPP-F-320) 48" x 96" sheet	18½ sf.
8135-132-9067	Fiberboard, Corrugated (PPP-F-320) 48" x 96" sheet	4¾ sf.
*8135-239-5293	Seal, Strapping, Closed Type W/O Ears 34", 1.7812 x 0.8075 wide, 5,000 per box	3 ea.
8135-282-0565	Barrier Material, Water-Vaporproofed, Flexible (MIL-B-131) 36" x 200 yard roll	2½ yd.
*8135-282-0565	Barrier Material, Water-Vaporproofed Flexible (MIL-B-131) 36" x 200 yard roll	½ yd.

### SURVIVALEBOOKS.COM

Table A-26.-1. Packaging Materials List-Continued

FSN	Item description	Unit of use qty
*8135-283-0669	Strapping Steel, Nailless (QQ-S-781) 34" x 0.023", 100 pound coil	40 ft.
8135-855-6969	Cushioning Material, Cellulosic (PPP-C-843) ¾" x 24" x 167 foot package	3½ ft.
**8135-890-9873	Pressure Sensitive Tape (PPP-T-60) 2" x 60 yard roll	2¾ yd.
8135-890-9873	Pressure Sensitive Tape (PPP-T-60) 2" x 60 yard roll	1 1 2
8135-985-7242	Paper, Volatile, Packaging 36" x 100 (MIL-P-3420) 36" x 100 foot roll	6 ft.
9150-281-2007	Corrosion, Preventative Compound Lubricating Oil, General Purpose (VV-L-800) 55 gallon drum.	1 pt.
9310-160-7858	Board, Stencil (UU-S-625) 100 sh.	(***)

Table A-26-2. Preservation for Basic Issue Items

Item No.	Nomenclature	Qty req'd	Clean- ing	Drying	Preservative	Container	Container size	Con- tainer class	Mech	Insp
1	Extractor	1	C-3	D-1						
2	Pin, Firing	1	C-3	D-1						
3	Pin: retaining, gas cylinder tube	1	C-3	D-1						ĺ
4	Pin, Retaining, Trigger Guard	1	C-3	D-1						
5	Pin, Straight, Headless	2	C-3	D-1						
6	Spring: change and stop lever	1	C-3	D-1						ł
7	Spring, Extractor	1	C-3	D-1						
8	Spring, Helical, Compression	1	C-3	D-1		i				
9	Spring, Helical, Compression	1	C-3	D-1					1	
10	Spring, Sear	1	C-3	D-1						
11	Cover: front sight	1	C-3	D-1	P-18 5" x 5".		3'' x 5''			
12	Extractor Ruptured Cartridge Case	1	C-3	D-1	P-18 3" x 5".	Bag	2½" x 6"	E		
13	Bag: Canvas, spare parts	1	C-1							
14	Case, Small Arms Cleaning Rod	1	C-1						•	
15	Brush, Cleaning, Small Arms: Bore	1	C-1							
16	Brush, Cleaning, Small Arms: M6 Chamber.	1	C-1							
17	Brush Set Cleaning, Small Arms: Chamber.	1	C-1							
18	Handle Assembly: cleaning rod	1	C-3	D-1						
19	Rod Section, Cleaning, Small Arms	5	C-3	D-1						
20	Swab Holder Section, Small Arms Cleaning Rod.	1	C-3	D-1						
21	Magazine, Cartridge	20	C-3	D-1						
22	Cap: Magazine	19	C-1			Bag	8" x 14"	E	į	
23	Envelope	1	C-1	1 1			4" x 6"	E		
24	Filler: magazine	1	C-3	D-1	P-18 9" x 9".	Bag	6" x 6"	E		
25	Handle: carrying	1	C-3	D-1	P-18 12''x12''.		6" x 10"	E		
26	Reamer Assembly, Gas Cylinder Cleaner.	1	C-3	D-1	P-18 4" x 4".		3′′ x 5′′	E		
27	Wrench, Combination	1	C-3	D-1	P-18 6" x 6".	Bag	4'' x 6''	Е		
28	Sling, Small Arms	1	C-1		• •• •					

<sup>\*</sup>Material requirements for 20 each rifles.

\*\*Material requirements for 2 rifles.

\*\*These items will be required in addition to the packaging materials listed above and will be used as needed.

#### EXPLANATION OF CODES

- C-1 Any applicable method not injurious to the item. Normally accomplished by wiping with a dry rag (DDD-R-30) (7920-205-3570).
- C-3 Wipe or scrub item with a rag (DDD-R-30) (7920-205-3570) saturated with dry cleaning solvent (P-D-680) (6850-285-8012), or dip in solvent and brush clean.
- D-1 Wipe with clean rag (DDD-R-30) (7920-205-3570) to insure removal of solvent.
- P-9 Apply a light coat of corrosion preventative compound, lubricating oil, general purpose (VV-L-800) (9150-281-2007) by dipping or brushing.
- P-18 Wrap item with paper volatile corrosion inhibitor (MIL-P-3420) (8135-985-7242). Place dull side of material to the inside and foil side to outside.
- P-19 Apply a light coat of corrosion preventative compound (MIL-C-16173) (8030-526-1604) by dipping or brushing. Allow to dry before handling.

#### NOTE

#### CONTAINERS:

E-Bag-Fabricated from (MIL-B-131) (8135-282-0565).

Box—Fabricated from (PPP-F-320) (8135-132-9067).

Bag closure—Heat seal

Box closure—RSC Cartons: Seal the center seams of top and bottom with tape (PPP-T-60) (8135-890-9873). OPF Cartons: Seal the top center seam with tape (PPP-T-60) (8135-890-9873).

Name	No. Req'd	Material	Dimensions	FSN
Ends	2 2 1 1 3 4 4		43" x 28" x ¾"	5530-554-8709 5530-554-8709 5530-554-8709 5530-554-8709 5510-220-6226 5510-220-6078 5510-220-6078

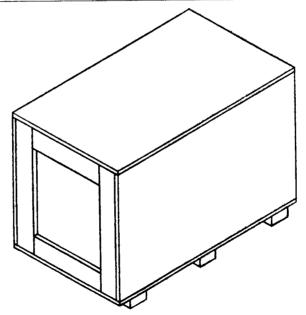


Figure A-26. Shipping Container

### APPENDIX A-27

	FSN ITEM DESCRIPTION		<u></u>
[	□ 1005-674-1425 Rifle, Caliber .30, M1, W/E.		
PRE	SERVED:	-	
	SERVED FOR A MAXIMUM OF 180 DAYS  (Month) (Day) (Year)		
]	Function: Relates to instructions to be accomplished in preparation of the equipment Mech:  For initials of mechanic or responsible processing personnel to indicate to completed.  Insp:  For initials of inspector certifying that function has been completed as indicate or processing personnel.	function	has bee
Step	Function	Mech	Insp
	a. Unit Responsibility.		
1	Assure that weapon is in operating condition prior to movement to processing site.		
2	Certify that weapon and containers are free of ammunition.		
3	Deliver weapon, complete with tools and equipment, to designated processing site.  Unit commander or representative will remain with weapons until acceptance by		
4	responsible preservation site personnel.		
	b. Cleaning, Preservation, Packaging, Packing and Marking.		
	WARNING		
	Before cleaning and packaging, BE SURE WEAPON IS CLEAR. Do not actuate trigger until weapon has been cleared. Inspect chamber to insure that it is empty and check to see that no ammunition is in position to be introduced. Avoid having live ammunition in vicinity of work area.		
1	Disassemble weapon as necessary in preparation for cleaning.		
2	Clean exterior surfaces of metal parts with cleaning rags (DDD-R-30) (7920-205-3570), saturated with solvent cleaning compound (M1L-C-372) (6850-753-4806).		
3	Clean barrel bore, chamber and heavy contaminants of exterior metal surfaces with snug fitting bristle brushes (1005–556–4174 and 1005–690–8441), saturated with solvent cleaning compound (MIL-C-372) (6850–753–4806). Use rod furnished as "special tools".		
4	Further cleaning of parts shall be accomplished by complete immersion in drycleaning solvent (P-D-680) (6850-285-8012), accompanied by scrubbing and agitation or with a solvent-saturated cleaning rag (DDD-R-30) (7920-205-3570).		
5	Rinse parts with clean drycleaning solvent (P-D-680) (6850-285-8012).		
6	Drain and dry clean parts with dry compressed air or with wiping rags (DDD-R-30) (7920-205-3570). The barrel bore and chamber shall be dried with cleaning swabs (1005-288-3565). All cleaned surfaces shall be dried prior to preservation application.		
7	Apply general purpose lubricating oil (VV-L-800) (9150-281-2007), to all metallic surfaces by any applicable procedure. Excess oil shall be drained prior to packaging.		
8	Reassemble weapon.		
9	Insert a VCI treated bore tube (1005–336–0225), into bore of barrel bending protruding portion over the muzzle end.		

## WmW50W36SURVIVALEBOOKS.COM

Step	Function	Mech	Insp
10			
10	Wrap weapon with a piece of volatile paper (MIL-P-3420) (8135-985-7242), $18^{\prime\prime}$ x 48 $^{\prime\prime}$ .		
11	Fold sling (Item 9, Figure A-27-2) and wrap in volatile paper (MIL-P-3420) (8135-985-7242) 8" x 12".		
12	Insert wrapped sling and weapon into a barrier bag (MIL-B-131) (8135-282-0565) 12" x 50".		
13	Close bag by heat sealing.		
14	Wrap bagged weapon with cushioning material (PPP-C-843)(8 135-855-6969), 18" x 50".		
15	Secure cushioning material with pressure sensitive tape (PPP-T-60) (8135-890-9873), 2" x 6" (4 pieces required).		
16	Position four (4) cushioned weapons with sling in a corrugated fiberboard box (PPP-F-320) (8135-132-9067), 45½" x 21½" x 3½".		
17	Clean, dry, preserve and package basic issue items in accordance with Table A-27-2, and as specified herein.		
18	Wrap Items 5 thru 7 (Table A-27-2) in volatile paper (MIL-P-3420) (8135-985-7242), 6" x 9".		
19	Place Items 1 thru 8 (Table A-27-2) in a barrier bag (MIL-B-131) (8135-282-0565), 10" x 12".		
20	Close bag by heat sealing.		
21	Basic Issue Items, cleaned, dried, preserved and packaged, as stated above, and in Table A-27-2, shall be placed in the box with the weapon (1 set per weapon).		
22	Cover weapons and Basic Issue Items with cushioning material (PPP-C-843) (8135-855-6969), 21" x 45".		
23	Close box and seal with pressure sensitive tape (PPP-T-60) (8135-890-9873), 2" x 50" (2 pieces required).		
24	The following markings shall be applied to each unit container with ink, marking, stencil, black (TT-I-559) (7510-161-0811):		
	1005–674–1425 Rifle, Caliber .30, M1, W/E		
	4 Each Preserved on (month-day-year) for a maximum of 180 days		
25	Gross Weight: 53.00 Cube: 2.348		
20	Assemble a shipping container, 46%" x 44%" x 32%" (see Figure A-27), utilizing nails, 6D (FF-N-105) (5315-161-8607), 8D (FF-N-105) (5315-010-6507), and 16D (FF-N-105) (5315-010-6511).		
26	Pack 16 rifle boxes, as unit packaged above, in assembled shipping container.		
27	Secure lid with 8D nails (FF-N-105) (5315-010-6507).		
28	Apply steel strapping (QQ-S-781) (8135-283-0669), ¾" x 166" (3 pieces required).		
29	Secure strapping with three (3) seals, ¾" (8135–239–5293).		
30	The following markings shall be applied to each shipping container with minimum size 1" letters using ink, marking, stencil, black (TT-I-559) (7510-161-0811):		
	1005-674-1425		
	Rifle, Caliber .30 M1, W/E		
	64 Each		
	Preserved on (month-day-year) for a maximum of 180 days		
	Gross Weight: 990.00 Cube: 49.579		

Step	Function	Mech	Insp
31	Preparation instructions sheets shall be completed and placed in a waterproof envelope (MIL-B-131) (8135-282-0565), 10" x 12" and secured to the item/container in a conspicuous location.		
	c. Deprocessing.  Prior to placing this item in service, following receipt, deprocessing action will be in reverse of check list above.		

Table A-27-1. Packaging Materials List

FSN	Item description	Unit of use
1005–288–3565	Swab, Small Arms, Cleaning, $2\frac{1}{2}$ '' x $2\frac{1}{2}$ '', 1,000 per package	3 ea.
1005-336-0225	Tube, Bore, VCI Treated, .19 O.D. x 28½"	1 ea.
*1005-556-4174	Brush, Cleaning, Small Arms, Bore	1 ea.
*1005-690-8441	Brush Cleaning Small Arms Chamber	1 ea.
***5315-010-6507	Nail, General Purpose (FF-N-105), 8D, 2%" Lg., 50 Pounds per Carton	1 lb.
***5315-010-6511	Nail. General Purpose (FF-N-105), 16D, 3¼" Lg., 50 Pounds per Carton	½ ib.
***5315-161-8607	Nail, General Purpose (FF-N-105), 6D, 1%" Lg., 50 Pounds per Carton	⅓ lb.
***5510-220-6078	Lumber, Soft Wood (MM-L-751), $1'' \times 4''$	8 bf.
***5510-220-6226	Lumber Soft Wood (MM-L-751), 4" x 4"	15¾ bf.
***5530-554-8709	Plywood, Soft Wood (NN-P-530), 34" x 48" x 96" Sheet	73½ st.
6850-285-8012	Solvent, Drycleaning (P-D-680), 55 Gallon Drum	ւ թե.
6850-753-4806	Cleaning Compound Solvent (MIL-C-372), 55 Gallon Drum	1 pt.
7510-161-0811	Ink. Marking, Stencil, Black (TT-I-559) 1 Gallon Can	(****)
7920-205-3570	Rag Wining (DDD-R-30), 50 Pound Bale	(****)
**8135-132-9067	Fiberhoard Corrugated (PPP-F-320), 48" x 96" Sheet	24% sf.
***8135-239-5293	Seal. Strapping. Closed Type W/O Ears, 34", 1.7812 x 0.8075 Wide, 5,000 per Box	3 ea.
8135-282-0565	Barrier Material, Water-Vaporproofed, Flexible (MIL-B-131), 36" x 200 Yard Roll.	1% ya.
***8135-282-0565	Barrier Material, Water-Vaporproofed, Flexible (MIL-B-131), 36" x 200 Yard Roll	⅓ yd.
***8135-282-0669	Strapping Steel Nailless (QQ-S-781), 3/1 x 0.023", 100 Pound Coil	41 ft.
8135-855-6969	Cushioning Material, Cellulosic (PPP-C-843), 3" x 24" x 167 Foot Package	31/4 11.
**8135-855-6969	Cushioning Material, Cellulosic (PPP-C-843), 34" x 24" x 167 Foot Package	3/4 It.
8135-890-9873	Pressure Sensitive Tape (PPP-T-60) 2" x 60 Yard Roll	% ya.
**8135-890-9873	Pressure Sensitive Tape (PPP-T-60), 2" x 60 Yard Roll.	2% ya.
8135-985-7242	Paper, Volatile, Packaging (MIL-P-3420), 36" x 100 Foot Roll	25% ft.
9150-281-2007	Corrosion, Preventative Compound, Lubricating Oil, General Purpose, (VV-L-800), 55 Gallon Drum.	1 1/4 OZ.
9310-160-7858	Board, Stencil, UU-S-625 100 sh	(****)

<sup>\*</sup>Material requirements for 20 rifles.

Table A-27-2. Preservation for Basic Issue Items.

Item	Item description	Qty req'd	Cleaning	Drying	Preserva- tive	Container	Container size
1 2 3 4 5 6 7 8	Brush, Cleaning, Small Arms: Bore	1 1 1 1 1 4 1 1	C-1 C-1 C-1 C-1 C-3 C-3 C-3 C-1 C-1	D-1 D-1 D-1			

<sup>\*\*</sup>Material requirements for 4 rifles.

<sup>\*\*\*</sup>Material requirements for 64 rifles.

<sup>\*\*\*\*</sup>These items will be required in addition to the packaging materials listed above and will be used as needed.

### WTWY SURVIVALEBOOKS.COM

#### EXPLANATION OF CODES

- C-1. Any applicable method not injurious to the item. Normally accomplished by wiping with a dry rag (DDD-R-30) (7920-205-3570).
- C-3. Wipe or scrub item with a rag (DDD-R-30) (7920-205-3570) saturated with drycleaning solvent (P-D-680) (6850-285-8012), or dip in solvent and brush clean.
- D-1. Wipe with clean rag (DDD-R-30) (7920-205-3570) to insure removal of solvent.
- P-9. Apply a light coat of corrosion preventative compound, lubricating oil, general purpose (VV-L-800) (9150-281-2007) by dipping or brushing.
- P-18. Wrap item with paper volatile corrosion inhibitor (MIL-P-3420) (8135-985-7242). Place dull side of material to the inside and foil side to outside.
- P-19. Apply a light coat of corrosion preventive compound (MIL-C-16173) (8030-526-1604) by dipping or brushing. Allow to dry before handling.

#### NOTE

#### CONTAINERS:

E-Bag-Fabricated from (MIL-B-131) (8135-282-0565).

Box-Fabricated from (PPP-F-320) (8135-132-9067).

Bag closure—Heat Seal.

Box closure—RSC Cartons: Seal the center seams of top and bottom with tape (PPP-T-60) (8135-890-

Box closure—RSC Cartons: Seal the center seams of top and bottom with tape (PPP-T-60) (8135-890-

9873). OPF Cartons: Seal the top center seam with tape (PPP-T-60) (8135-890-9873).

Name	Qty req'd	Material	Dimensions	FSN
Ends	2 2 1 1 3 4 4	Plywood Plywood Wood Wood	49½" x 46" x ¾"	5530-554-870 5530-554-870 5530-554-870 5530-554-870 5510-220-622 5510-220-607

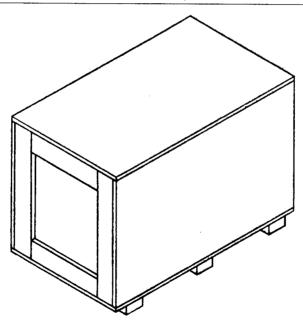


Figure A-27. Shipping Container.

TM 750-136

### WWW.SURVIVALEBOOKS.COM

### APPENDIX A-28

	FSN	ITEM DESCRIPTION		
Г	□ 1005-677-9130	Shotgun, 12-Gage, Riot type, M520A, W/E.		
Г	1005-677-9140	Shotgun, 12-Gage, Riot type, Stevens, M620A, W/E.		
	1005-677-9150	Shotgun, 12-Gage, Riot type, Winchester, M1912, W/E	i.	
DDE	SEDVED.			
PRE	SERVED:	Month) (Day) (Year)		
PRES	SERVED FOR A M	AXIMUM OF 180 DAYS		
NOT	E.			
J	Function: Relates to i	nstructions to be accomplished in preparation of the equip	ment for shipm	ent.
	Mech: For initials	of mechanic or responsible processing personnel to indi	cate function h	nas beer
	$\operatorname{completed}$ .		disated by the r	maahani
J		of inspector certifying that function has been completed as in	dicated by the n	песнать
	or processin	g personnel.		
Step		Function	Mech	$\mathbf{Insp}$
	a. Unit Responsibility	u.		
1	Assure that weapon i	is in operating condition prior to movement to processing s	ite.	
2	Certify that weapon	and containers are free of ammunition.		
3	Deliver weapon, com	plete with tools and equipment, to designated processing	site.	
4	Unit Commander or	representative will remain with weapons until acceptance	, by	
	responsible preserv	vation site personnel.		
	b. Cleaning, Preserva	tion, Packaging, Packing, and Marking.		
		WARNING		
	Before cleaning	ng and packaging, BE SURE WEAPON IS CLEAR.		
	Do not actuat	e trigger until weapon has been cleared. Inspect chamber		
	to insure that	it is empty and check to see that no ammunition is in		
ļ		e introduced. Avoid having live ammunition in vicinity		
	of work area.			
1	Disassemble weapon	, as necessary, in preparation for thorough cleaning.		
<b>2</b>	Clean exterior surfa	$_{\rm ces}$ of metal parts with rags (DDD-R-30) (7920-205-38)	570),	
	saturated with cle	aning solvent compound (MIL-C-372) (6850-753-4806).	j	
3	Clean barrel bore, cl	hamber and heavy contaminants of exterior surfaces with	rags	
		20-205-3570), saturated with solvent cleaning compound (N	1117-	
	C-372) (6850-753	metal parts shall be accomplished by complete immersion	on in	
4	dry-classing solve	ent (P-D-680) (6850-285-8012), accompanied by scrub	bing	
	and agitation or w	with a solvent saturated rag (DDD-R-30) (7920-205-3570)	).	
5	Rinse metal parts w	with clean dry-cleaning solvent $(P-D-680)$ $(6850-285-8012)$	).	
6	Drain and dry clean	parts with dry compressed air or with wiping rags (DDL	0-R-	
	30) (7920-205-35)	70). The barrel bore and chamber shall be dried prior to	pres-	
	ervation and pack	gaging, using swabs (1005-288-3565).		
7	O1	111 /1 /1 / 1	20000	
1	Cleaning of canvas,	webbing, synthetic materials and wood shall be by any pr of processes which will accomplish thorough cleaning with	hout	
	and agitation or w Rinse metal parts w Drain and dry clean 30) (7920-205-35' ervation and pack	with a solvent saturated rag (DDD-R-30) (7920-205-3570) with clean dry-cleaning solvent (P-D-680) (6850-285-8012) a parts with dry compressed air or with wiping rags (DDE 70). The barrel bore and chamber shall be dried prior to taging, using swabs (1005-288-3565).	). ). )-R- pres-	

## WTM/5W36SURVIVALEBOOKS.COM

tep	Function	Mech	Insp
8	Apply general purpose lubricating oil (VV-L-800) (9150-281-2007), to all metallic surfaces by any applicable procedure. Excess oil shall be drained prior to packaging.		***************************************
9	After cutting VCI treated bore tube (1005-336-0216) in half (½), insert into bore		
10	of barrel bending protruding portion over the muzzle end.  Wrap weapon with a piece of volatile paper (MIL-P-3420) (8135-985-7242), 18" x 44".		
11	Wrap sling, item 1 (Table A-28-2), with a piece of volatile paper (MIL-P-3420) (8135-985-7242) 8" x 12".		
12	Wrap cleaning rod, item 2 (Table A-28-2), with a piece of volatile paper (MIL-P-3420) (8135-985-7242), 4" x 38".		
13	Insert weapon, cleaning rod and sling in barrier bag (MIL-B-131) (8135-282-0565), 12" x 44".		
14	Close bag by heat sealing.		
15	Wrap each bagged weapon with cushioning material (PPP-C-843) (8135-855-6969), 18" x 44".		
16	Secure with pressure sensitive tape (PPP-T-60) (8135-890-9873), 2" x 6" (4 pieces required).		
17	Position four (4) bag-cushioned weapons alternately in a corrugated fiberboard box (PPP-F-320) (8135-132-9067), 41½" x 21½" x 4½".		
18	Cover weapons with cushioning material (PPP-C-843) (8135-855-6969), 22" x 42".		
19	Insert one piece of corrugated fiberboard (PPP-F-320) (8135-132-9067), 21" x 41" in container.		
20	Clean, dry, preserve and package basic issue items in accordance with Table A-28-1 and as specified herein.		
21	Insert item 3 into item 4 (table A-28-2).		
22 23	Wrap with a piece of volatile paper (MIL-P-3420) (8135-985-7242), 6" x 24".  Insert items 3 and 4 (table A-28-3) in a barrier bag (MIL-B-131) (8135-282-0565), 6" x 25".		
24	Close bag by heat sealing.		
25	Wrap bagged bayonet and scabbard with cushioning material (PPP-C-843) (8135-855-6969), 8" x 24".		
26	Secure in place with pressure sensitive tape (PPP-T-60) (8135-890-9873), 2" x 6" (4 pieces required).		
27	Insert four (4) bag-cushioned bayonets in container with the weapons.		
28	Cover bagged items with cushioning material (PPP-C-843) (8135-855-6969), 22" x 42".		
29	Close box and seal center seams of top and bottom with pressure sensitive tape (PPP-T-60) (8135-890-9873), 2" x 44" (2 pieces required).		
30	The following marking shall be applied to each unit container with ink, marking, stencil, black (TT-I-559) (7510-161-0811):		
	Federal Stock Number		
	Item description 4 Each		
	Preserved on (month-day-year) for a maximum of 180 days		
	Gross weight: 38.40 Cube: 26.730		
31	Assemble a shipping container, 50" x 44" x 42" (see Figure A-28) with 8D nails		
	(FF-N-105) (5315-010-6507), 16D nails (FF-N-105) (5315-010-6511) and 6D nails (FF-N-105) (5315-161-8607).		
32	Place twenty (20) Shotgun containers, unit packaged as above, in assembled shipping container.		
33	Close container with 8D nails (FF-N-105) (5315-010-6507).		
34	Apply steel strapping (QQ-S-781) (8135-283-0669), %" x 196" (3 required).		

Step	Function	Mech	Insp
35	Secure strapping with three (3) seals (8135–239–5293).		
36	The following marking shall be applied to each shipping container with minimum size 1" letters using ink, marking, stencil, black (TT-I-559) (7510-161-0811): Federal Stock Number		
	Item description 80 Each Preserved on (month-day-year) for a maximum of 180 days		
37	Gross weight: 954.00 Cube: 70.635  Preparation instructions sheets shall be completed and placed in a waterproof envelope (MIL-B-131) (8135-282-0565), size 10" x 12" and secured to the item/container in a conspicuous location.		
	c. Deprocessing. Prior to placing this item in service, following receipt, deprocessing action in reverse of checklist must be completed.		

#### Table A-28-1. Packaging Materials List

FSN	Item description	Unit of use qty
1005-288-3565	Swab, Small Arms Cleaning, 2½" x 2½" 1,000 Per Package	4 ea.
**1005-336-0216	Tube. Bore. VCI treated, 45 O.D. x 45½" long	1 ea.
**5315-010-6507	Nail, General Purpose (FF-N-105), 8D, 23/8" long, 50 Pounds Per Carton	⅓ lb.
**5315-010-6511	Nail, General Purpose (FF-N-105), 16D, 3¼'' long, 50 Pounds Per Carton.	⅓ lb.
**5315-161-8607	Nail, General Purpose (FF-N-105), 6D, 1%" long, 50 Pounds Per Carton.	⅓ lb.
**5510-220-6078	Lumber, Soft Wood (MM-L-751), $1'' \times 4''$	8 bf.
**5510-220-6226	Lumber, Soft Wood (MM-L-751), 4" x 4"	13¼ bf.
**5530-554-8709	Plywood, Soft Wood (NN-P-530), ¾" x 48" x 96" sheet	85½ sf.
6850-285-8012	Solvent, Dry Cleaning (P-D-680), 55 Gallon Drum	1 pt.
6850-753-4806	Cleaning Compound Solvent (MIL-C-372), 55 Gallon Drum.	1 pt.
7510-161-0811	Ink, Marking, Stencil, Black (TT-I-559), 1 Gallon Can	(****)
7920-205-3570	Rag, Wiping (DDD-R-30), 50 Pound Bale	(****)
*8135-132-9067	Fiberboard, Corrugated (PPP-F-320), 48" x 96" sheet	29½ sf.
**8135-239-5293	Seal, Strapping, Closed Type W/O Ears, 3/4", 1.7812 x 0.8075 Wide, 5,000 Per Box	3 ea.
8135-282-0565	Barrier Material, Water-Vaporproofed, Flexible (MIL-B-131), 36" x 200 Yard Roll	11/8 yd.
**8135-282-0565	Barrier Material, Water-Vaporproofed, Flexible (MIL-B-131), 36" x 2,000 Yard Roll	⅓ yd.
**8135-283-0669	Strapping, Steel, Nailless (QQ-S-781) 3/4" x 0.023", 100 Pound Coil	85 ft.
8135-855-6969	Cushioning Material, Cellulosic (PPP-C-843), ¾" x 24" x 167 Foot Package	2¾ ft.
*8135-855-6969	Cushioning Material, Cellulosic (PPP-C-843), ¾" x 24" x 167 Foot Package	6% ft.
8135-890-9873	Pressure Sensitive Tape (PPP-T-60), 2" x 60 Yard Roll	1½ yd.
*8135-890-9873	Pressure Sensitive Tape (PPP-T-60), 2" x 60 Yard Roll	2½ yd.
8135-985-7242	Paper, Volatile, Packaging (MIL-P-3420) 36" x 100 Foot Roll	2% ft.
9150-281-2007	Corrosion, Preventative Compound, Lubricating Oil, General Purpose (VV-L-800) 55 Gallon	1¼ oz.
0100 201 2001	Drum.	
9310-160-7858	Board, Stencil, UU-S-625 100 sh	(****)
0010 100 1000	2000a, 2000a, 200 200 200 200 200 200 200 200 200 20	

<sup>\*</sup>Material specified for 4 each Shotguns.

<sup>\*\*</sup>Material specified for 80 each Shotguns.
\*\*\*Material specified for 2 each Shotguns.

<sup>\*\*\*\*</sup>These items will be required in addition to the packaging materials listed above and will be used as needed.

### ₩₩<del>₩</del>₩\$₩\$6SURVIVALEBOOKS.COM

#### Table A-28-2. Preservation for Basic Issue Items

Item No.	Item description	Qty req'd	Cleaning	Drying	Preserv-	Con- tainer	Contain- er size	Contain- er class	Mech	Insp
1 2 3 4	Sling, Small Arms: M1 WebbingRod, Cleaning, Small ArmsBayonet: M1917, W/Plastic GripsScabbard, Bayonet M1917	1 1 1	C-1 C-3 C-3 C-1	D-1 D-1						

#### EXPLANATION OF CODES

- C-1 Any applicable method not injurious to the item. Normally accomplished by wiping with a dry rag (DDD-R-30) (7920-205-3570).
- C-3 Wipe or scrub item with a rag (DDD-R-30) (7920-205-3570) saturated with dry-cleaning solvent (P-D-680) (6850-285-8012), or dip in solvent and brush clean.
- D-1 Wipe with clean rag (DDD-R-30) (7920-205-3570) to insure removal of solvent.
- P-9 Apply a light coat of corrosion preventative compound, lubricating oil, general purpose (VV-L-800) (9150-281-2007) by dipping or brushing.
- P-18 Wrap item with paper volatile corrosion inhibitor (MIL-P-3420) (8135-985-7242). Place dull side of material to the inside and foil side to outside.
- P-19 Apply a light coat of corrosion preventative compound (MIL-C-16173) (8030-526-1604) by dipping or brushing. Allow to dry before handling.

#### NOTE

#### CONTAINERS:

E-Bag—Fabricated from (MIL-B-131) (8135-282-0565).

Box-Fabricated from (PPP-F-320) (8135-132-9067).

Bag closure—Heat seal.

Box closure—RSC Cartons: Seal the center seams of top and bottom with tape (PPP-T-60) (8135-890-9873).

OPF Cartons: Seal the top center seam with tape (PPP-T-60) (8135-890-9873).

Name	No. req'd	Material	Dimensions	FSN
EndsSides	2 2 1 1 4 4 3	Plywood Wood		5530-554-8709 5530-554-8709 5530-554-8709 5530-554-8709 5510-220-6078 5510-220-626

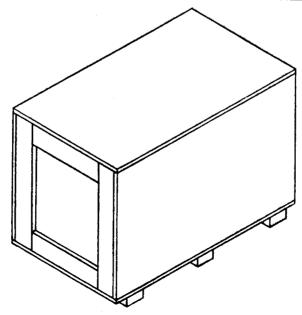


Figure A-28. Shipping Container.

### APPENDIX A-29

	FSN ITEM DESCRIPTION  1005-678-9828 Rifle, 7.62 Millimeter, M14 National Match W/E.		
PRE	SERVED:		
	Function: Relates to instructions to be accomplished in preparation of the equipment Mech: For initials of mechanic or responsible processing personnel to indicate completed.	function	has been
-	Insp: For initials of inspector certifying that function has been completed as indicate or processing personnel.	od by the	
Step	Function	Mech	Insp
1 2 3 4	<ul> <li>a. Unit Responsibility.</li> <li>Assure that weapon is in operating condition prior to movement to processing site.</li> <li>Certify that weapon, magazine and containers are free of ammunition.</li> <li>Deliver weapon, complete with tools and equipment to designated processing site.</li> <li>Unit Commander or representative will remain with weapons until accept anceby responsible preservation site personnel.</li> </ul>		
	b. Cleaning, Preservation, Packaging, Packing, and Marking.	•	
1	WARNING  Before cleaning and packaging, Be Sure Weapon Is Clear. Do not actuate trigger until weapon has been cleared. Inspect chamber to insure that it is empty and check to see that no ammunition is in position to be introduced. Avoid having live ammunition in vicinity of work area. Disassemble weapon, as necessary, in preparation for thorough cleaning.		
3	Clean exterior surfaces of metal parts with rags (DDD-R-30) (7920-205-3570), saturated with solvent cleaning compound (MIL-C-372) (6850-753-4806). Clean barrel bore, chamber and heavy contaminants of exterior surfaces with snug fitting bristle brushes (1005-556-4174), and (1005-690-8441), saturated with solvent cleaning compound (MIL-C-372) (6850-753-4806). Use rod furnished as "special tools".		
4	Further cleaning of metal parts shall be accomplished by complete immersion in dry cleaning solvent (P-D-680) (6850-285-8012), accompanied by scrubbing and agitation or with a solvent saturated rag (DDD-R-30) (7920-205-3570).		
5 6	Rinse parts with clean dry-cleaning solvent (P-D-680) (6850-285-8012).  Drain and dry clean parts with dry compressed air or with wiping rags (DDD-R-30) (7920-205-3570). The barrel bore and chamber shall be dried prior to preservative application.		
7	Cleaning of canvas, webbing, synthetic materials, and wood shall be by any process or combination of processes which will accomplish thorough cleaning without damage to the item(s) (brushing, wiping, etc.).		
8	Apply general purpose lubricating oil (VV-L-800) (9150-281-2007), to all metallic surfaces by any applicable procedure. Excess oil shall be drained prior to packaging.		
9	Insert a VCI treated bore tube (1005-336-0225) into bore of barrel bending protruding portion over the muzzle end.		

# WWY50V36 SURVIVALEBOOKS.COM

Step	Function	Mech	Insp
10	Wrap weapon with a piece of volatile paper (MIL-P-3420) (8135-985-7242), 18" x 48".		
11	Wrap sling with a piece of volatile paper (MIL-P-3420) (8135-985-7242), 8" x 12".		
12	Insert weapon and sling in a barrier bag (MIL-B-131) (8135-282-0565), 12" x 50".		
13	Close bag by heat sealing.		
14	Wrap each bagged weapon with cushioning material (PPP-C-843) (8135-855-6969), 18" x 48" (3 pieces required).	:	
15	Secure cushioning material with pressure sensitive tape (PPP-T-60) (8135-890-9873) 2" x 6", (4 pieces required).		
16	Position four (4) bag-cushioned weapons in a corrugated fiberboard box (PPP-F-320) (8135-132-9067), 45½" x 21½" x 5½".		
17	Cover weapons with cushioning material (PPP-C-843) (8135-855-6969), 22" x 48".		
18	Insert one piece of fiberboard (PPP-F-320) (8135-132-9067), 21" x 45", in container.		
19	Cover fiberboard with cushioning material (PPP-C-843) (8135-855-6969), 22" x 48".		
20	Clean magazines (3 required) with a rag (DDD-R-30) (7920-205-3570), saturated with solvent (P-D-680) (6850-285-8012).		
21	Dry magazines with dry compressed air or cleaning rags (DDD-R-30) (7920-205-3570).		
22	Wrap magazines in a piece of volatile paper (MIL-P-3420) (8135-985-7242), 9" x 9" (3 pieces required).		
<b>2</b> 3	Insert wrapped magazines in a barrier bag (MIL-B-131) (8135-282-0565), 8" x 12".		
24	Insert four (4) sets of magazines (12 total) in container.		
25	Cover bagged items with cushioning material (PPP-C-843) (8135-855-6969), 22" x 48".		
26	Close box and seal with pressure sensitive tape (PPP-T-60) (8135-890-9873), 2" x 48" (2 pieces).		
27	The following marking shall be applied to each unit container with ink, marking, stencil, black (TT-I-559) (7510-161-0811): 1005-678-9828		
	Rifle, 7.62 Millimeter, M14 National Match W/E		
	4 Each		
	Preserved on (month-day-year) for a maximum of 180 days Gross Weight: 52.40 Cube: 3.500		
28	Assemble shipping container, 46" x 44" x 30" (see fig. A-29) utilizing 8D nails (FF-N-105) (5315-010-6507); 16D nails (FF-N-105) (5315-010-6511), and 6D nails (FF-N-105) (5315-161-8607).		
29	Pack ten (10) rifle containers, unit packaged as above, in assembled shipping container.		
30	Close container with 8D nails (FF-N-105) (5315-010-6507).		
31	Apply steel strapping (QQ-S-781) (8135-283-0669), ¾" x 460".		
32	Secure strapping with seals (8135-239-5293) (3 required).		
33	The following marking shall be applied to each shipping container with minimum size 1" letters using ink, marking, stencil, black (TT-I-559) (7510-161-0811):		
	1005-678-9828		
	Rifle, 7.62 Millimeter, M14 National Match W/E 40 Each		
	Preserved on (month-day-year) for a maximum of 180 days Gross Weight: 706.00 Cube: 49.260		

Step	Function	Mech	Insp
34	Preparation instructions sheets shall be completed and placed in a waterproof envelope (MIL-B-131) (8135-282-0565), size 10" x 12" and secured to the item/container in a conspicuous location.		
	<ul> <li>c. Deprocessing.</li> <li>Prior to placing this item in service, following receipt, deprocessing action will be in reverse of check list above.</li> </ul>		

#### Table A-29. Packaging Materials List

FSN	Item description	Unit of use qt
1005-288-3565	Swab, Small Arms Cleaning, 2½" x 2½", 1,000 per package	3 ea.
1005-336-0225	Tube, Bore, VCI Treated, 0.19 OD x 28½" long.	1 ea.
*1005-556-4174	Brush, Cleaning, Small Arms, Bore	
*1005-690-8441	Brush, Cleaning, Small Arms, Chamber	1 ea.
*5315-010-6507	Nail, General Purpose (FF-N-105), 8D 23%" long, 50 pounds per carton	½ lb.
*5315-010-6511	Nail, General Purpose (FF-N-105), 16D, 31/4" long, 50 pounds per carton	
*5315-161-8607	Nail, General Purpose (FF-N-105), 6D, 1%" long, 50 pounds per carton	1/4 lb.
*5510-220-6078	Lumber, Soft Wood (MM-L-751), 1" x 4"	
*5510-220-6226	Lumber, Soft Wood (MM-L-751), 4" x 4"	
*5530-554-8709	Plywood, Soft Wood (NN-P-530), 3/4" x 48" x 96" sheet	69¾ sf.
6850-285-8012	Solvent, Dry Cleaning (P-D-680), 55 gallon drum	1 pt.
6850-753-4806	Cleaning Compound Solvent (MIL-C-372), 55 gallon drum	
7510-161-0811	Ink, Marking, Stencil, Black (TT-I-559), 1 gallon can	
7920-205-3570	Rag, Wiping (DDD-R-30) 50 pound bale	(***).
**8135-132-9067	Fiberboard, Corrugated (PPP-F-320), 48" x 96" sheet	32½ sf.
*8135-239-5293	Seal, Strapping, Closed Type W/O Ears, ¾'', 1.7812 x 0.8075 wide, 5,000 per box	3 ea.
8135-282-0565	Barrier Material, Water-Vaporproofed, Flexible (MIL-B-131), 36" x 200 yard roll	11/8 yds.
*8135-282-0565	Barrier Material, Water-Vaporproofed, Flexible (MIL-B-131), 36" x 200 yard roll	⅓ yd.
*8135-283-0669	Strapping, Steel, Nailless (QQ-S-781), 3/11 x 0.02311, 100 pound coil	
8135-855-6969	Cushioning Material, Cellulosic (PPP-C-843), 3/11 x 2411 x 167 foot package	3 ft.
**8135-855-6969	Cushioning Material, Cellulosic (PPP-C-843), 3/" x 24" x 167 foot package	
8135-890-9873	Pressure Sensitive Tape (PPP-T-60), 2" x 60 yard roll	⅔ yd.
**8135-890-9873	Pressure Sensitive Tape (PPP-T-60), 2'' x 60 yard roll	
8135-985-7242	Paper, Volatile, Packaging (MIL-P-3420) 36" x 100 foot roll	
9150-281-2007	Corrosion, Preventative Compound, Lubricating Oil, General Purpose (VV-L-800), 55 gallon drum.	1¼ oz.
9310-160-7858	Board, Stencil, UU-S-625, 100 sh	(***).

No. req'd	Material	Dimensions	FSN
$\begin{bmatrix} 2 \\ 2 \end{bmatrix}$	PlywoodPlywood		
. 1	1 -	1 15 15	1
_	1 - 1 - 1 - 1	, - ·,-	
-		1	5510-220-622
-		/	5510-220-607
	2 2 1 1 3 4	2 Plywood	2 Plywood 44" x 30" x ¾" 49" x 30" x ¾" 1 Plywood 49" x 45½" x ¾" 1 Plywood 49" x 45½" x ¾" 3 Wood 4" x 45½" x ¾" 1 Y x 4" x 45½" x ¾" 1 Y x 4" x 45½" x ¾" 1 Y x 4" x 45½" x ¾" 1 Y x 4" x 45½" x 4" x 4" x 45½" 1 Y x 4" x 45½" 1 Y x 4" x 45½" 1 Y x 4" x 45½" 1 Y x 4" x 40¾" 1 Y x 4" x 40¾" 1 Y x 4" x 40¾" 1 Y x 4" x 40¾" 1 Y x 4" x 40¾" 1 Y x 4" x 40¾" 1 Y x 4" x 40¾" 1 Y x 4" x 40¾" 1 Y x 4" x 40¾" 1 Y x 4" x 40¾" 1 Y x 4" x 40¾" 1 Y x 4" x 40¾" 1 Y x 4" x 40¾" 1 Y x 4" x 40¾" 1 Y x 4" x 40¾" 1 Y x 4" x 40¾" 1 Y x 4" x 40¾" 1 Y x 4" x 40¾" 1 Y x 4" x 40¾" 1 Y x 4" x 40¾" 1 Y x 4" x 40¾" 1 Y x 4" x 40¾" 1 Y x 4" x 40¾" 1 Y x 4" x 40¾" 1 Y x 4" x 40¾" 1 Y x 4" x 40¾" 1 Y x 4" x 40¾" 1 Y x 4" x 40¾" 1 Y x 4" x 40¾" 1 Y x 4" x 40¾" 1 Y x 4" x 40¾" 1 Y x 4" x 40¾" 1 Y x 4" x 40¾" 1 Y x 4" x 40¾" 1 Y x 4" x 40¾" 1 Y x 4" x 40¾" 1 Y x 4" x 40¾" 1 Y x 4" x 40¾" 1 Y x 4" x 40¾" 1 Y x 4" x 40¾" 1 Y x 4" x 40¾" 1 Y x 4" x 40¾" 1 Y x 4" x 40¾" 1 Y x 4" x 40¾" 1 Y x 4" x 40¾" 1 Y x 4" x 40¾" 1 Y x 4" x 40¾" 1 Y x 4" x 40¾" 1 Y x 4" x 40¾" 1 Y x 4" x 40¾" 1 Y x 4" x 40¾" 1 Y x 4" x 40¾" 1 Y x 4" x 40¾" 1 Y x 4" x 40¾" 1 Y x 4" x 40¾" 1 Y x 4" x 40¾" 1 Y x 4" x 40¾" 1 Y x 4" x 40¾" 1 Y x 4" x 40¾" 1 Y x 4" x 40¾" 1 Y x 4" x 40¾" 1 Y x 4" x 40¾" 1 Y x 4" x 40¾" 1 Y x 4" x 40¾" 1 Y x 4" x 40¾" 1 Y x 4" x 40¾" 1 Y x 4" x 40¾" 1 Y x 4" x 40¾" 1 Y x 4" x 40¾" 1 Y x 4" x 40¾" 1 Y x 4" x 40¾" 1 Y x 4" x 40¾" 1 Y x 4" x 40¾" 1 Y x 4" x 40¾" 1 Y x 4" x 40¾" 1 Y x 4" x 40¾" 1 Y x 4" x 40¾" 1 Y x 4" x 40¾" 1 Y x 4" x 40¾" 1 Y x 4" x 40¾" 1 Y x 4" x 40¾" 1 Y x 4" x 40¾" 1 Y x 4" x 40¾" 1 Y x 4" x 40¾" 1 Y x 4" x 40¾" 1 Y x 4" x 40¾" 1 Y x 4" x 40¾" 1 Y x 4" x 40¾" 1 Y x 4" x 40¾" 1 Y x 4" x 40¾" 1 Y x 4" x 40¾" 1 Y x 4" x 40¾" 1 Y x 4" x 40¾" 1 Y x 4" x 40¾" 1 Y x 4" x 40¾" 1 Y x 4" x 40¾" 1 Y x 4" x 40¾" 1 Y x 4" x 40¾" 1 Y x 4" x 40¾" 1 Y x 4" x 40¾" 1 Y x 4" x 40¾" 1 Y x 4" x 40¾" 1 Y x 4" x 40¾" 1 Y x 4" x 40¾" 1 Y x 4" x 40¾" 1 Y x 4" x 40¾" 1 Y x 4" x 40¾" 1 Y x 4" x 40¾" 1 Y x 4" x 40¾" 1 Y x 4" x 40¾" 1 Y x 4" x 40¾" 1 Y x 4" x 4

<sup>\*</sup>Material specified is for 40 rifles.

\*\*Material specified is for 4 rifles.

\*\*\*These items will be required in addition to the packaging materials listed above and will be used as needed.

# WW75W13SURVIVALEBOOKS.COM

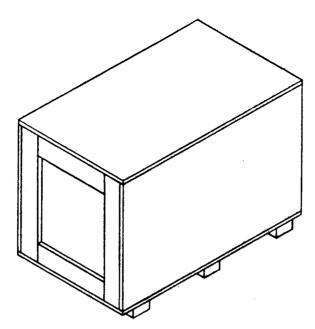


Figure A-29. Shipping Container.

### APPENDIX A-30

<del></del>	FSN	ITEM DESCRIPTION		
[ [ ]	1005-679-6763 1005-869-8816 1005-937-7323	Machine Gun, 7.62MM: M73.  Machine Gun, 7.62MM: M73 (Fixed) W/O Suppressor.  Machine Gun, 7.62MM: M73A1.		
PRE	SERVED:			
PRE	SERVED FOR A M	nth) (Day) (Year) AXIMUM OF 180 DAYS		
;	Function: Relates to i Mech: For initials completed.	instructions to be accomplished in preparation of the equipment of mechanic or responsible processing personnel to indicate of inspector certifying that function has been completed as indicate g personnel.	function	has been
Step		Function	Mech	Insp
1 2 3 4	Certify that weapon Deliver weapon to de Unit Commander or	s in operating condition prior to movement to processing site. and containers are free of ammunition. signated processing site. representative will remain with weapon until acceptance by ation site personnel.		
<del> </del>	b. Cleaning, Preserva	tion, Packaging, Packing, and Marking.		
		WARNING		
	actuate trigge insure that it	ng and packaging, Be Sure Weapon Is Clear. Do not ar until weapon has been cleared. Inspect chamber to is empty and check to see that no ammunition is in potentroduced. Avoid having live ammunition in vicinity of		
1 2	Surfaces of the Bac plicable procedure preservative oils s	as necessary in preparation for cleaning.  k Plate Assembly with Solenoid shall be cleaned by any ap- c. Contamination of the Solenoid with cleaning solvents or hall be prevented.		
3	Clean exterior surfa	ces of metal parts with a rag (DDD-R-30) (7920-205-3570) vent cleaning compound (MIL-C-372) (6850-753-4806).		
4	Clean barrel bore, cl	namber and heavy contaminants of exterior metal surfaces with brushes (1005–556–4174) and (1005–690–8441) saturated with ompound (MIL-C-372) (6850–753–4806). Use rod furnished as		
5	Further cleaning of a cleaning solvent agitation or with	metal parts shall be accomplished by complete immersion in dry (P-D-680) (6850-285-8012), accompanied by scrubbing and a solvent saturated wiping rag (DDD-R-30) (7920-205-3570).		
C	Dings nanta with als	an dry classing solvent $(P-D-680)$ $(6850-285-8012)$ .	1	1

# WWW.50138URVIVALEBOOKS.COM

Step	Function	Mech	Insp
7	Drain and dry cleaned parts with dry compressed air or with wiping rags (DDD-R-30) (7920-205-3570). The barrel bore and chamber shall be dried with cleaning swabs (1005-288-3565). All cleaned surfaces shall be dried prior to preservative application.		
8	Apply general purpose Lubricating Oil (VV-L-800) (9150-281-2007), to all metallic surfaces by any applicable procedure. Contamination of the solenoid with oil shall be prevented.		
9 10	Reassemble weapon with the exception of the flash suppressor.  Insert a VCI treated bore tube (1005-336-0225) into bore of the barrel bending protruding portion over the muzzle end.		
11	Wrap weapon with a piece of volatile paper (MIL-P-3420) (8135-985-7242) 20" x 50".		
12	Wrap flash suppressor with a piece of volatile paper (MIL-P-3420) (8135-985-7242) 9" x 12".		
13	Secure flash suppressor to barrel of weapon with pressure sensitive tape (PPP-T-60) (8135-890-9873) 2" x 12" (2 pieces required).		
14	Overwrap wrapped weapon with flash suppressor with cushioning material (PPP-C-843) (8135-855-6969) 20" x 50".		
15	Secure overwrap with pressure sensitive tape (PPP-T-60) (8135-890-9873) 2" x 6" (4 pieces required).		
16	Place overwrapped weapon with flash suppressor into a barrier bag (MIL-B-131) (8135-282-0565) 15" x 46".		
17 18	Close bag by heat sealing.  Place bagged weapon in a corrugated fiberboard box (PPP-F-320) (8135-132-9067)  36" x 7" x 6".		
19	Close box and seal with pressure sensitive tape (PPP-T-60) (8135-890-9873) 2" x 40" (2 pieces required).		
20	The following marking shall be applied to each unit container with ink, marking, stencil, black, (TT-I-559) (7510-161-0811) using weight specified below for each FSN:		
	Federal Stock Number Item description		
	Preserved on (month-day-year) for a maximum of 180 days 1 each		
	Gross Weight: Cube: 1.286 FSN: wt		
	1005-679-6763 34. 50 1005-869-8816 31. 00		
21	1005-937-7323		
22	Pack 20 packaged machine guns in assembled shipping container.		
23	Secure lid with 8D nails (FF-N-105) (5315-010-6507).		
4 5	Apply strapping (QQ-S-781) (8135-283-0669), 152" x ¾" (3 required). Secure strapping with seals (8135-239-5293) (3 required).		
26	The following marking shall be applied to each shipping container with minimum size 1" letters using ink, marking, stencil, black (TT-I-559) (7510-161-0811) using weight specified below for each FSN:		
	Federal Stock Number		
	Item description Preserved on (month-day-year) for a maximum of 180 days 20 Each		
	Gross Weight: — Cube: 28.519		

Step	Function	Mech	Insp
	FSN: wt		
	1005-679-6763830.00		
	1005-869-8816750. 00		
	1005-937-7323 800. 00		
27	Preparation instructions sheets shall be completed and placed in a waterproof envelope (MIL-B-131) (8135-282-0565), size 10" x 12" and secured to the item/container in a conspicuous location.		
	c. Deprocessing.		
	Prior to placing this item in service, following receipt, deprocessing action will be in reverse of checklist above.		

#### $Table \ A-30. \ Packaging \ Materials \ List$

FSN	Item description .	Unit of use qty
1005-288-3565	Swab, Small Arms, Cleaning, 2½" x 2½", 100 Per Package	3 ea.
1005-336-0225	Tube, Bore, VCI Treated, 0.19 O.D. x 28½''	1 ea.
*1005-556-4174	Brush, Cleaning, Small Arms: Bore	1 ea.
*1005-690-8441	Brush, Cleaning, Small Arms: Chamber	1 ea.
*5315-010-6507	Nail, General Purpose (FF-N-105), 8D, 2¾" Lg., 50 Pounds ρer Carton	1¼ lb.
*5315-010-6511	Nail, General Purpose (FF-N-105), 16D, 3¼" Lg., 50 Pounds per Carton	1 lb.
*5315-161-8607	Nail, General Purpose (FF-N-105), 6D, 1%" Lg., 50 Pounds per Carton	½ lb.
*5510-220-6078	Lumber, Soft Wood (MM-L-751), 1" x 4"	6 bf.
*5510-220 <b>-</b> 6226	Lumber, Soft Wood (MM-L-751), 4" x 4"	12 bf.
*5530-554-8709	Plywood, Soft Wood (NN-P-530), ¾'' x 48'' x 96'' Sheet	49 sf.
6850-285-8012	Solvent, Dry Cleaning (P-D-680), 55 Gallon Drum	$1 \mathrm{\ pt.}$
6850 753 4806	Cleaning Compound Solvent (MIL-C-372), 55 Gallon Drum	1 pt.
7510-161-0811	Ink, Marking, Stencil, Black (TT-I-559) 1 Gallon Can	(**)
7920-205-3570	Rag, Wiping (DDD-R-30) 50 Pound Bale	(**)
8135-132-9067	Fiberboard, Corrugated (PPP-F-340), 48" x 96" Sheet	$7\frac{1}{3}$ sf.
*8135 <b>-</b> 239-5293	Seal, Strapping, Closed Type, W/O Ears, ¾'', 1.7812 x 0.8075 Wide, 5,000 per Box	$3  \mathrm{ea}$ .
8135-282-0565	Barrier Material, Water-Vaporproofed, Flexible (MIL-B-131) 36" x 200 Yard Roll	1⅓ yd.
48135-282-0565	Barrier Material, Water-Vaporproofed, Flexible (MIL-B-131) 36" x 200 Yard Roll	⅓ yd.
8135-283-0669	Strapping, Steel, Nailless (QQ-S-781) ¾'' x 0.023'', 100 Pound Coil	25 ft.
8135-855-6969	Cushioning Material, Cellulosic (PPP-C-843), ¾" x 24" x 167 Feet Per Package	3½ ft.
8135-890-9873	Pressure Sensitive Tape (PPP-T-60), 2" x 60 Yard Roll	3½ yd.
8135-985-7242	Paper, Volatile, Packaging (MIL-P-3420), 36" x 100 Foot Roll	2½ ft.
9150-281-2007	Corrosion, Preventative Compound, Lubricating Oil, General Purpose (VV-L-800), 55 Gallon	
	Drum	$1\frac{1}{4}$ oz.
9310-160-7858	Board, Stencil, UU-S-625 100 sh	(**)

Name	Qty req'd	Material	Dimensions	FSN
EndsSidesBottomSkidsCleatsCleats	2 2 1 1 3 4 4	Plywood Plywood Plywood Wood Wood	39¾'' x 30'' x ¾'' 39¾'' x 34¼'' x ¾'' 39¾'' x 34½'' x ¾'' 4'' x 4'' x 34¼'' 1'' x 4'' x 29¾''	5530-554-8709 5530-554-8709 5510-220-6226 5510-220-6078

<sup>\*</sup>Material Requirements for 20 Machine guns.

\*\*These items will be required in addition to the packaging materials listed above and will be used as needed.

## WTMV5W36SURVIVALEBOOKS.COM

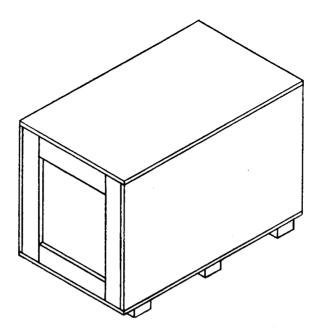


Figure A-30. Shipping Container.

### APPENDIX A-31

	FS	N		ITEM I	DESCRIPTION	ON			
[		94-4123	Rifle, Calibe				(M12).		
PRE	SERVED:								
		(Mo	onth)	(Day)	~	(Year)			
		FOR A M	AXIMUM OF	180 DAY	5				
NOT	E: Evention:	Rolatos to i	nstructions to b	e accompli	shed in prer	paration of t	he equipment	for shipn	nent.
	Mech:	For initials	of mechanic o	r responsib	le processir	ng personne	l to indicate	function	has beer
_		completed.							
]			of inspector certing personnel.	ifying that f	unction has	been compl	eted as indicate	ed by the	mechanic
Step	•	///		Function				Mech	Insp
	77 i.e. 70	esponsibility							
1	Assure th	esponswang ist wespon	is in operating o	ondition pr	rior to move	ement to pr	ocessing site.		
$\stackrel{\scriptstyle 1}{2}$	Certify th	nat weapon	and containers	are free of a	ammunition	•			
3	Deliver w	eapon, com	plete with tools	and equip	ment, to de	signated pr	ocessing site.		
4	Unit Con respons	nmander, or sible preserv	representative,	, will remai nnel.	n with wear	pons until ac	cceptance by		
	b. Cleaning	ng, Preserva	tion, Packaging,	Packing an	d Marking.			·	
				WARNING					
	to po	o not actuat insure that	ng and packagi the trigger until we to it is empty and introduced. Avo	reapon has l d check to	been cleared see that no	l. Inspect ch ammunition	amber n is in		
${1 \atop 2}$	Clean ex	cterior surfa	as necessary in ces of metal p vent, cleaning c	arts with 1	ags (DDD-	- <b>K</b> -30) (792	20-205-3570)		
3	Clean ba fitting solven	rrel bore, cl bristle brus	namber and hea h (1005–556–41 compound (MII	vy contami 74), and sw	nants, of ex abs (1005–2	terior surfac 288–3565), s	es, with snug aturated with		
4	Further	cleaning of a	metal parts shal (P-D-680) (68 a solvent satura	350-285-801	(2), accomp	oanied by so	crubbing and		
5	Rinse m	etal parts w	rith clean dry-cl	eaning solv	ent, (P–D–6	580) (685U-2	285-8012).		
6	Drain at 30) (79	nd dry clear	parts with dry 70). The barrel b	, compresse	ed air, or wit	th wiping ra	gs (DDD-K-		
7	Apply g	eneral purp	ose lubricating oplicable procedu	oil (VV–L– ure. Excess	800) (9150– oil shall be d	-281–2007) t rained prior	to packaging.		
8	Reassem	ble weapon							
9	Insert a ing po	VCI treated ortion over t	bore tube (1008) the muzzle end.	5-336-0225)	) into bore o	at barrel, ber	aing protrud-		

Step	Function	Mech	Insp
10	Fold sling and wrap with a piece of volatile paper (MIL-P-3420) (8135-985-7242), 8" x 12".		· · · · · · · · · · · · · · · · · · ·
11	Wrap weapon with a piece of volatile paper (MIL-P-3420) (8135-985-7242) $18^{\prime\prime}$ x 54 $^{\prime\prime}$ .		
12 13	Insert weapon and sling in barrier bag (MIL-B-131) (8135-282-0565), 12" x 54". Close bag by heat sealing.		
14	Wrap each bagged weapon with cushioning material (PPP-C-843) (8135-855-6969), 18" x 54" (3 pieces required).		
15	Secure cushioning material with pressure sensitive tape (PPP-T-60) (8135-890-9873), 2" x 6" (4 pieces required).		
	Position four (4) bag-cushioned weapons, alternately, in a corrugated fiberboard box (PPP-F-320) (8135-132-9067) 51½" x 19½" x 3½".		
17	Cover weapons with cushioning material (PPP-C-843) (8135-855-6969) 20" x 50".		
18	Close container and seal center seams of top and bottom with tape (PPP-T-60) (8135-890-9873) 2" x 54" (2 pieces).		
19	The following markings shall be applied to each unit container with ink, marking, stencil, black (TT-I-559) (7510-161-0811):		
	1005-694-4123 Rifle, caliber .22, Remington, Model 40X, H-1		
	(M-12)		
	4 Each		
i	Preserved on (month-day-year) for a maximum of 180 days		
00	Gross Weight: 42.00 Cube: 3.869		
20	Assemble a shipping container, 52" x 40" x 40" (see Figure A-31) utilizing 8D nails (FF-N-105) (5315-010-6507); 16D nails (FF-N-105) (5315-010-6511); and 6D nails (FF-N-105) (5315-161-8607).		
21	Place twenty (20) rifle containers, as unit packaged above, in assembled shipping container.		
22	Secure lid with 8D nails (FF-N-105) (5315-010-6507).		
23	Apply steel strapping to shipping container (QQ-S-781) (8135-283-0669), $\%'' \times 172''$ (3 pcs.).		
24	Secure strapping with three (3) seals (8135-239-5293).		
25	The following marking shall be applied to each shipping container with minimum size 1" letters using, ink, marking, stencil, black (TT-I-559) (7510-161-0811): 1005-694-4123		
	Rifle, Caliber .22, Remington, Model 40X H-1 (M-12)		
	80 Each		
	Preserved on (month-day-year) for a maximum of 180 days		
	Gross Weight: 1,000 Cube: 58.699		
26	Preparation instructions sheets shall be completed and placed in a waterproof envelope (MIL-B-131) (8135-282-0565), size 10" x 12" and secured to the item/container in a conspicuous location.		
	container in a conspicuous recation.		
	c. Deprocessing.		
	Prior to placing this item in service, following receipt, deprocessing action will be in reverse of checklist above.		

# WWW.SURVIVALEBOOKS.COM Table A-31. Packaging Materials List

FSN	Item description	Unit of use qty
1005-288-3565	Swab, Small Arms Cleaning, 2½'' x 2½'', 1000 per package	3 ea.
1005-336-0225	Bore Tube, VCI treated, .19 O.D. x 28½"	l ea.
*1005-556-4174	Brush, Cleaning, Small Arms: Bore.	1 ea.
**5315-010-6507	Nail, General Purpose (FF-N-105) 8D, 2%" long, 50 pounds per carton	1 lb.
**5315-010-6511	Nail. General Purpose (FF-N-105) 16D 3¼" long, 50 pounds per carton	½ lb.
**5315-161-8607	Nail. General Purpose (FF-N-105), 6D, 1½" long, 50 pounds per carton	½ lb.
**5510-220-6078	Lumber Soft Wood (MM-L-751) 1" x 4"	8 bf.
**5510-220-6226	Lumber Soft Wood (MM-L-751) 4" x 4"	15 bf.
**5530-554-8709	Plywood, Soft Wood (NN-P-530) 34" x 48" x 96" Sheet	84½ sf.
6850-285-8012	Solvent, Dry Cleaning (P-D-680), 55 Gallon Drum	1 pt.
6850-753-4806	Cleaning Compound Solvent (MIL-C-372) 55 Gallon Drum	1 pt.
7510-161-0811	Ink, Marking, Stencil, Black (TT-I-559) 1 Gallon Can	(***)
7920-205-3570	Rag. Wining (DDD-R-30) 50 Pound Bale	(***)
*8135-132-9067	Fiberboard, Corrugated (PPP-F-320) 48" x 96" Sheet	$23\frac{1}{2}$ sf.
**8135-239-5293	Seal Strapping, Closed Type W/O Ears, ¾", 1.7812 x 0.8075 Wide 5,000 Per Box	3 ea.
8135-282-0565	Barrier Material, Water-Vaporproofed, Flexible (MIL-B-131) 36" x 200 Yard Roll	1% yd.
**8135-282-0565	Barrier Material, Water-Vaporproofed, Flexible (MIL-B-131) 36" x 200 Yard Roll	√3 yd.
**8135-283-0669	Strapping Steel Nailless (QQ-S-781) 3" x 0.023" 100 Pound Coil	40 ft.
8135-855-6969	Cushioning Material. Cellulosic (PPP-C-843), W' x 24'' x 167 Foot Package	3% ft.
*8135-855-6969	Cushioning Material, Cellulosic (PPP-C-843), $\frac{3}{4}$ x 24'' x 167 Foot Package	⅓8 ft.
8135-890-9873	Pressure Sensitive Tape (PPP-T-60) 2" x 60 Yard Roll	.   ⅔ yd.
*8135-890-9873	Pressure Sensitive Tape (PPP-T-60) 2" x 60 Yard Roll	.  3 yd.
8135-985-7242	Paper, Volatile, Packaging (MIL-P-3420) 36" x 100 Foot Roll.	.  2½ ft.
9150-281-2007	Corrosion, Preventative Compound, Lubricating Oil, General Purpose (VV-L-800) 55 Gallon	1¼ oz.
	Drum.	
9310-160-7858	Board, Stencil, UU-S-625 100 sh	_ (***)

Name	No. req'd	Material	Dimensions	FSN
Ends	2 2 1 1 4 4 3	Plywood Plywood Plywood Wood Wood	55'' x 41½'' x ¾''	5530-554-8709 5530-554-8709 5530-554-8709 5530-554-8709 5510-220-6078 5510-220-6078 5510-220-6226

<sup>\*</sup>Material specified for 4 Each rifles.

\*\*Material specified for 80 Each rifles.

\*\*\*These items will be required in addition to the packaging materials listed above and will be used as needed.

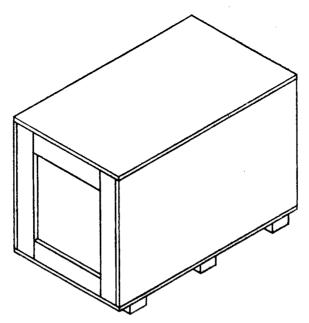


Figure A-31. Shipping container.

#### APPENDIX A-32

#### PREPARATION INSTRUCTIONS FOR SHIPMENT: SURFACE VESSEL TRANSPORT

	FSN 1005-711-6202	ITEM DESCRIPTION Bipod, Rifle: M2.	N		
PRESE	RVED:	(Month)	(Day)	(Year)	
PRESE	RVED FOR A	MAXIMUM OF 180 D	DAYS		

NOTE:

Function: Relates to instructions to be accomplished in preparation of the equipment for shipment.

For initials of mechanic or responsible processing personnel to indicate function has been Mech:

completed.

Insp:

For initials of inspector certifying that function has been completed as indicated by the mechanic

or processing personnel.

Step	Function	Mech	Insp
1 2 3	<ul> <li>a. Unit Responsibility.</li> <li>Assure that bipod is in operating condition.</li> <li>Deliver bipod to designated processing site.</li> <li>Unit commander or representative will remain with bipods until acceptance by responsible preservation site personnel.</li> </ul>		
	b. Cleaning, Preservation, Packaging, Packing and Marking.		
1	Disassemble bipod as necessary in preparation for cleaning.  Clean exterior surfaces of metal parts with cleaning rags (DDD-R-30) (7920-205-		
2	3570), saturated with solvent cleaning compound (MIL-C-372) (6850-753-4806).		
3	Further cleaning of metal parts shall be accomplished by complete immersion in dry cleaning solvent (P-D-680) (6850-285-8012), accompanied by scrubbing and agitation or with a solvent saturated cleaning rag (DDD-R-30) (7920-205-3570).		
4	Rinse parts with clean, dry cleaning solvent (P-D-680) (6850-285-8012).		
5	Drain and dry cleaned parts with dry compressed air or with wiping rags (DDD-R-30) (7920-205-3570). All cleaned surfaces shall be dried prior to preservation application.		
6	Apply general purpose lubricating oil (VV-L-800) (9150-281-2007), to all metallic surfaces by any applicable procedure. Excess oil shall be drained prior to packaging.		
7	Reassemble bipod.		
8	Wrap bipod with a piece of volatile paper (MIL-P-3420) (8135-985-7242), 12" x 18".		
9	Overwrap bipod with cushioning material (PPP-C-843) (8135-855-6969), 12" x 18".		
10	Secure cushioning material with pressure sensitive tape (PPP-T-60) (8135-890-9873), 2" x 6" (3 pieces required).		
11	Place ten (10) overwrapped bipods in a corrugated fiberboard box (PPP-F-320) (8135-132-9067), 12½" x 12½" x 11".		
12	Close box and seal center seams of top and bottom with pressure sensitive tape (PPP-T-60) (8135-890-9873), 2" x 16" (2 pieces required).		

following markings shall be applied to each unit container with ink, marking, encil, black (TT-I-559) (7510-161-0811): 1005-711-6202 Bipod, Rifle: M2 10 Each Preserved on (month-day-year) for a maximum of 180 days Gross Weight: 22.00 Cube: 1.124 emble a shipping container, 45%" x 39%" x 39%" (see Figure A-32) utilizing D nails (FF-N-105) (5315-010-6507), 6D nails (FF-N-105) (5315-161-8607), and 16D nails (FF-N-105) (5315-010-6511).  It is 36 bipod boxes, as unit packaged above, in assembled shipping container, 5%" x 39%" x 39%".		
Gross Weight: 22.00 Cube: 1.124 cmble a shipping container, 45%" x 39%" x 39%" (see Figure A-32) utilizing D nails (FF-N-105) (5315-010-6507), 6D nails (FF-N-105) (5315-161-8607), and 16D nails (FF-N-105) (5315-010-6511).  36 bipod boxes, as unit packaged above, in assembled shipping container.		
emble a shipping container, 45%" x 39%" x 39%" (see Figure A-32) utilizing D nails (FF-N-105) (5315-010-6507), 6D nails (FF-N-105) (5315-161-8607), and 16D nails (FF-N-105) (5315-010-6511).  K 36 bipod boxes, as unit packaged above, in assembled shipping container.		
x 36 bipod boxes, as unit packaged above, in assembled shipping container.		
$978 \times 9978 \times 9978$ .		
re lid with 8D nails (FF-N-105) (5315-010-6507).		
ly three (3) steel straps (QQ-S-781) (8135-283-0669), ¾" x 170" (3 pieces quired).		
re strapping with three (3) seals, 3" (8135-239-5293).		
following markings shall be applied to each shipping container with minimum ze 1" letters, using ink, marking, stencil, black (TT-I-559) (7510-161-0811): 1005-711-6202  Bipod, Rifles: M2 360 Each  Preserved on (month-day-year) for a maximum of 180 days		
paration instructions sheet shall be completed and placed in a waterproof velope (MIL-B-131) (8135-282-0565), 10" x 12" and secured to the item/ ntainer in a conspicuous location.		
qref tell a PC a vn — el	e strapping with three (3) seals, ¾" (8135–239–5293).  collowing markings shall be applied to each shipping container with minimum of 1" letters, using ink, marking, stencil, black (TT–I–559) (7510–161–0811): 005–711–6202  Sipod, Rifles: M2  60 Each  Preserved on (month-day-year) for a maximum of 180 days  Gross Weight: 990.00 Cube: 50.455  ration instructions sheet shall be completed and placed in a waterproof elope (MIL–B–131) (8135–282–0565), 10" x 12" and secured to the item/	e strapping with three (3) seals, ¾" (8135-239-5293).  collowing markings shall be applied to each shipping container with minimum of 1" letters, using ink, marking, stencil, black (TT-I-559) (7510-161-0811):  collowing markings shall be applied to each shipping container with minimum of 1" letters, using ink, marking, stencil, black (TT-I-559) (7510-161-0811):  collowing markings shall be applied to each shipping container with minimum of 1" letters, using ink, marking, stencil, black (TT-I-559) (7510-161-0811):  collowing markings shall be applied to each shipping container with minimum of 1" letters, using ink, marking, stencil, black (TT-I-559) (7510-161-0811):  collowing markings shall be applied to each shipping container with minimum of 1" letters, using ink, marking, stencil, black (TT-I-559) (7510-161-0811):  collowing markings shall be applied to each shipping container with minimum of 1" letters, using ink, marking, stencil, black (TT-I-559) (7510-161-0811):  collowing markings shall be applied to each shipping container with minimum of 1" letters, using ink, marking, stencil, black (TT-I-559) (7510-161-0811):  collowing markings shall be applied to each shipping container with minimum of 1" letters, using ink, marking, stencil, black (TT-I-559) (7510-161-0811):  collowing markings shall be applied to each shipping container with minimum of 1" letters, using ink, marking, stencil, black (TT-I-559) (7510-161-0811):  collowing markings shall be applied to each shipping container with minimum of 1" letters, using ink, marking, stencil, black (TT-I-559) (7510-161-0811):  collowing markings shall be applied to each shipping container with minimum of 1" letters, using ink, marking, stencil, black (TT-I-559) (7510-161-0811):  collowing markings shall be applied to each shipping container with minimum of 1" letters, using ink, marking, stencil, black (TT-I-559) (7510-161-0811):  collowing markings shall be applied to each shipping container with minimum of 180 days  collowing markings shall be applied to eac

Table A-32. Packaging Materials List

FSN	Item description	use qty Unit of
**5315-010-6507 **5315-010-6511 **5315-161-8607 **5510-220-6078 **5510-220-6226 **5530-554-8709 6850-285-8012 6850-753-4806 7510-161-0811 7920-205-3570 *8135-132-9067 **8135-239-5293 *8135-282-0565 **8135-283-0669 8135-855-6969 8135-890-9873 *8135-890-9873 8135-985-7242 9150-281-2007	Lumber, Soft Wood (MM-L-751) 4" x 4"	73 sr. 1½ oz. ½ oz. (***) (***) (***) 8½ sf. 3 ea. ½ yd. 42½ ft. ½ yd. ½ yd. ½ ft.

\*Material requirements for 10 each bipods.

\*\*Material requirements for 360 each bipods.

\*\*These items will be required in addition to the packaging materials listed above and will be used as needed.

Name	Qty. req'd	Material	Dimensions	FSN
Ends	2 2 1 1 3 4 4		39\%'' x 39\%'' x \\ 34\'' \\ 48\\%'' x 39\\%'' x \\ 34\'' \\\ 48\\%'' x 40\\%'' x \\ 34\'' \\\ 48\\%'' x 40\\%'' x \\ 34\'' \\\ 4'' x 4'' x 40\\%'' x \\ 34\'' \\\ 1'' x 4'' x 38\\%'' \\\ 1'' x 4'' x 31\\%'' \\\ 1'' x 4'' x 31\\%'' \\\ 1'' x 4'' x 31\\%'' \\\ 1'' x 4'' x 31\\%'' \\\ 1'' x 4'' x 31\\%'' \\\ 1'' x 4'' x 31\\%'' \\\ 1'' x 4'' x 31\\%'' \\\ 1'' x 4'' x 31\\%'' \\\ 1'' x 4'' x 31\\%'' \\\ 1'' x 4'' x 31\\%'' \\\ 1'' x 4'' x 31\\%'' \\\ 1 \\ 1 \\ 1 \\ 1 \\ 1 \\ 1 \\ 1 \	5530-554-8709 5530-554-8709 5530-554-8709 5530-554-8709 5510-220-6226 5510-220-6078 5510-220-6078

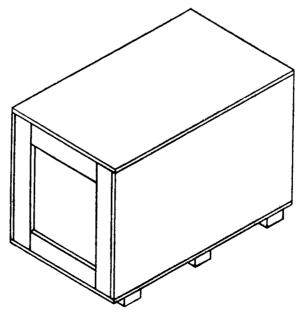


Figure A-32. Shipping container.

#### APPENDIX A-33

	FSN ITEM DESCRIPTION		
	□ 1005-713-9823 Machine Gun, 7.62MM: M60.		
	☐ 1005-909-3002 Machine Gun, 7.62MM: M60D.		
PRE	SERVED:		
I IVI	(Month) (Day) (Year)		
PRE	SERVED FOR A MAXIMUM OF 180 DAYS		
NOT		0 1.	
	Function: Relates to instructions to be accomplished in preparation of the equipment Mech: For initials of mechanic or responsible processing personnel to indicate completed.		
	Insp: For initials of inspector certifying that function has been completed as indicate or processing personnel.	ed by the	mechanic
Step	Function	Mech	Insp
	77 ' D		
1	a. Unit Responsibility.  Assure that weapon is in operating condition prior to movement to processing site.		
$\overset{1}{2}$	Certify that weapon and containers are free of ammunition.		
3	Deliver weapon to designated processing site.		
4	Unit Commander or representative will remain with weapon until acceptance by		
	responsible preservation site personnel.		
	b. Cleaning, Preservation, Packaging, Packing, and Marking.		
	WARNING		
	Before cleaning and packaging, Be Sure Weapon Is Clear. Do not actuate trigger until weapon has been cleared. Inspect chamber to in-	1	
	sure that it is empty and check to see that no ammunition is in position to be introduced. Avoid having live ammunition in vicinity of work area.		
1	Disassemble weapon as necessary in preparation for cleaning.	ı	
$\frac{1}{2}$	Clean exterior surfaces of metal parts with a rag (DDD-R-30) (7920-205-3570)	l	
3	saturated with solvent, cleaning compound (MIL-C-372) (6850-753-4806). Clean barrel bore, chamber and heavy contaminants of exterior metal surfaces with		
J	snug fitting bristle brushes (1005-556-4174) and (1005-690-3115) saturated with		
	solvent cleaning compound (MIL-C-372) (6850-753-4806). Use rod furnished as "special tools".	f	
4	Further cleaning of metal parts shall be accomplished by complete immersion in	ı	
	dry cleaning solvent (P-D-680) (6850-285-8012) accompanied by scrubbing and	!	
_	agitation or with a solvent saturated wiping rag (DDD-R-30) (7920-205-3570).	: !	
5 e	Rinse parts with clean dry cleaning solvent (P-D-680) (6850-285-8012).	ı	
6	Drain and dry cleaned parts with dry compressed air or wiping rags (DDD-R-30) (7920-205-3570). The barrel bore and chamber shall be dried with cleaning swabs (1005-288-3565). All cleaned surfaces shall be dried prior to preservation application.		
7	Apply general purpose lubricating oil (VV-L-800) (9150-281-2007) to all metallic	l	
•	surfaces by any applicable procedure. Excess oil shall be drained prior to packaging.	l	
8	Reassemble weapon with the exception of the barrel assembly.	i	

Step	Function	Mech	Insp
9	Wrap weapon with a piece of volatile paper (MIL-P-3420) (8135-985-7242) 24" x 36".		
10	Overwrap weapon with cushioning material (PPP-C-843) (8135-855-6969) 24" x 36".		
11	Secure overwrap with pressure sensitive tape (PPP-T-60) (8135-890-9873) 2" x 6" (4 pieces required).		
12	Place overwrapped weapon into a barrier bag (MIL-B-131) (8135-282-0565) 16" x 40".	į	
13	Close bag by heat sealing.		
14	Insert a VCI treated bore tube (1005-336-0225) into bore of the barrel assembly bending protruding portion over the muzzle end.		
15	Wrap barrel assembly with a piece of volatile paper (MIL-P-3420) (8135-985-7242) 20" x 36".		
16	Overwrap barrel assembly with cushioning material (PPP-C-843) (8135-855-6969) 20" x 36".		
17	Secure overwrap with pressure sensitive tape (PPP-T-60) (8135-890-9873) 2" x 6" (3 pieces required).		
18	Place overwrapped barrel assembly into a barrier bag (MIL-B-131) (8135-282-0565) 14" x 35".		
19	Close bag by heat sealing.		
20	Place bagged barrel assembly and weapon in a corrugated fiberboard box (PPP-F-320) (8135-132-9067) 33" x 8½" x 8½".		
21	Close box and seal with pressure sensitive tape (PPP-T-60) (8135-890-9873) 2" x 36" (2 pieces required).		
22	The following markings shall be applied to each unit container with ink, marking, stencil, black (TT-I-559) (7510-161-0811) using weight specified below for each FSN:		
	Federal Stock Number Item description		
	1 Each		
	Preserved on (month-day-year) for a maximum of 180 days Gross Weight: Cube 1.570:		
	FSN: Wt		
	1005-713-9823		
	1005-909-300227. 75		
23	Assemble shipping container, 45½" x 36½" x 34". For Bill of Material (See Figure A-33) utilizing 6D (FF-N-105) (5315-161-8607), 8D (FF-N-105) (5315-010-6507) and 16D (FF-N-105) (5315-010-6511) nails.		
24	Pack 20 machine gun boxes as unit packaged above in assembled shipping container, 45½" x 36½" x 34".		
25	Secure lid with 8D (FF-N-105) (5315-010-6507) nails.		
26	Apply strapping (QQ-S-781) (8135-283-0669) 3" x 480".		
<b>27</b>	Secure strapping with seals (8135–239–5293) (3 required).		
28	The following marking shall be applied to each shipping container with minimum size 1" letters using ink, marking, stencil, black (TT-I-559) (7510-161-0811) us-		
	ing weight specified below for each FSN.  Federal Stock Number		
	Item description 20 Each		
	Preserved on (month-day-year) for a maximum of 180 days Gross Weight: Cube: 41.728		
	FSN: Wt		
	1005-713-9823 642.00		
	1005-909-3002617. 00		

TM 750-136

## WWW.SURVIVALEBOOKS.COM

Step	Function	Mech	Insp
29	Preparation instructions sheet shall be completed and placed in a waterproof envelope (MIL-B-131) (8135-282-0565) size 10" x 12" and secured to the item container in a conspicuous location.		
	<ul> <li>c. Deprocessing.</li> <li>Prior to placing this item in service, following receipt, deprocessing action will be in reverse of checklist above.</li> </ul>		

#### Table A-33. Packaging Materials List

FSN	Item description	Unit or use qty
1005-288-3565	Swab, Small Arms Cleaning, 2½" x 2½", 1,000 Per Package	3 ea.
1005 - 336 - 0225	Tube, Bore, VCI Treated, 19 O.D. x 28½"	
*1005-556-4174	Brush, Cleaning, Small Arms: Bore	1 ea.
*1005-690-3115	Brush, Cleaning, Small Arms: Chamber	1 ea.
*5315-010-6507	Nail, General Purpose (FF-N-105), 8D, 2¾" Long, 50 Pounds Per Carton	1 lb.
*5315-010-6511	Nail, General Purpose (FF-N-105), 16D, 3¼" Long, 50 Pounds Per Carton	½ lb.
*5315-161-8607	Nail, General Purpose (FF-N-105), 6D, 11/4" Long, 50 Pounds Per Carton	⅓ lb.
*5510-220-6078	Lumber, Soft Wood (MM-L-751), 1" x 4"	6¼ bf.
*5510-220-6226	Lumber, Soft Wood, 4" x 4" (MM-L-751)	
*5530-554-8709	Plywood, Soft Wood (NN-P-530), 3/11 x 4811 x 9611 Sheet	65% sf
6850-285-8012	Solvent, Dry Cleaning (P-D-680), 55 Gallon Drum	1 pt.
6850-753-4806	Cleaning Compound Solvent (MIL-C-372), 55 Gallon Drum	
7510-161-0811	Ink, Marking, Stencil, Black (TT-I-559), 1 Gallon Can	(**)
7920-205-3570	Rag, Wiping (DDD-R-30), 50 Pound Bale	(**)
8135-132-9067	Fiberboard, Corrugated (PPP-F-320), 48" x 96" Sheet	10⅓ sf
*8135-239-5293	Seal, Strapping, Closed Type W/O Ears ¾'', 1.7812 x 0.8075 Wide, 5,000 Per Box	3 ea.
8135-282-0565	Barrier Material, Water-Vaporproofed, Flexible (MIL-B-131), 36" x 200 Yard Roll	1¾ yd.
*8135-282-0565	Barrier Material, Water-Vaporproofed, Flexible (MIL-B-131), 36" x 200 Yard Roll	
*8135-283-0669	Strapping, Steel, Nailless (QQ-S-781), 3/" x 0.023", 100 Pound Coil	<b>40</b> ft.
8135-855-6969	Cushioning Material Cellulosic (PPP-C-843), ¾" x 24" x 167 Foot Package	5 ft.
8135-890-9873	Pressure Sensitive Tape (PPP-T-60), 2 x 60 Yard Roll	3¼ yd
8135-985-7242	Paper, Volatile, Packaging (MIL-P-3420), 36 x 100 Foot Roll	3¾ ft.
9150-281-2007	Corrosion, Preventative Compound, Lubricating Oil, General Purpose (VV-L-800), 55 Gallon Drum.	
9310-160-7858	Board, Stencil (UU-S-625), 100 sh.	(**)

Name	No. req'd	Material	Dimensions	FSN
Ends	2	Plywood	36½'' x 34'' x ¾''	5530-554-870
Sides	2	Plywood	48½" x 34" x ¾"	5530-554-870
Тор	1	Plywood	48½" x 38" x ¾"	_ 5530-554-8709
Bottom	1	Plywood	48½" x 38" x ¾"	_ 5530-554-870
Skids	3	Wood	4" x 4" x 38"	5510-220-622
Cleats	4	Wood	1'' x 4'' x 33¾''	5510-220-607
Cleats	4	Wood	1" x 4" x 291/8"	5510-220-607

<sup>\*</sup>Material Requirements for 20 each Machine Guns.

\*\*These items will be required in addition to the packaging materials listed above and will be used as needed.

# WTMV5W36SURVIVALEBOOKS.COM

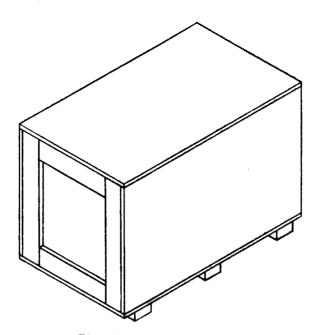


Figure A-33. Shipping container.

#### APPENDIX A-34

	FSN ITEM DESCRIPTION		_
	☐ 1005-714-2393 Machine Gun Cal30 Browning M1919 A4 Flexible.		
PRE	SERVED:(Month) (Day) (Year)		
PRE NOT	SERVED FOR A MAXIMUM OF 180 DAYS		
	Function: Relates to instructions to be accomplished in preparation of the equipment Mech:  For initials of mechanic or responsible processing personnel to indicate completed.		
	Insp: For initials of inspector certifying that function has been completed as indicate or processing personnel.	ed by the	mechanic
Step	Function	Mech	Insp
	a. Unit Responsibility.		
1	Assure that weapon and equipment are in good operating condition.		
$\frac{2}{3}$	Certify that weapon is free of ammunition in gun barrels, magazines and containers.  Deliver complete weapon to designated processing site.		
4	Unit Commander, or representative, will remain with equipment until acceptance by responsible preservation site personnel.		
	b. Cleaning, Preservation, Packaging, Packing, and Marking.		
	WARNING		
	Before cleaning and packaging, Be Sure Weapon Is Clear. Do not actuate trigger until weapon has been cleared. Inspect chamber to insure that it is emptn and check to see that no ammunition is in position to be introduced. Avoid having live ammunition in vicinity of		
1	work area.  Disassemble weapon as necessary to accomplish desired cleaning. Remove handle		
2	assembly operating slide for packaging purposes.  Clean all metallic surfaces by wiping with rag (DDD-R-30) (7920-205-3570) saturated with cleaning solvent (MIL-C-372) (6850-753-4806).		
3	Clean barrel bore and chamber with swabs (1005–288–3565) saturated with bore cleaner (MIL-C-372) (6850–753–4806).		
4	Clean surfaces of parts having burned powder residue with a metallic bristle brush (1005–556–4174) saturated with bore cleaner (MIL-C-372) (6850–753–4806). Use rod furnished as "special tools".		
5	After cleaning with (MIL-C-372) (6850-753-4806) rinse with a dry cleaning solvent (P-D-680) (6850-285-8012).		
6	Drain and dry with compressed air or wiping rag (DDD-R-30) (7920-205-3570) changing drying position as necessary to accomplish thorough draining.		
7	Dry gun barrel and chambers with swabs (1005-288-3565).		
8	All surfaces, of machine gun, shall be thoroughly dried prior to preservation.		
9 10	Preserve all metallic surfaces with preservative oil (VV-L-800) (9150-281-2007). Completely drain off excess oil prior to reassembly and packaging.		
11	Insert a bore tube, volatile corrosion inhibitor (1005–336–0225) into barrel bore,		
	extending tube one inch beyond barrel end and crimp over.		
12	Wrap retracting slide handle assembly in paper, volatile packaging (MIL-P-3420) (8135-985-7242), size 3" x 5".		

## WTMV5W136SURVIVALEBOOKS.COM

Step	Function	$\mathbf{Mech}$	Insp
13	Wrap a piece of paper, volatile packaging (MIL-P-3420) (8135-985-7242) 4" x 12"		
10	around barrel jacket.		
14	Secure wrapped handle assembly securely to wrapped barrel jacket with (PPP-T-60) (8135-890-9873) tape, 2" x 12".		
15	Wrap machine gun in paper volatile packaging (MIL-P-3420) (8135-985-7242) size 24'' x 53''.		
16	Cushion wrapped machine gun with cellulosic material (PPP-C-843) (8135-855-6969) size 24" x 53".		
17	Secure cushioning with tape (PPP-T-60) (8135-890-9873) 2" x 20" (5 pieces required).		
18	Locate cushioned machine gun into a bag (MIL-B-131) (8135-282-0565) size, 14" x 53".		
19	Heat seal bag reducing the air volume in the bag to a practical minimum.		
20	Fabricate a fiberboard box 48%" x 9" x 6", inside dimensions (8135–132–9067) (PPP–F–320).		
21	Cushioning material three (3) thickness (MIL-C-7769) (8135-132-9568), size 6" x 9", shall be located in each end of the container.		
22	Cushioning material two (2) thickness 9" x 43" (MIL-C-7769) (8135-132-9568) shall be located in bottom of fiberboard container.		
23	Locate bagged and cushioned machine gun in cushioned container.		
24	Locate two (2) additional pieces of cushioning material 9" x 43" (MIL-C-7769) (8135-132-9568) on top of wrapped machine gun.		
25	Close container with (PPP-T-60) (8135-890-9873) tape, 2" x 51" (2 pieces required).		
26	Apply three (3) girthwise straps of filament reinforced pressure sensitive tape (PPP-T-97) (8135-582-4772) 1" x 36" (3 pieces required).		
27	Apply the following information on each fiberboard container with stencil ink (TT-I-559) (7510-161-0811):		
	1005-714-2393		
	Machine Gun Cal30 M1914A4		
	1 Each		
	Preserved on (month-day-year) for a maximum of 180 days Gross weight: 40 Cube: 1.75		
28	Assemble exterior shipping container, 50" x 38"," x 32"," I.D. (See fig. A-34) with 8D nails (FF-N-105) (5315-010-6507) and apply skids with 10D nails (FF-N-105) (5315-010-6509).		
29	Pack twenty (20) machine guns in assembled shipping container.		
30	Close container with 8D nails (FF-N-105) (5315-010-6507).		
31	Apply three (3) steel straps girthwise around shipping container (QQ-S-781) (8135–283-0669), 3" x 157" (3 pieces required).		
32	Secure strapping with seals (8135–239–5293) (3 each).		
33	Apply the following marking in 1" letters, in cleated plywood box with stencil ink (TT-I-559) (7510-161-0811):		
	1005-714-2393		
	Machine Gun Cal30 M1914A4 20 Each		
	Preserved on (month-day-year) for a maximum of 180 days Gross weight: 990 Cube: 46.231		

Step	Function	Mech	Insp
34	Preparation instructions sheet shall be completed and placed in a waterproof envelope (MIL-B-131) (8135-282-0565) size 10" x 12" and secured to the item container in a conspicuous location.		
	c. Deprocessing.  Prior to placing this item in service, following receipt, deprocessing action will be in reverse of check list above.		

#### Table A-34-1. Packaging Materials List

FSN	Item description	Unit of use
1005–288–3565	Swab, Small Arms Cleaning, 2½" x 2½" 1,000 per package	10 ea.
1005-336-0225	Bore Tube VCI treated	1 ea.
*1005-556-4174	Brush, Cleaning, Small Arms Bore	1 ea.
*5315-010-6507	Nail, General Purpose (FF-N-105) 8D, 2\%'' Long, 50 pounds per carton	1 lb.
*5315-010-6509	Nail, General Purpose (FF-N-105) 10D, 2\%'' long, 50 pounds per carton	½ lb.
*5510-220-6078	Lumber, Soft Wood (MM-L-751) 1" x 4"	7½ bf.
*5510-220-6194	Lumber, Soft Wood (MM-L-751), 2" x 4"	4 bf.
*5530-554-8709	Plywood, Soft Wood (NN-P-530) 3/4" x 48" x 96" sheet	68 sf.
6850-285-8012	Solvent, Dry Cleaning (P-D-680) 55 Gallon Drum	1 pt.
6850-753-4806	Cleaning Compound Solvent (MIL-C-372) 55 gallon drum	1 pt.
7510-161-0811	Ink, Marking, Stencil, Black (TT-I-559) 1 gallon can	( <b>**</b> ).
7920-205-3570	Rag, Wiping (DDD-R-30) 50 pound bale	( <b>**</b> ).
8135-132-9067	Fiberboard, Corrugated (PPP-F-320), 48" x 96" sheet	$12\frac{1}{2}$ sf.
8135-132-9568	Cushioning, Bound Fiber (MIL-C-7769) 24" x 72" sheet.	6 ft.
*8135-239-5293	Seal, Strapping, Closed Type W/O Ears, 34", 1.7812 x 0.8075 wide 5,000 per box	3 ea.
8135-282-0565	Barrier Material, Water-Vaporproofed Flexible (MIL-B-131) 36" x 200 yard roll	1¼ yd.
*8135-282-0565	Barrier Material, Water-Vaporproofed Flexible (MIL-B-131) 36" x 200 yard roll	¾ yd.
*8135-283-0669	Strapping, Steel, Nailless (QQ-S-781) 3" x 0.023", 100 pound coil	40 ft.
8135-582-4772	Filament-Reinforced Tape, Pressure Sensitive (PPP-T-97), 1" x 60" yard roll.	3  yd.
8135-855-6969	Cushioning Material, Cellulosic (PPP-C-843), 34" x 24" x 167 foot package	4½ ft.
8135-890-9873	Pressure, Sensitive Tape (PPP-T-60), Type IV, 2" wide	6 yd.
8135-985-7242	Paper, Volatile, Packaging (MIL-P-3420), 36" x 100 foot roll	3 ft.
9150-281-2007	Corrosion, Preventative Compound, Lubricating Oil, General Purpose (VV-L-800) 55 gallon drum.	1 pt.
9310-160-7858	Board, Stencil, UU-S-625 100 sh	(**).

Name	No. req'd	Material	Dimensions	FSN
Ends	2 4 4 2 1 1 3	Wood	53'' x 39¾''' x ¾''	5510-220-6078 5510-220-6078 5530-554-8709 5530-554-8709 5530-554-8709

<sup>\*</sup>Material requirements for 20 machine guns.
\*\*These items will be required in addition to the packaging materials listed above and will be used as needed.

# WTMV5W36SURVIVALEBOOKS.COM

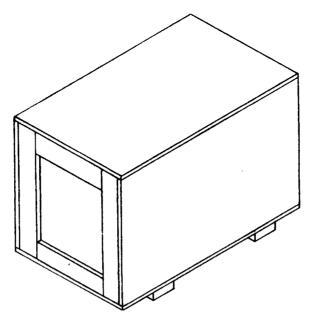


Figure A-34. Shipping Container.

#### APPENDIX A-35

#### PREPARATION INSTRUCTIONS FOR SHIPMENT: SURFACE VESSEL TRANSPORT

FSN  1005–716–2946	ITEM DESCRIPTION Machine Gun, Caliber .30: M37.		
PRESERVED: (Month	(Day)	(Year)	
PRESERVED FOR A MA		(1000)	

NOTE:

Function: Relates to instructions to be accomplished in preparation of the equipment for shipment.

For initials of mechanic or responsible processing personnel to indicate function has been

completed.

Insp:

For initials of inspector certifying that function has been completed as indicated by the mechanic

or processing personnel.

Step	Function	Mech	Insp
1 2 3 4	<ul> <li>a. Unit Responsibility.</li> <li>Assure that weapon and equipment are in good operating condition.</li> <li>Certify that weapon is free of ammunition in gun barrels, magazines and containers.</li> <li>Deliver complete weapon to designated processing area.</li> <li>Unit commander or representative will remain with equipment until acceptance by responsible preservation site personnel.</li> </ul>	:	
	b. Cleaning, Preservation, Packaging, Packing and Marking.	,	
	WARNING		
	Before cleaning and packaging, Be Sure Weapon Is Clear. Do not actuate trigger until weapon has been cleared. Inspect chamber to insure that it is empty and check to see that no ammunition is in position to be introduced. Avoid having live ammunition in vicinity of work		
1	area.  Disassemble weapon as necessary to accomplish desired cleaning.		
2	Clean all metallic surfaces by wiping with rag (DDD-R-30) (7920-205-3570) saturated with cleaning solvent (MIL-C-372) (6850-753-4806).		
3	Clean barrel bore and chamber with swabs (1005–288–3565) saturated with bore cleaner (MIL-C-372) (6850–753–4806).		
4	Clean surfaces of parts having burned powder residue with a metallic brush (1005–556–4174) saturated with bore cleaner (MIL-C-372) (6850–753–4806). Use rod furnished as "special tools".		
5	After cleaning with bore cleaner (MIL-C-372) (6850-753-4806) rinse with a dry cleaning solvent (P-D-680) (6850-285-8012).		
6	Drain and dry with compressed air or wiping rag (DDD-R-30) (7920-205-3570) changing drying position as necessary to accomplish thorough draining.		
7	Dry barrel bore and chamber with swabs (1005-288-3565).		
8	All cleaned surfaces of machine gun shall be thoroughly dried prior to preservation.		
9	Preserve all metallic surfaces with preservative oil (VV-L-800) (9150-281-2007).		
10	Completely drain off all excess oil prior to reassembly and packaging.		
11	Insert a bore tube volatile corrosion inhibitor (1005-336-0225) into barrel bore extending tube one inch beyond barrel end and crimp over.		

# WtW5W36SURVIVALEBOOKS.COM

Step	Function	Mech	Insp
12	Wrap machine gun with barrel attached in paper volatile packaging (MIL-P-3420)		
13	(8135–985–7242), size 24" x 48".  Wrapped gun shall be cushioned with cellulosic material (PPP–C–843) (8135–855–		
14	6969), 24" x 48".		
15	Secure cushioning with tape (PPP-T-60) (8135-890-9873), 2" x 14" (5 pieces). Locate wrapped and cushioned gun into a bag (MIL-B-131) (8135-282-0565) size 14" x 48".		
16	Heat seal bag reducing the air volume in the bag to a practical minimum.		
17	Locate bagged gun into a fiberboard box size 42%" x 9" x 6" I.D. (8135–132–9067).		
18	Cushioning 3 thickness of size 6" x 9" (6 required) shall belocated in each end of the container (MIL-C-7769) (8135-132-9568).		
19	Cushioning (MIL-C-7769) (8135-132-9568) 2 thicknesses of material 9" x 36" shall be used in bottom of container.		
20	Locate wrapped and cushioned machine gun in cushioned container.		
21	Locate two (2) additional pieces of cushioning material 9" x 36" (MIL-C-7769) (8135-132-9568) on top of the wrapped machine gun.		
22	Close container with tape (PPP-T-60) (8135-890-9873) 2" x 46" (2 pieces required).		
23	Locate two (2) pieces of filament reinforced pressure sensitive tape girthwise (PPP-T-97) (8135-582-4772) 1" x 36" (2 pieces required).		
24	Apply the following marking on each container with stencil ink (TT-I-559) (7510-161-0811):		
	Federal Stock Number		
	Item description		
	1 Each		
	Preserved on (month-day-year) for a maximum of 180 days Gross Weight: 33.5 Cube: 1.54		
25	Assemble exterior shipping container 43½" x 39½" x 38¾" (see fig. A-35) with 8D nails (FF-N-105) (5315-010-6507), nails 6D (FF-N-105) (5315-161-8607) and for skids, use 10D nails (FF-N-105) (5315-010-6509).		
26	Pack 24 Machine Guns into the assembled shipping container.		
27	Close container as specified with 8D nails (FF-N-105) (5315-010-6507).		
28	Apply steel straps (QQ-S-781) (8135-283-0671) girthwise around container, 171" x 1\%'' (3 required).		
29	Secure strapping with seals (8135–239–5294) (3 required).		
30	Apply the following marking in 1" letters on the shipping container with stencil ink (TT-I-559) (7510-161-0811):		
	Federal Stock Number		
	Item description 24 each		
	Preserved on (month-day-year) for a maximum of 180 days Gross weight: 981 Cube: 43.589		
31	Preparation instructions sheet shall be completed and placed in a waterproof en-		
	velope (MIL-B-131) (8135-282-0565) 10" x 12" and secured to the item/container in a conspicuous location.		
	c. Deprocessing.	-	111
	Prior to placing this item in service, following receipt, deprocessing action will be in reverse of checklist above.		

Table A-35. Packaging Materials List

FSN	Item description	Unit of use qty
1005–288–3565	Swap Small Arms (Jewining, 279 A 279 1,000 1 of 1 domago = = = = = = = = = = = = = = = = = = =	10 ea. 1 ea.
1005-336-0225	Bore Tube, volatile inhibitor (WILL-1, 9420) 6.13 6. E. x 20/2	1 ea.
*1005-556-4174	Britch Cleaning Small Arills, Durgananananananananananananananananananan	1 ea. 1 lb.
*5315-010-6507	Nail General Phrhose (Fr - N-100), aD, 2/8 Dong, but out of Cartonian and Cartonian and Cartonian and Cartonian and Cartonian and Cartonian and Cartonian and Cartonian and Cartonian and Cartonian and Cartonian and Cartonian and Cartonian and Cartonian and Cartonian and Cartonian and Cartonian and Cartonian and Cartonian and Cartonian and Cartonian and Cartonian and Cartonian and Cartonian and Cartonian and Cartonian and Cartonian and Cartonian and Cartonian and Cartonian and Cartonian and Cartonian and Cartonian and Cartonian and Cartonian and Cartonian and Cartonian and Cartonian and Cartonian and Cartonian and Cartonian and Cartonian and Cartonian and Cartonian and Cartonian and Cartonian and Cartonian and Cartonian and Cartonian and Cartonian and Cartonian and Cartonian and Cartonian and Cartonian and Cartonian and Cartonian and Cartonian and Cartonian and Cartonian and Cartonian and Cartonian and Cartonian and Cartonian and Cartonian and Cartonian and Cartonian and Cartonian and Cartonian and Cartonian and Cartonian and Cartonian and Cartonian and Cartonian and Cartonian and Cartonian and Cartonian and Cartonian and Cartonian and Cartonian and Cartonian and Cartonian and Cartonian and Cartonian and Cartonian and Cartonian and Cartonian and Cartonian and Cartonian and Cartonian and Cartonian and Cartonian and Cartonian and Cartonian and Cartonian and Cartonian and Cartonian and Cartonian and Cartonian and Cartonian and Cartonian and Cartonian and Cartonian and Cartonian and Cartonian and Cartonian and Cartonian and Cartonian and Cartonian and Cartonian and Cartonian and Cartonian and Cartonian and Cartonian and Cartonian and Cartonian and Cartonian and Cartonian and Cartonian and Cartonian and Cartonian and Cartonian and Cartonian and Cartonian and Cartonian and Cartonian and Cartonian and Cartonian and Cartonian and Cartonian and Cartonian and Cartonian and Cartonian and Cartonian and Cartonian and Cartonian and Cartonian and Cartonian and Cartonian and Cartonian and Cartonian and Cartonian and Cartonian an	
*5315-010-6509		½ lb.
*5315-161-8607	Nail, General Purpose (FF-N-105), 6D, 1%" Long, 50 Pounds Per Carton	1 lb.
*5510-220-6078	Lumber, Soft Wood (MM-L-751) 1" x 4"	9¼ bf.
*5510-220-6194	Lumber Sett weed 1919 - 1711 2 A T	6 bf.
*5530-554-8709	Plywood, Soft Wood (NN-P-530), 3/1 x 48" x 96" Sheet	53 sf.
6850-285-8012		1 pt.
6850-753-4806	Cleaning Compound, Solvent (MIL-C-372), 55 Gallon Drum	1 pt.
7510-161-0811	Ink, Marking, Stencil, Black (TT-I-559) 1 Gallon Can	(**)
7920-205-3570	Rag, Wiping (DDD-R-30), 50 Pound Bale	(**)
8135-132-9067	Fiberhoard Corrugated (PPP-F-320), 48" x 96" Sheet.	11½ st.
8135-132-9568	Cushioning Bound Fiber (MIL-C-7769), 24" x 72" Sheet	5 ft.
*8135-239-5294	Soal Strepping 11/1/ 1 000 per Box	3 ea.
8135-282-0565	Barrier Material Water-Vaporproofed, Flexible (MIL-B-131), 36" x 200 Yard Roll	11/8 yd.
*8135-282-0565	Barrier Material Water-Vaporproofed, Flexible (MIL-B-131), 36" x 200 Yard Roll	⅓ ya.
*8135-283-0671	Strenning Steel Nailless (OO-S-781), 14" x 0.035", 90 Pound Coil	42 ft.
8135-582-4772	Filament Reinforced Pressure Sensitive Tape (PPP-T-97), 1" x 60 Yard Roll.	2  yds.
8135-855-6969	Cushioning Material, Cellulosic (PPP-C-843), 3" x 24" x 167 Foot Package	4 ft.
8135-890-9873	Program Sensitive Tane (PPP-T-60), 2" x 60 Yard Roll	2% yus.
8135-985-7242	Paper Volatile Packaging (MIL-P-3420) 36" x 100 Foot Roll.	2% ft.
9150-281-2007	Corrosion, Preventative Compound, Lubricating Oil, General Purpose (VV-L-800), 55 Gallon	1 pt.
9100-201-2001	Drum	
9310-160-7858	Board, Stencil, UU-S-625 100 sh	(**)

Name	No. req'd	Material	Dimensions	FSN
Ends	2 4 4 2 1 1 3	Wood Plywood	1" x 4" x 32"	5530-554-8709 5510-220-6078 5510-220-6078 5530-554-8709 5530-554-8709 5530-554-8709 5510-220-6226

<sup>\*</sup>Material requirements for 24 machine guns.

\*\*These items will be required in addition to the packaging materials listed above and will be used as needed.

# 

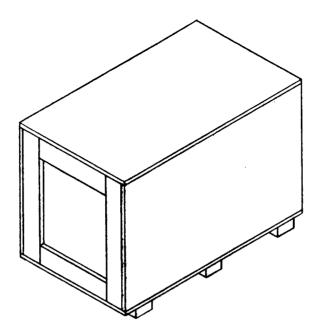


Figure A-35. Shipping Container.

### APPENDIX A-36

	FSN	ITEM DESCRIPTION		
Γ	1005-726-5666 Revolver, Cal .:	38, 2 Inch Barrel.		
Ī	$\overline{\square}$ 1005–726–5687 Revolver, Cal .:	38, 4 Inch Barrel.		
	☐ 1005–726–5786 Revolver, Cal .	38, 2 Inch Barrel.		
	☐ 1005–937–5839 Revolver, Cal .	38, 4 Inch Barrel.		
	☐ 1005–937–5840 Revolver, Cal.	38, 2 Inch Barrel.		
PRE	CSERVED:	(Day) (Year)		
DDE	CSERVED FOR A MAXIMUM OF 18	(-25)		
NOT		O DA 10		
NOI.	Function: Roletes to instructions to be a	ccomplished in preparation of the equipment	for shipm	ient.
	Mech: For initials of mechanic or r	responsible processing personnel to indicate	function 1	has been
	completed.			
J	Insp: For initials of inspector certifyi	ng that function has been completed as indicate	ed by the 1	mechanic
	or processing personnel.			
	Step Fun	ection	Mech	$_{ m Insp}$
	a. Unit Responsibility.			
1	Assure that weapon is in good operating	g condition.	i	
$\overline{2}$	Certify that weapon, magazines, and	containers are free of ammunition and ex-		
	plosives.			
3		ls and equipment, will be delivered to desig-		
	nated processing site.	ll remain with equipment until acceptance by		
4	responsible preservation site personn	al		
	Tesponsione preservation site personn			
	b. Cleaning, Preservation, Packaging, Fe	acking and Marking.		
		ARNING		
	Before cleaning and packaging	BE SURE WEAPON IS CLEAR.		
	Do not actuate trigger until wea	pon has been cleared. Inspect chamber		
	to insure that it is empty and o	check to see that no ammunition is in		
	position to be introduced. Avoid	having live ammunition in vicinity of		
	work area.	1. 1. 11 manch cleaning		
1	Disassemble weapons as necessary to a	y parts having heavy contaminants with a		İ
2	Clean barrel bore, chamber, and any	aturated with solvent cleaning compound		
	(MIL-C-372), (6850-753-4806). Use	e rod furnished as "special tools."		
3	Remove cleaner from bore using swab	, small arms cleaning, size $2\frac{1}{2}$ x $2\frac{1}{2}$ (1005–		
J	288-3565).			
4	Further cleaning of all surfaces shall be	e accomplished by complete immersion, or, by		
	wiping with rag, wiping (DDD-R-	30) (7920-205-3570) saturated with solvent,		
		5-8012), accompanied by scrubbing and		
	agitation.	949		
5	7 Position parts to allow complete drain	age. ning $(P-D-680)$ $(6850-285-8012)$ , to remove		
6	residues.	ming (2 2 000) (0001 200 11 //		i.
7	Drain and dry with compressed air, or	r, wipe with rag wiping (DDD-R-30), (7920-		
	205-3570).			1

Step	Function	Mech	Insp
8	Cleaning of canvas, webbing, synthetic materials, and wood, shall be by any process,		
	or combination of processes which will accomplish thorough cleaning without		
0	damage to the item(s). Clean by brushing, wiping, etc. Reassemble weapon.		
9 10			
	Metallic surfaces of weapons shall be coated with corrosion preventative compound, lubricating oil, general purpose (VV-L-800) (9150-281-2007), applied by dipping.		
11	Drain excess oil from weapon, changing draining position as necessary to accomplish thorough drainage.		
12	Wrap pistol with a 12" x 18" piece of paper, volatile, packaging (MIL-P-3420) (8135-985-7242).		
13	Place each wrapped pistol in a 12" x 12" bag (MIL-B-131) (8135-282-0565).		
14	Close bag by heat sealing.		
15	Place sealed bag in a corrugated fiberboard box (PPP-F-320) (8135-132-9067) 83" x 63" x 2".		
16	Fill void space of box with cushioning material, cellulosic (PPP-C-843) (8135-855-6969) 12" x 12".		
17	Seal the top center seam of box with tape, pressure sensitive (PPP-T-60) (8135-890-9873) 2" x 12".		
18	The following marking shall be applied to each unit container with ink, marking, stencil, black (TT-I-559) (7510-161-0811), using weight, specified below for		
	each Federal stock number:		
	Federal Stock Number		
	Item description		
	1 Each		
	Preserved on (month-day-year) for a maximum of 180 days		
	Gross Weight: Cube: .090		
	1005-726-5666	}	
	1005-726-5687 3. 01		
	1005-726-5786 2. 65		
	1005-937-5839		
^	1005-937-58402.65	Ī	
19	Assemble a cleated plywood shipping container, 36" x 27%" x 24%", in accordance with figure A-36, using 8D nails (FF-N-105) (5315-010-6507), 10D nails (FF-N-105) (5315-010-6509) and 6D nails (FF-N-105) (5315-161-8607).		
0	Place 150 pistols, unit packaged as above, in a shipping container, figure A-36.		
21	Close shipping container with 8D nails (FF-N-105) (5315-010-6507).		
22	Secure shipping container with three (3) pieces of steel strapping (QQ-S-781) (8135-283-0669), %" x 120" long.		
23	Secure steel strapping with three seals, ¾" (8135–239–5293).		
24	The following markings shall be applied to each shipping container, with minimum		
	size 1" letters, using ink, marking, stencil, black (TT-I-559) (7510-161-0811)		
	using weight, specified below:		
	Federal Stock Number		
	Item Name	İ	
	150 Each		
	Preserved on (month-day-year) for a maximum of 180 days		
	Gross Weight: Cube: 18.73		
	FSN: Weight		
	1005-726-5666495, 00		
	1005-726-5687566. 00		
	1005-726-5786495, 00		
	1005-937-5839 566. 00		
	1005-937-5840495. 00	1	

Step	Function	Mech	Insp
25	Preparation instructions sheet shall be completed and placed in a waterproof envelope (MIL-B-131) (8135-282-0565), 10" x 12" and secured to the item/container in a conspicuous location.		
	c. Deprocessing.  Prior to placing this item in service, following receipt, deprocessing action will be in reverse of check list above.		

#### Table A-36. Packaging Materials List

FSN	Item description	Unit of use
1005-288-3565	Swab, Small Arms Cleaning, 272 x 272, 1,000 per package	1 ea. 1 ea.
*1005-903-1296	Brigh Cleaning Small Aribs	
**5315-010-6507	Nail General Phrhose (Fr-N-103), 3D, 278 Bg., 30 I dands per current	⅓ lb.
**5315-010-6509	Nail, General Purpose (FF-N-105), 10D, 2\%'' Lg., 50 Pounds per Carton	1/10 lb.
**5315-161-8607	Nail. General Purpose (FF-N-105), 6D, 1\(\frac{1}{2}''\) Lg., 50 Pounds per Carton	⅓ lb.
**5510-220-6078	Lumber Soft Wood (MM-L-751), 1" x 4"	5 bf.
**5510-220-6214	Lumber Soft Wood (MM-I-751), 3" x 4"	10 bf.
**5530-554-8709	Plywood, Soft Wood (NN-P-530), 3/" x 48" x 96" Sheet	39 sf.
6850-285-8012	Solvent, Dry Cleaning (P-D-680), 55 Gallon Drum	ı pı.
6850-753-4806	Cleaning Compound, Solvent (MIL-C-372), 55 Gallon Drum	1 pt.
7510-161-0811	Ink. Marking, Stencil, Black (TT-I-559) 1 Gallon Can	(***)
7920-205-3570	Rag Wining (DDD-R-30), 50 Pound Bale	(***)
8135-132-9067	Fiborhoard Corrugated (PPP-F-320) 48" x 96" Sheet	$2\frac{1}{4}$ sf.
**8135-239-5293	Seal Stranning Closed Type W/O Ears, 3/1/2, 1.7812 x 0.8075 Wide, 5,000 per Box	3 ea.
8135-282-0565	Barrier Material Water-Vaporproofed, Flexible (MIL-B-131), 36" x 200 Yard Roll.	¼ yd.
**8135-282-0565	Barrier Material Water-Vaporproofed, Flexible (MIL-B-131), 36" x 200 Yard Roll	$\frac{1}{3}$ yd.
**8135-283-0669	Stranning, Steel, Nailless (QQ-S-781), 3/11 x 0.02311, 100 Pound Coil	30 ft.
8135-855-6969	Cushioning Material, Cellulosic (PPP-C-843), 34" x 24" x 167 Foot Package	½ ft.
8135-890-9873	Pressure Sensitive Tane (PPP-T-60), 2" x 60 Yard Roll	$\frac{1}{3}$ yd.
8135-985-7242	Paper Volatile Packaging (MIL-P-3420) 36" x 100 Foot Roll.	½ ft.
9150-281-2007	Corrosion, Preventative Compound, Lubricating Oil, General Purpose (VV-L-800), 55 Gallon	⅓ oz.
5150 <b>2</b> 01 <b>2</b> 001	Drum	
9310-160-7858	Board, Stencil, UU-S-625 100 sh	(***)

Name	Qty req'd	Material	Dimensions	FSN
Ends	2 2 1 1 4 4 2	Plywood Plywood	27¾'' x 24¼'' x ¾'' 39'' x 24¾'' x ¾'' 39'' 29¼'' x ¾'' 39'' x 29¼'' x ¾'' 1'' x 4'' x 24¼'' 1'' x 4'' x 20½'' 3'' x 4'' x 29¼''	5530-554-8709 5530-554-8709 5530-554-8709 5530-554-8709 5510-220-6078 5510-220-6214

<sup>\*</sup>Material requirements for 20 pistols.

\*\*Material requirements for 150 pistols.

\*\*\*These items will be required in addition to the packaging materials listed above and will be used as needed.

# WAW544/36SURVIVALEBOOKS.COM

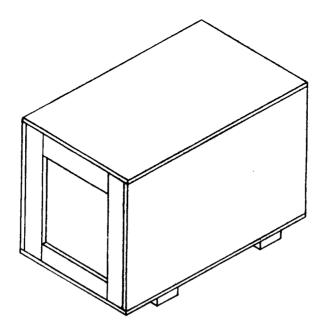


Figure A-36. Shipping container.

#### APPENDIX A-37

	FSN ITEM DESCRIPTION  1005-903-0751 Machine Gun, 7.62MM, M134.		
PRES	SERVED:		
PRES	SERVED FOR A MAXIMUM OF 180 DAYS E:		
I	Function: Relates to instructions to be accomplished in preparation of the equipment Mech:  For initials of mechanic or responsible processing personnel to indicate from completed.  For initials of inspector certifying that function has been completed as indicate or processing personnel.	function l	nas beer
Step	Function	Mech	Insp
	a. Unit Responsibility.		
1	Assure that weapon and equipment are in operating condition prior to movement to processing site.		
2	Certify that weapon, magazines and containers are free of ammunition.  Deliver weapon, complete with tools and equipment, to designated processing site.		
3 4	Unit Commander, or representative, will remain with weapons until acceptance by responsible preservation site personnel.		
	b. Cleaning, Preservation, Packaying, Packing, and Marking.		
	WARNING		
	Before cleaning and packaging, BE SURE WEAPON IS CLEAR. Do not actuate trigger until weapon has been cleared. Inspect chamber to insure that it is empty and check to see that no ammunition is in position to be introduced. Avoid having live ammunition in vicinity of work area.		
1	Disassemble weapon as necessary prior to cleaning.		
2	Clean barrel bore, chamber and any parts subjected to burned powder residues, with a metallic brush (1005–556–4174) saturated with solvent cleaning compound (MIL-C-372) (6850–753–4806). Use rod furnished as "special tools".	ĺ	
3	Further cleaning of all metal parts shall be accomplished by complete immersion in solvent (P-D-680) (6850-285-8012), accompanied by scrubbing and agitation, or with solvent saturated rags (DDD-R-30) (7920-205-3570).		
4	Rinse parts with clean solvent (P-D-680) (6850-285-8012).		
5	Drain and dry cleaned parts with dry compressed air, or with rags (DDD-R-30) (7920-205-3570).		
6	The barrel bore and chamber shall be dried with swabs (1005–288–3565).		
7	Cleaning of canvas, webbing, synthetic materials and wood, shall be by any process, or combination of processes, which will accomplish thorough cleaning without damage to the item(s). Clean by brushing, wiping, etc.		
8	Reassemble weapon.		
9	Metallic surfaces of weapons shall be coated with corrosion preventative compound (VV-L-800) (9150-281-2007), applied by dipping.		

# WMV5W36SURVIVALEBOOKS.COM

Step	Function	$\mathbf{Mech}$	Insp
10	Drain excess oil from weapon changing draining position as necessary to accomplish thorough drainage.		
11	Insert a VCI treated bore tube (1005-336-0225) into barrel bore and bend protruding portion over the muzzle end.		
12	Wrap weapon in a piece of volatile paper (MIL-P-3420) (8135-985-7242) size 24" x 36".		
13	Secure wrap with tape (PPP-T-60) (8135-890-9873), size 2" x 6" (3 pieces required).		
14	Assemble the unit container, 33½" x 7½" x 7¾" (see figure A-37-2) with 8D nails (FF-N-105) (5315-010-6507) and 6D nails (FF-N-105) (5315-161-8607).		
15	Place wrapped weapon in the unit container and apply a strip of cushioning material (PPP-C-843) (8135-855-6969), size 2" x 50", between wood blocking and the item (see fig. A-37-2 for wood blocking).		
16	Secure blocking with 6D nails (FF-N-105) (5315-161-8607).		
17	Secure lid of container with 8D nails (FF-N-105) (5315-010-6507).		
18	The following marking shall be applied to each shipping container with minimum		
	size 1" letters, using ink, marking, stencil, black (TT-I-559) (7510-161-0811):		
	1005-903-0751		
	Machine Gun, 7.62MM, M134		
	1 Each		
l	Preserved on (month-day-year) for a maximum of 180 days		
	Gross Weight: 26.00 Cube: 1.77		
19	Assemble a shipping container 36¾" x 36¾" x 28" (fig. A-37-2) with 8D nails (FF-N-105) (5315-010-6507), 10D nails (FF-N-105) (5315-010-6509) and 6D nails (FF-N-105) (5315-161-8607).		
20	Place twelve unit containers in shipping container.		
21	Secure lid with 8D nails (FF-N-105) (5315-010-6507).	Ì	
22	Apply steel strapping (QQ-S-781) (8135-283-0669) ¾" x 142" (2 pieces required).		
23	Secure strapping with seals (8135–239–5293).		
24	The following marking shall be applied to each shipping container with minimum		
	size 1" letters, using ink, marking, stencil, black (TT-I-559) (7150-161-0811):		
	1005-903-0751		
	Machine Gun, 7.62MM, M134		
	12 Each		
	Preserved on (month-day-year) for a maximum of 180 days		
	Gross Weight: 457.00 Cube: 27.62		
25	Preparation instructions sheets shall be completed and placed in a waterproof envelope (MIL-B-131) (8135-282-0565), size 10" x 12" and secured to the item/container in a conspicuous location.		
	c. Deprocessing.		
	Prior to placing the item in service following receipt, deprocessing action, in reverse, of checklist must be completed.		

Table A-37. Packaging Materials List

FSN	Item description	Unit of use qty
1005-288-3565	Swab, Sman Arms Occaring, 2/2 x 2/2 , 1000 1 or 1 donney	6 ea.
1005-336-0225	Tube, Dore, you include, it is a soft	6 ea.
1005-556-4174	Brush, Cleaning, Small Arms, Bore	3 ea.
5315-010-6507	Nail, General Purpose (FF-N-105) 8D, 2%" Long, 50 Pounds per Carton	⅓ lb.
*5315-010-6507	Nail. General Purpose (FF-N-105) 8D, 2%" Long, 50 Pounds per Carton	% lb.
*5315-010-6509	Nail. General Purpose (FF-N-105) 10D, 2%" Long, 50 Pounds per Carton	⅓ lb.
5315-161-8607	Nail. General Purpose (FF-N-105) 6D, 1%" Long, 50 Pounds per Carton.	⅓ lb.
*5315-161-8607	Nail. General Purpose (FF-N-105) 6D, 1%" Long, 50 Pounds per Carton	¾ lb.
5510-220-6078	Lumber, Soft Wood (MM-L-751) 1" x 4"	⅓ bf.
*5510 -220-6078	Lumber, Soft Wood (MM-L-751) 1" x 4"	6⅓ bf
5510-220-6200	Lumber, Soft Wood (MM-L-751), 2'' x 10''	1¾ bf.
5510-220-6214	Lumber, Soft Wood (MM-L-751), 3" x 4"	6¼ bf.
5530-554-8709	Plywood, Soft Wood (NN-P-530), 34" x 48" x 96" Sheet.	$9\frac{1}{2}$ sf.
*5530-554-8709	Plywood, Soft Wood (NN-P-530), 34" x 48" x 96" Sheet	50  sf.
*8135-282-0565	Barrier Material, Water-vaporproofed, Flexible (MIL-B-131), 36" x 200 Yard Roll.	<u> ነ</u> ሄ yd.
6850-285-8012	Solvent, Dry Cleaning (P-D-680), 55 Gallon Drum	1 qt.
6850-753-4806	Cleaning Compound Solvent (MIL-C-372), 55 Gallon Drum	1 qt.
7510-161-0811	Ink. Marking, Stencil, Black (TT-I-559), 1 Gallon Can	(**)
7920-205-3570	Rag. Wiping (DDD-R-30), 50 Pound Bale	(**)
*8135-239-5293	Seal, Strapping, Closed Type W/O Ears, 3/11, 1.7812 x 0.8075 Wide 5,000 per Box	2 ea.
*8135-283-0669	Strapping, Steel, Nailless (QQ-S-781), 3/4" x 0.023", 100 Pound Coil	25 ft.
8135-855-6969	Cushioning Material, Cellulosic (PPP-C-843), 3/4" x 24" x 167 Foot Package	⅓ ft.
8135-890-9873	Pressure Sensitive Tape (PPP-T-60), 2" x 60 Yard Roll.	½ yd.
8135-985-7242	Paper, Volatile, Packaging (MIL-P-3420), 36" x 100 Foot Roll	2 ft.
9150-281-2007	Corrosion, Preventative Compound, Lubricating Oil, General Purpose (VV-L-800) 55 Gallon Drum.	1 qt.
9310-160-7858	Board, Stencil, UU-S-625 100 sh	(**)

\*Material requirements for 12 weapons.

Name	Qty req'd	Material	Dimensions	FSN
EndSide	2 2 1 1 8 1	WoodPlywoodPlywoodPlywoodPlywoodPlywoodPlywoodPlywood	7½'' x 7¾'' x 2'' 36¾'' x 7¾'' x ¾'' 36¾'' x 9'' x ¾'' 36¾'' x 9'' x ¾'' 7¾'' x 1¾'' x 1'' 7½'' x 3¾'' x ¾'' 7½'' x 3¾'' x ¾''	5510-220-6200 5530-554-8709 5530-554-8709 5530-554-8709 5510-220-6078 5530-554-8709 5530-554-8709

<sup>\*\*</sup>These items will be required in addition to the packaging materials listed above and will be used as needed.

# Wilwiskis SURVIVALEBOOKS.COM

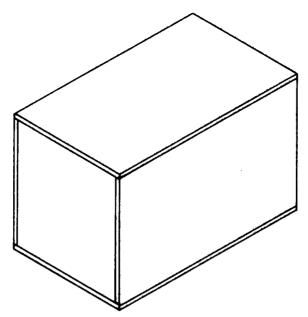
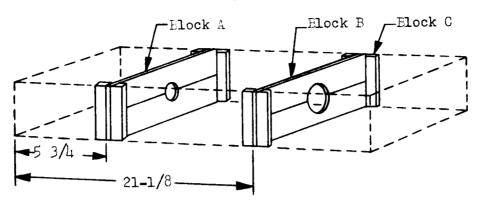
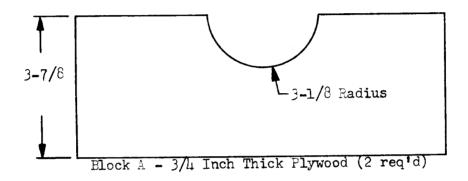
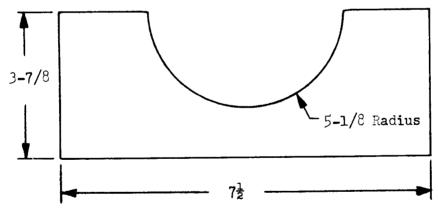


Figure A-37-1. Unit container.

BLOCK C =  $1-5/8 \times 3/4 \times 7-3/4 (8 \text{ Req'd})$ 







Block B - 3/4 Inch Thick Plywood (2 Req\*d)

Figure A-37-2. Unit container blocking.

Bill of Materials

Namo	Qty req'd	Material	Dimensions	FSN
EndSide	2 2 1 1 4 4 2	Plywood Plywood Plywood Wood Wood	36¼'' x 28'' x ¾'' 39¾'' x 28'' x ¾'' 39¾'' x 37¾'' x ¾'' 39¾'' x 37¾'' x ¾'' 27¾'' x 4'' x 1'' 29'' x 4'' x 1'' 37¾'' x 4'' x 3''	5530-554-8709 5530-554-8709 5530-554-8709 5530-554-8709 5510-220-6078 5510-220-6214

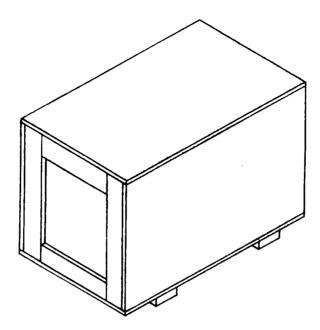


Figure A-37-3. Shipping container.

#### APPENDIX A-38

[	FSN ITEM DESCRIPTION  1005-930-5595 Submachinegun, 5.56MM, CAR-15, W/E.		
PRE	SERVED: (Month) (Day) (Year)		
DDT	(Month) (Day) (Year) SERVED FOR A MAXIMUM OF 180 DAYS		
NOT			
]	Function: Relates to instructions to be accomplished in preparation of the equipment Mech: For initials of mechanic or responsible processing personnel to indicate f completed.  Insp: For initials of inspector certifying that function has been completed as indicate or processing personnel.	uncuon .	nas been
Step	Function	Mech	Insp
	a. Unit Responsibility.  Assure that weapon and equipment are in operating condition prior to movement to		
1	processing site.		
2	Certify that weapon, magazines, and containers are free of ammunition.		
3	Deliver weapon, complete with tools and equipment, to designated processing site.		
4	Unit Commander or representative will remain with weapons until acceptance by responsible preservation site personnel.		
	b. Cleaning, Preservation, Packaging, Packing, and Marking.	ı	
	WARNING		
	Before cleaning and packaging, BE SURE WEAPON IS CLEAR.		
	Do not actuate trigger until weapon has been cleared. Inspect cham-		
	ber to insure that it is empty and check to see that no ammunition is		
	in position to be introduced. Avoid having live ammunition in vicinity		
1	of work area. Disassemble weapon, as necessary, prior to cleaning.		
$rac{1}{2}$	Clean barrel bore, chamber, and any parts subjected to burned powder residues,		
_	with a metallic brush (1005-903-1296) saturated with solvent cleaning com-		
	pound (MIL-C-372) (6850-753-4806). Use rod furnished as "special tools."		
3	Further cleaning of all metal parts shall be accomplished by complete immersion		İ
	in solvent (P-D-680) (6850-285-8012), accompanied by scrubbing and agita-		
	tion or with solvent saturated rags (DDD-R-30) (7920-205-3570).  Rinse parts with clean solvent (P-D-680) (6850-285-8012).		
$\frac{4}{5}$	Drain and dry cleaned parts with dry compressed air, or with rags (DDD-R-30)		
9	(7920-205-3570).		
6	The barrel bore and chamber shall be dried with swabs (1005–288–3565).		
7	Cleaning of canvas, webbing, synthetic materials, and wood shall be by any process		
	or combination of processes which will accomplish thorough cleaning without		
	damage to the item(s). Clean by brushing, wiping, etc.		
8	a la la la la la la la la la la la la la		
9	Metallic surfaces of weapons shall be coased with corrosion provonced to composite (AVV 1 equal (0.150 281 2007) applied by dipping		

## WTW/SWI3SURVIVALEBOOKS.COM

Step	Function	Mech	Insp
10	Drain excess oil from weapon, changing draining position as necessary to accomplish thorough drainage.		
11	Insert ½" VCI treated bore tube (1005-336-0225) into barrel bore and bend protruding portion over the muzzle end.		
12	Wrap weapon with a piece of volatile paper (MIL-P-3420) (8135-985-7242) size 20" x 36".		
13	Insert wrapped weapon in a bag (MIL-B-131) (8135-282-0565) size 13" x 34".		
14 15	Clean sling by brushing or by wiping with rags (DDD-R-30) (7920-205-3570). Fold sling and wrap with a piece of volatile paper (MIL-P-3420) (8135-985-7242), size 9" x 9".		
16	Insert sling into bag with weapon, step 14.		
17	Close bag by heat sealing.		
18	Wrap bagged weapon with cushioning material (PPP-C-843) (8135-855-6969), size 24" x 36".		
19	Secure cushioning in place with tape (PPP-T-60) (8135-890-9873) 2" x 36".		
20	Place 4 packaged weapons, alternated in 2 layers, in a fiberboard box (PPP-F-320) (8135-132-9067), size 29½" x 14" x 9". Separate each layer with 1 piece of fiberboard (PPP-F-320) (8135-132-9067) 14" x 29".		
21	Clean, dry, preserve and package Basic Issue Items in accordance with Table A-38-2, and as specified herein.		
22	Place all magazines (item 1, table A-38-2) together and wrap with a piece of barrier material (MIL-B-121) (8135-226-3124), 10" x 16".		
23	Secure wrap with tape (PPP-T-60) (8135-890-9873) 2" x 4", (3 pieces required).		
24	Wrap items 2, 3, and 4 (table A-38-2) with a piece of volatile paper (MIL-P-3420) (8135-985-7242) 4" x 12".		
25	Fold item 5 (table A-38-2) and secure with tape (PPP-T-60) (8135-890-9873), 2" x 10".		
26	Insert 4 sets of basic issue items in unit container.		
27	Cover packaged basic issue items with cushioning (PPP-C-843) (8135-855-6969), 12" x 24".		
28	Seal the center seams of top and bottom of the container with tape (PPP-T-60) (8135-890-9873), 2" x 32", (2 pieces required).		
29	The following marking shall be applied to each unit container with ink, marking, stencil, black (TT-I-559) (7510-161-0811): 1005-930-5595		
	Submachinegun, 5.56MM, CAR-15, W/E 4 Each		
	Preserved on (month-day-year) for a maximum of 180 days Gross Weight: 45.00 Cube: 2.391		
30	Assemble a shipping container, 30¼" x 29¼" x 28¾" (see fig. A-38) with 8D nails (FF-N-105) (5315-010-6507), 10D nails (FF-N-105) (5315-010-6509) and 6D nails (FF-N-105) (5315-161-8607).	ĺ	
31	Place 6 unit containers in shipping container.		
2	Secure lid with 8D nails (FF-N-105) (5315-010-6507).		
33	Apply steel strapping (QQ-S-781) (8135-283-0669), "x" x 130" (2 pieces required)		
54	Secure strapping with seals, $\%$ (8135–239–5293) (2 required).		
35	The following marking shall be applied to each shipping container with minimum size 1" letters, using ink, marking, stencil, black (TT-I-559) (7510-161-0811):		
	1005-930-5595 Submachinegun, 5.56MM, CAR-15, W/E 24 Each		
	Preserved on (month-day-year) for a maximum of 180 days Gross Weight: 386.00 Cube: 19.443		

Step	Function	Mech	Insp
36	Preparation instructions sheets shall be completed and placed in a waterproof envelope (MIL-B-131) (8135-282-0565), size 10'' x 12'' and secured to the item/container in a conspicuous location.		
	c. Deprocessing.  Prior to placing this item in service following receipt, deprocessing action will be in reverse of check list above.		

Table A-38-1. Packaging Materials List

FSN	Item description	Unit of use qt
1005-288-3565	Swab, Small Arms, Cleaning, 2½" x 2½", 1,000 per Package	3 ea.
***1005-336-0225	Bore Tube, VCI Treated, .19 O.D. x 28½"	
*1005-903-1296	Brush, Cleaning	1 ea.
*5315-010-6507	Nail, General Purpose (FF-N-105), 8D, 23/6" Lg., 50 Pound Carton	½ lb.
*5315-010-6509	Nail, General Purpose (FF-N-105), 10D, 278" Lg., 50 Pound Carton	
*5315-161-8607	Nail, General Purpose (FF-N-105), 6D, 17/8" Lg., 50 Pound Carton	½ lb.
*5510-220-6078	Lumber, Soft Wood (MM-L-751) 1" x 4"	6 bf.
*5510-220-6214	Lumber, Soft Wood (MM-L-751), 3'' x 4''	51/8 bf.
*5530-554-8709	Plywood, Soft Wood (NN-P-530), 3/11 x 4811 x 9611 Sheet	38½ sf.
6850-285-8012	Solvent, Dry Cleaning (P-D-680), 55 Gallon Drum	1 pt.
6850-753-4806	Cleaning Compound Solvent (MIL-C-372) 55 Gallon Drum	
7510-161-0811	Ink, Marking, Stencil, Black (TT-I-559), 1 Gallon Can	(****)
7920-205-3570	Rag, Wiping (DDD-R-30), 50 Pound Bale	(****)
**8135-13 <b>2</b> -906 <b>7</b>	Fiberboard, Corrugated (PPP-F-320), 48" x 96" Sheet	7½ sf.
8135-226-3124	Barrier Material, Greaseproof, Waterproof Flexible (MIL-B-121) 36" x 200 Yard Roll	⅓ yd.
*8135-239-5293	Seal, Strapping, Closed Type W/O Ears, ¾'', 1.7812 x 0.8075 Wide, 5000 per Box	2 ea.
8135-282-0565	Barrier Material, Water-Vaporproofed, Flexible (MIL-B-131) 36" x 200 Yard Roll	
*8135-282-0565	Barrier Material, Water-Vaporproofed, Flexible (MIL-B-131) 36" x 200 Yard Roll	⅓ yd.
*8135-283-0669	Strapping, Steel, Nailless (QQ-S-781) 1/4" x 0.023", 100 Pound Coil	21¾ ft.
8135-855-6969	Cushioning Material, Cellulosic (PPP-C-843), ¾" x 24" x 167 Feet per Package	3 ft.
**8135-855 <b>-6969</b>	Cushioning Material, Cellulosic (PPP-C-843), ¾'' x 24'' x 167 Feet per Package	1 ft.
8135-890-9873	Pressure Sensitive Tape (PPP-T-60), 2" x 60 Yard Roll	1¾ yd.
**8135-890-9873	Pressure Sensitive Tape (PPP-T-60), 2" x 60 Yard Roll	1¾ yd.
8135-985-7242	Paper, Volatile, Packaging (MIL-P-3420), 36" x 100 Foot Roll	2 ft.
9150-281-2007	Corrosion, Preventative Compound, Lubricating Oil, General Purpose (VV-L-800), 55 Gallon Drum.	
9310-160-7858	Board, Steneil, UU-S-625 100 sh	(****)

<sup>\*</sup>Material requirements for 24 weapons.
\*\*Material requirements for 4 weapons.
\*\*\*Material requirements for 2 weapons.

<sup>\*\*\*\*</sup>These items will be required in addition to the packaging materials listed above and will be used as needed.

### Wh. SURVIVALEBOOKS. COM

#### Table A-38-2. Preservation for Basic Issue Items

Item No.	Item description	Qty Req'd	Cleaning	Drying	Preser- vative	Con- tainer	Con- tainer size	Con- tainer class	Mech	Insp
1 2 3 4 5	MagazineAssy	7 1 1 1	C-3 C-3 C-3 C-3** C-1	D-1 (*) (*) D-1 (*)						

#### EXPLANATION OF CODES

- C-1 Any applicable method not injurious to the item. Normally accomplished by wiping with a dry rag (DDD-R-30) (7920-205-3570).
- C-3 Wipe or scrub item with a rag (DDD-R-30) (7920-205-3570) saturated with drycleaning solvent (P-D-680) (6850-285-8012), or dip in solvent and brush clean.
- D-1 Wipe with clean rag (DDD-R-30) (7920-205-3570) to insure removal of solvent.
- P-9 Apply a light coat of corrosion preventative compound, lubricating oil, general purpose (VV-L-800) (9150-281-2007) by dipping or brushing.
- P-18 Wrap item with paper volatile corrosion inhibitor (MIL-P-3420) (8135-985-7242). Place dull side of material to the inside and foil side to outside.
- P-19 Apply a light coat of corrosion preventive compound (MIL-C-16173) (8030-526-1604) by dipping or brushing. Allow to dry before handling.
  - \*Dry by using dry compressed air.

CONTAINERS:

\*\*Disassemble cleaning rod prior to cleaning operations.

#### NOTE

E-Bag—Fabricated from (MIL-B-131) (8135-282-0565).

Box—Fabricated from (PPP-F-320) (8135-132-9067).

Bag closure—Heat Seal.

Box closure—RSC Cartons: Seal the center seams of top and bottom with tape (PPP-T-60) (8135-890-9873). OPF Cartons: Seal the top center seam with tape (PPP-T-60) (8135-890-9873).

Name	No. Req'd	Material	Dimensions	FSN
EndsSides	2 2 1 1 4 4 2	Plywood	33¼'' x 30¾'' x ¾'' 33¼'' x 30¾'' x ¾''	5530-554-8709 5530-554-8709 5530-554-8709 5530-554-8709 5510-220-6078 5510-220-6078 5510-220-6214

TM 750-136

# WWW.SURVIVALEBOOKS.COM

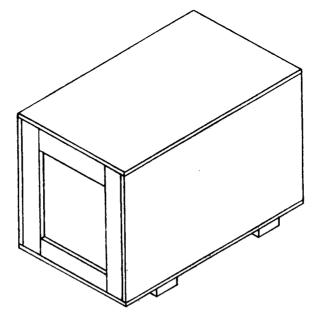


Figure A-38. Shipping Container.

#### APPENDIX A-39

	FSN ITEM DESCRIPTION  1005-937-8777 Rifle, 7.62 Millimeter, M14, W/Felescope M84 and Mount, W	$^{\prime\prime}/\mathbf{E}.$	
PRES	SERVED: (Month) (Day) (Year)		
PRES	SERVED FOR A MAXIMUM OF 180 DAYS		
N	Function: Relates to instructions to be accomplished in preparation of the equipment:  Mech: For initials of mechanic or responsible processing personnel to indicate f completed.	unction	nas been
1	insp: For initials of inspector certifying that function has been completed as indicate or processing personnel.		
Step	Function	Mech	Insp
1	<ul> <li>a. Unit Responsibility.</li> <li>Assure that the weapon is in operating condition proir to movement to processing site.</li> </ul>		
$\begin{bmatrix} 2\\3\\4 \end{bmatrix}$	Certify that weapon, magazines and containers are free of ammunition.  Deliver weapon, complete with tools and equipment to designated processing site.  Unit commander or representative will remain with weapons until acceptance by responsible preservation site personnel.		
	b. Cleaning, Preservation, Packaging, Packing, and Marking.		
	WARNING		
	Before cleaning and packaging, BE SURE WEAPON IS CLEAR. Do not actuate trigger until weapon has been cleared. Inspect chamber to insure that it is empty and check to see that no ammunition is in position to be introduced. Avoid having live ammunition in vicinity of work area.		
1	Remove telescope and mount.		
$\frac{2}{3}$	Disassemble weapon, as necessary, in preparation for thorough cleaning. Clean exterior surfaces of metal parts with a rag (DDD-R-30) (7929-205-3570), saturated with solvent cleaning compound (MIL-C-372) (6850-753-4806).		
4	Clean barrel bore, chamber and heavy contaminants of exterior metal surfaces with a snug fitting bristle brushes (1005–556–4174) (1005–690–8441), saturated with solvent cleaning compound (MIL–C–372) (6850–753–4806). Use rod furnished as "special tools".		
5	Further cleaning of metal parts shall be accomplished by complete immersion in dry-cleaning solvent (P-D-680) (6850-285-8012), accompanied by scrubbing and agitating or with a solvent-saturated rag (DDD-R-30) (7920-205-3570).		
6 7	Rinse parts with clean dry-cleaning solvent (P-D-680) (6850-285-8012).  Drain and dry clean parts with dry compressed air or with wiping rags, (DDD-R-30) (7920-205-3570). The barrel bore and chamber shall be dried with clean swabs, (1005-288-3565). All clean surfaces shall be dried prior to preservative application.		

# Wilws SURVIVALEBOOKS.COM

Step	Function	Mech	Insp
8	Cleaning of canvas, webbing, synthetic materials, and wood shall be by any process		
	or combination of processes which will accomplish thorough cleaning without		
_	damage to the item(s) (brushing, wiping, etc.)		
9	Apply general purpose lubricating oil (VV-L-800) (9150-281-2007), to all metallic		
10	surfaces by any applicable procedure. Excess oil shall be drained prior to packaging		
10	Insert a VCI treated bore tube (1005-336-0225), into bore of barrel bending pro-		
11	truding portion over the muzzle end.		
11	Wrap weapon with a piece of volatile paper (MIL-P-3420) (8135-985-7242), 18" x 48".		
12	Wrap sling, Item 1 (table A-39-2), with volatile paper (MIL-P-3420) (8135-985-		
	7242), 8" x 12".		
13	Insert weapon and sling in a barrier bag (MIL-B-131) (8135-282-0565), 12" x 50".		
14	Close bag by heat sealing.		
15	Wipe telescope clean with cleaning rags (DDD-R-30) (7920-205-3570).		
16	Clean mount with solvent saturated rag (DDD-R-30) (7920-205-3570), allowing		
17	adequate draining and drying time before packaging.		
- '	Cover lenses of telescope with lens paper (NNN-P-40) (6640-224-7758), (2 pieces required).		
18	Secure in place with pressure sensitive tape (PPP-T-60) (8135-890-9873), 2" x 8"		
	(2 pieces required).		
19	Wrap telescope with cushioning material (PPP-C-843) (8135-855-6969), 12" x 24"		
	(2 pieces required).		
20	Secure cushioning with pressure sensitive tape (PPP-T-60) (8135-890-9873), 2" x 6"		
21	(4 pieces required).		
$\frac{21}{22}$	Wrap mount with a piece of volatile paper (MIL-P-3420) (8135-985-7242) 9" x 9".		
23	Overwrap mount with cushioning material (PPP-C-843) (8135-855-6969), 9" x 9".  Secure cushioning with pressure sensitive tape (PPP-T-60) (8135-890-9873), 2" x 6"		
_	(4 pieces required).		
24	Place cushioned telescope and mount in a barrier bag (MIL-B-131) (8135-282-		
İ	0303), 10 X 18 .		
25	Close bag by heat sealing.		
26	Wrap each bagged weapon with cushioning material, (PPP-C-843) (8135-855-		
27	6969), 18" x 48".		
21	Secure cushioning with pressure sensitive tape (PPP-T-60) (8135-890-9873), 2" x 6" (4 pieces required).		
28	Position four bag-cushioned weapons alternately within a corrugated fiberboard box		
	(PPP-F-320) (8135-132-9067), 45½" x 21½" x 5½".		
29	Cover weapons with cushioning material (PPP-C-843) (8135-855-6969), 22" x 48".		
30	Position one piece of corrugated fiberboard (PPP-F-320) (8135-132-9067), 21"		
	x 45'' in container.		
31	Cover fiberboard with cushioning material (PPP-C-843) (8135-855-6969), 22" x		
32	48 .		
33	Position four bag-cushioned telescopes with mounts in container.		
00	Clean, dry, preserve and package Basic Issue Items in accordance with table A-39-2 and as specified herein.		
34			
	Wrap items 2, 3, and 4 (table A-39-2) in volatile paper (MIL-P-3420) (8135-985-7242), 6" x 10".		
35	Place items 2 thru 8 (table A-39-2) in a barrier bag (MIL-B-131) (8135-282-0565),		
	10' X 12''.		
36	Close bag by heat sealing.		
37	Wrap magazines, item 9 (table A-39-2), with volatile paper (MIL-P-3420) (8135-		
- 1	985–7242), 9" x 9" (5 pieces required).		
38	Insert wrapped magazines in a barrier bag (MIL-B-131) (8135-282-0565), 10" x		

Step	Function	Mech	Insp
39	Close bag by heat sealing.		
40	Insert four sets of packaged Basic Issue Items in container.		
41	Cover bagged items with cushioning material (PPP-C-843) (8135-855-6969), 22" x 48".		
42	Close box and seal with pressure sensitive tape (PPP-T-60) (8135-890-9873) $2''$ x $50''$ (2 pieces required).		
43	The following marking shall be applied to each unit container with ink, marking, stencil, black (TT-I-559) (7510-161-0811): 1005-937-8777		
	Rifle, 7.62 Millimeter, M14 W/Telescope M84 and Mount W/E 4 Each		
	Preserved on (month-day-year) for a maximum of 180 days Gross weight: 64.00 Cube: 3.500		
44	Assemble a shipping container 46" x 44" x 30" (see fig. A-39) utilizing 8D nails (FF-N-105) (5315-010-6507); 16D nails (FF-N-105) (5315-010-6511) and 6D nails (FF-N-105) (5315-161-8607).		
45	Pack 10 rifle containers, unit packaged as above, in assembled shipping container.		
46	Close container with 8D nails (FF-N-105) (5315-010-6507).		
47	Secure container with steel strapping (QQ-S-781) (8135-283-0669) $164'' \times 3'''$ (3 required).		
48	Secure strapping with seal (8135–239–5293) (3 required).		
49	Mark each shipping container with stencil, ink (TT-I-559) (7510-161-0811), as follows:  1005-937-8777  Rifle, 7.62 Millimeter, M14, W/Telescope M84 and Mount W/E 40 Each		
	Preserved on (month-day-year) for a maximum of 180 days Gross weight: 822.00 Cube: 49.260		
50	Preparation instructions sheets shall be completed and placed in a waterproof envelope (MIL-B-131) (8135-282-0565) 10" x 12" and secured to the item/container in a conspicuous location.		
	c. Deprocessing.  Prior to placing this item in service, following receipt, deprocessing action will be in reverse of checklist above.		

Table A-39-1. Packaging Materials List

FSN	Item description 7				
1005-288-3565	Swab, Small Arms Cleaning, 2½'' x 3½'', 1,000 Per Package.	3 ea.			
1005 - 336 - 0225	Tube, Bore, VCI Treated, .19 O.D. x 28½''				
*1005-556-4174	Brush, Cleaning, Small Arms: Bore	1 ca.			
*1005-690-8441	Brush, Cleaning, Small Arms, Chamber	1 ea.			
*5315-010-6507	Nail, General Purpose (FF-N-105), 8D, 2¾" Long, 50 Pounds Per Carton	½ lb.			
*5315-010-6511	Nail, General Purpose (FF-N-105), 16D, 3¼" Long, 50 Pounds Per Carton	⅓ lb.			
*5315-161-8607	Nail, General Purpose (FF-N-105), 6D, 1%" Long, 50 Pounds Per Carton	⅓ lb.			
*5510-220-6078	Lumber, Soft Wood (MM-L-751), 1" x 4"	8 bf.			
*5510-220-6226	Lumber, Soft Wood (MM-L-751), 4" x 4"	13¼ bf.			
*5530-554-8709	Plywood, Soft Wood (NN-P-530), 34" x 48" x 96" Sheet	$69\frac{3}{4} \text{ sf.}$			
6640 - 224 - 7758	Paper, Lens Tissue (NNN-P-40) 20" x 30", 50 Sheets Per Package	2 sh.			
6850-285-8012	Solvent, Dry Cleaning (P-D-680) 55 Gallon Drum	1 pt.			
6850-753-4806	Cleaning Compound Solvent (MIL-C-372) 55 Gallon Drum	1 pt.			

See footnotes at end of table.

### $W_{1}W_{2}SURVIVALEBOOKS.COM$

Table A-39-1. Packaging Materials List-Continued

FSN	Item description	Unit of use qt;
7510-161-0811	Ink, Marking, Stencil, Black (TT-I-559), 1 Gallon Can	_ (***)
7920-205-3570 **8135-132-9067	Rag, Wiping (DDD-R-30) 50 Pound Bale	- (***)
*8135-239-5293	Fiberboard, Corrugated (PPP-F-320) 48" x 96" Sheet	$\begin{array}{c ccccccccccccccccccccccccccccccccccc$
8135-282-0565	Barrier Material, Water-Vaporproofed, Flexible (MIL-B-131), 36" x 200 Yard Roll.	
*8135-282-0565	Barrier Material, Water-Vaporproofed, Flexible (MIL-B-131). 36" x 200 Yard Roll	- ⅓ yd.
**8135-282-0565	Barrier Material, Water-Vaporproofed, Flexible (MIL-B-131), 36" x 200 Yard Roll.	2¼ yd.
*8135-283-0669 8135-855-6969	Strapping, Steel, Nailless (QQ-S-781), ¾" x 0.023", 100 Pound Coil Cushioning Material Cellulosic (PPP-C-843), ¾" x 24" x 167 Foot Package	
**8135-855-6969	Cushioning Material Cellulosic (PPP-C-843), 34" x 24" x 167 Foot Package  Cushioning Material Cellulosic (PPP-C-843), 34" x 24" x 167 Foot Package	
8135-890-9873	Pressure Sensitive Tape (PPP-T-60), 2" x 60 Yard Roll	2½ yd.
**8135-890-9873	Pressure Sensitive Tape (PPP-T-60), 2" x 60 Yard Roll	2½ yd.
8135-985-7242	Paper, Volatile, Packaging (MIL-P-3420) 36" x 100 Foot Roll.	31/3 ft.
9150-281-2007	Corrosion Preventative Compound, Lubricating Oil, General Purpose, (VV-L-800), 55 Gallon Drum.	1¼ oz.
9310-160-7858	Board, Stencil, UU-S-625 100 sh	(***)

<sup>\*</sup>Material requirements for 40 rifles.

#### Table A-39-2. Preservation for Basic Issue Items

Item No.	Item description	Cleaning	Drying	Pre- serva- tive	Con- tainer	Con- tainer size	Con- tainer class	Mech	Insp
1	Sling, Small Arms: M1 Webbing	C-1							
2	Combination Tool	C-3	D-1						
3	Swab Holder Section, Small Arms Cleaning Rod.	C-3	D-1						
4	Rod Section Cleaning, Small Arms	C-3	D-1						
5	Case, Small Arms Cleaning Rod	C-1						j	
6	Brush, Cleaning, Small Arms: Chamber	C-1							
7	Brush, Cleaning, Small Arms: Bore	C-1							
8	Case Lubricant	C-1							
9	Magazine, Cartridge (20 Cartridges)	C-3	D-1						

#### EXPLANATION OF CODES

- C-1 Any applicable method not injurious to the item. Normally accomplished by wiping with a dry rag (DDD-R-30) (7920-205-3570).
- C-3 Wipe or scrub item with a rag (DDD-R-30) (7920-205-3570) saturated with dry-cleaning solvent (P-D-680) (6850-285-8012), or dip in solvent and brush clean.
- D-1 Wipe with clean rag (DDD-R-30) (7920-205-3570) to insure removal of solvent.
- P-9 Apply a light coat of corrosion preventative compound, lubricating oil, general purpose (VV-L-800) (9150-281-2007) by dipping or brushing.
- P-18 Wrap item with paper volatile corrosion inhibitor (MIL-P-3420) (8135-985-7242). Place dull side of material to the inside and foil side to outside.
- P-19 Apply a light coat of corrosion preventive compound (MIL-C-16173) (8030-526-1604) by dipping or brushing. Allow to dry before handling.

#### CONTAINERS:

E-Bag—Fabricated from (MIL-B-131) (8135-282-0565).

Box—Fabricated from (PPP-F-320) (8135-132-9067).

Bag closure—Heat seal.

Box closure—RSC Cartons: Seal the center seams of top and bottom with tape (PPP-T-60) (8135-890-9873). OPF Cartons: Seal the top center seam with tape (PPP-T-60) (8135-890-9873).

<sup>\*\*</sup>Material requirements for 4 rifles.

<sup>\*\*\*</sup>These items will be required in addition to the packaging materials listed above and will be used as needed.

Name	No. req'd Material		Dimensions	FSN
EndsSidesBottomSkidsCleatsCleats	2 2 1 1 3 4 4	Plywood Plywood Plywood Wood Wood	44" x 30" x ¾"	5530-554-8709 5530-554-8709 5530-554-8709 5530-554-8709 5510-220-6226 5510-220-6078 5510-220-6078

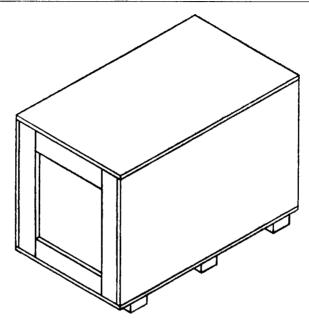


Figure A-39. Shipping container.

8" x 12".

#### APPENDIX A-40

	FSN ITEM DESCRIPTION  1005-952-4063 Shotgun, 12 Gage, Riot Type Stevens, Model 77E, W/E.		
PRE	SERVED:		
	Function: Relates to instructions to be accomplished in preparation of the equipment Mech:  For initials of mechanic or responsible processing personnel to indicate completed.		
•	Insp: For initials of inspector certifying that function has been completed as indicat or processing personnel.	ed by the	mechani
Step	Function	Mech	Insp
	a. Unit Responsibility.		
1	Assure that weapon is in operating condition prior to movement to processing site.		
$\frac{2}{3}$	Certify that weapon and containers are free of ammunition.  Deliver weapon, complete with tools and equipment, to designated processing site.		
3 4	Unit Commander or respresentative will remain with weapons until acceptance by		
_	responsible preservation site personnel.		
	b. Cleaning, Preservation, Packaging, Packing and Marking.		
	WARNING		
	Before cleaning and packaging, Be Sure Weapon Is Clear. Do not		
	actuate trigger until weapon has been cleared. Inspect chamber to		
	insure that it is empty and check to see that no ammunition is in		
	position to be introduced. Avoid having live ammunition in vicinity of work area.		
1	Disassemble weapon as necessary in preparation for thorough cleaning.		
<b>2</b>	Clean barrel bore, chamber and heavy contaminants of exterior surfaces with rags		
	(DDD-R-30) (7920-205-3570), saturated with solvent cleaning compound (MIL-		
9	C-372) (6850-753-4806). Further cleaning of metal parts shall be accomplished by complete immersion in dry		
3	cleaning solvent (P-D-680) (6850-285-8012), accompanied by scrubbing and agitation or with a solvent-saturated rag (DDD-R-30) (7920-205-3570).		
4	Rinse parts with clean dry-cleaning solvent (P-D-680) (6850-285-8012).		
5	Drain and dry clean parts with dry compressed air or with wiping rags (DDD-R-30)		
	(7920-205-3570). The barrel bore and chamber shall be dried prior to preservative application.		
6	Cleaning of canvas, webbing, synthetic materials, and wood shall be by any process		
	or combination of processes which will accomplish thorough cleaning without		
7	damage to the item(s) (brushing, wiping, etc.).		,
7	Apply general purpose lubricating oil (VV-L-800) (9150-281-2007), to all metallic surfaces by any applicable procedure. Excess oil shall be drained prior to packaging.		
8	After cutting VCI treated bore tube (1005-336-0216), in half (½), insert into bore of		
-	barrel behind protruding portion over the muzzle end.		
9	Fold sling and wrap with a piece of volatile paper (MIL-P-3420) (8135-985-7242),		

## WMV5W36SURVIVALEBOOKS.COM

Step	Function	Mech	Insp
10	Wrap weapon with a piece of volatile paper (MIL-P-3420) (8135-985-7242), 18" x 44".	;	
11	Wrap cleaning rod with a piece of volatile paper (MIL-P-3420) (8135-985-7242), 4" x 38".		
12	Insert weapon, sling and cleaning rod in a barrier bag (MIL-B-131) (8135-282-0565), 12" x 44".		
13	Close by heat sealing.		
14	Wrap each bagged weapon with cushioning material (PPP-C-843) (8135-855-6969), 18" x 48".		
15	Secure cushioning material with pressure sensitive tape (PPP-T-60) (8135-890-9873), 2" x 6" (4 pieces required).		
16	Position four (4) bag-cushioned weapons alternately in a corrugated fiberboard box (PPP-F-320) (8135-132-9067), 41½" x 21½" x 3½".		
17	Cover weapons with cushioning material (PPP-C-843) (8135-855-6969), 22" x 42".		
18	Close fiberboard box with 2 pieces pressure sensitive tape (PPP-T-60) (8135-890-9873) 2" x 46".		
19	The following marking shall be applied to each unit container with ink, marking, stencil, black (TT-I-559) (7510-161-0811): 1005-952-4063		
	Shotgun, 12 Gage, Riot Type Stevens, MODEL 77E, W/E		
	4 Each Preserved on (month-day-year) for a maximum of 180 days Gross Weight: 38.40 Cube: 2.139.		
20	Assemble shipping container (see fig. A-40) 44" x 42" x 40", utilizing 8D nails (FF-N-105) (5315-010-6507).		
21	Pack twenty (20) shotgun containers, unit packaged as above, in assembled shipping container.		
22	Close shipping container utilizing 8D nails (FF-N-105) (5315-010-6507).		
23	Apply strapping to shipping container (QQ-S-781) (8135-283-0669), $3^{\prime\prime}$ x $180^{\prime\prime}$ (3 pieces).		
24	Secure strapping with seals (8135–239–5293) (3 required).		
25	The following marking shall be applied to each shipping container with minimum size 1" letters using ink, marking, stencil, black (TT-I-559) (7510-161-0811): 1005-952-4063		
	Shotgun, 12 Gage, Riot Type, Stevens Model 77E, W/E 80 Each Preserved on (month-day-year) for a maximum of 180 days Gross Weight: 954.00 Cube: 55.078		
26	Preparation instructions sheets shall be completed and placed in a waterproof envelope (MIL-B-131) (8135-282-0565), size 10" x 12" and secured to the item/container in a conspicuous location.		
	c. Deprocessing		
	Prior to placing this item in service, following receipt, deprocessing action will be in reverse of check list above.		

### $Table\ A\hbox{--40.}\ Packaging\ Materials\ List$

FSN	Item description	Unit of use qty
1005-288-3565	Swab, Small Arms Cleaning, 2½" x 2½", 1,000 Per Pack	4 ea.
*1005-336-0216	Tube, Bore, VCI Treated, 00.45 OD x 45½''	1 ea.
**5315-010-6507	Nail, General Purpose (FF-N-105), 8D, 2%" Long, 50 Pounds Per Carton	
**5315-010-6511	Nail, General Purpose (FF-N-105), 16D, 31/4" Long, 50 Pounds Per Carton.	⅓ lb.
**5315-161-8607	Nail, General Purpose (FF-N-105), 6D, 1%" Long, 50 Pounds Per Carton.	

Table A-40. Packaging Materials List—Continued

FSN	Item description	Unit of use qty
**5510-220-6078	Lumber, Bott wood (wiw-D-101), i A i	8 bf.
**5510-220-6226	Lumber, Soft Wood (MM-L-751), 4" x 4"	$13\frac{1}{4}$ bf.
**5530-554-8709	Plywood, Soft Wood (NN-P-530), 3/1" x 48" x 96" Sheet	76 sf.
6850-285-8012	Solvent, Dry Cleaning (P-D-680), 55 Gallon Drum	1 pt.
6850-753-4806	Cleaning Compound Solvent (MIL-C-372), 55 Gallon Drum	1 pt.
7510-161-0811	Ink, Marking, Stencil, Black (TT-I-559), 1 gallon Can	(****)
7920-205-3570	Rag, Wiping (DDD-R-30), 50 Pound Bale	(****)
***8135-132-9067	Fiberboard, Corrugated (PPP-F-320), 48" x 96" Sheet	$22\frac{3}{4}$ sf.
**8135-239-5293	Seal, Strapping, Closed Type W/O Ears, ¾'', 1.7812 x 0.8075 Wide, 5,000 Per Box	3 ea.
8135-282-0565	Barrier Material. Water-Vaporproofed, Flexible (MIL-B-131), 36" x 200 Yard Roll	¾ yd.
**8135-282-0565	Barrier Material, Water-Vaporproofed, Flexible (MIL-B-131), 36" x 200 Yard Roll	$\frac{1}{3}$ yd.
**8135-283-0669	Strapping, Steel, Nailless (QQ-S-781), 3/11 x 0.02311 100 Pound Coil	45 ft.
8135-855-6969	Cushioning Material, Cellulosic (PPP-C-843), 3/4" x 24" x 167 Foot Package	4¼ ft.
***8135-855-6969	Cushioning Material, Cellulosic (PPP-C-843), 3/11 x 2411 x 167 Foot Per Package	2 ft.
8135-890-9873	Pressure Sensitive Tape (PPP-T-60), 2" x 60 Yard Roll	¾ yd.
***8135-890-9873	Pressure Sensitive Tape (PPP-T-60), 2" x 60 Yard Roll	2¾ yd.
8135-985-7242	Paper, Volatile, Packaging (MIL-P-3420), 36" x 100 Foot Roll	2½ ft.
9150-281-2007	Corrosion, Preventative Compound Lubricating Oil, General Purpose (VV-L-800), 55 Gallon Drum.	
9310-160-7858	Board, Stencil, UU-S-625, 100 sh	(****)

Name	No. req'd	Material	Dimensions	FSN
EndsSidesBottomCleatSkid	2 2 1 1 4 4 3	PlywoodPlywoodPlywood	42" x 40" x ¾"	5530-554-8709 5530-554-8709 5510-220-6078 5510-220-6078

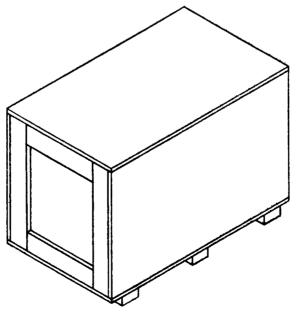


Figure A-40. Shipping Container.

<sup>\*</sup>Material specified for 2 shotguns.
\*\*Material specified for 80 shotguns.

<sup>\*\*\*</sup>Material specified for 4 shotguns.

\*\*\*These items will be required in addition to the packaging materials listed above and will be used as needed.

### APPENDIX A-41

	FSN ITEM DESCRIPTION		
	□ 1010–691–1382 Launcher, Grenade, 40MM, M79, W/E.		
PRE	SERVED:		
	(Month) (Day) (Year)		
PRE NOT	SERVED FOR A MAXIMUM OF 180 DAYS 'E:		
	Function: Relates to instructions to be accomplished in preparation of the equipment Mech: For initials of mechanic or responsible processing personnel to indicate		
	completed.	Tunemon	nas beci
	Insp: For initials of inspector certifying that function has been completed as indicat or processing personnel.	ed by the	mechani
Step	Function	Mech	Insp
	a. Unit Responsibility.		
1	Assure that weapon is in operating condition prior to movement to processing site.		
<b>2</b>	Certify that weapon and containers are free of ammunition.		
3	Deliver weapon, complete with tools and equipment to designated processing site.  Unit Commander or representative will remain with weapons until acceptance by		
4	responsible preservation site personnel.		
	b. Cleaning, Preservation, Packaging, Packing and Marking.		
	WARNING		
	Before cleaning and packaging, BE SURE WEAPON IS CLEAR.  Do not actuate trigger until weapon has been cleared. Inspect chamber to insure that it is empty and check to see that no ammunition is in position to be introduced. Avoid having live ammunition in vicinity of work area.		
1	Disassemble weapon as necessary in preparation for thorough cleaning.		į
2	Clean exterior surfaces of metal parts with rags, (DDD-R-30) (7920-205-3570) saturated with solvent cleaning compound (M1L-C-372) (6850-753-4806).		
3	Clean barrel bore, chamber and heavy contaminants of exterior surface with a non-metallic bristle brush (1010-474-5466) saturated with solvent cleaning compound (MIL-C-372) (6850-753-4806).		
4	Further cleaning of metal parts shall be accomplished by complete immersion in drycleaning solvent (P-D-680) (6850-285-8012), accompanied by scrubbing and agitation or with a solvent-saturated rag (DDD-R-30) (7920-205-3570).		
5	Rinse parts with clean dry-cleaning solvent (P-D-680) (6850-285-8012).		
6	Drain and dry clean parts with dry compressed air or with wiping rags (DDD-R-30) (7920-205-3570). The barrel bore and chamber shall be dried prior to preservative application.		·
7	Cleaning of canvas, webbing, synthetic materials, and wood shall be by any process or combination of processes which will accomplish thorough cleaning without damage to the item(s) (brushing, wiping, etc.).		
8	Apply general purpose lubricating oil (VV-L-800) (9150-281-2007), to all metallic surfaces by any applicable procedure. Excess oil shall be drained prior to packaging.		

Step	Function	Mech	Insp
9	Wrap weapon with a piece of volatile paper (MIL-P-3420) (8135-985-7242), 18" x 36".		
10	Wrap sling, item 1 (Table A-41-2) with a piece of volatile paper (MIL-P-3420) (8135-985-7242), 8" x 12".		
11 12	Insert weapon and sling in barrier bag (MIL-B-131) (8135-282-0565), 12" x 36". Close bag by heat sealing.		
13	Wrap each bagged weapon with cushioning material (PPP-C-843) (8135-855-6969), 18" x 36" (3 pcs required).		
14	Secure cushioning material with pressure sensitive tape (PPP-T-60) (8135-890-9873), 2" x 6" (4 pcs required).		
15	Position four (4) bag-cushioned weapons in a corrugated fiberboard box (PPP-F-320) (8135-132-9067), 31½" x 21½" x 4½".		
16	Cover weapons with cushioning material (PPP-C-843) (8135-855-6969), 22" x 36".		
17	Insert a piece of fiberboard (PPP-F-320) (8135-132-9067), 21" x 31" in container.		
18	Cover fiberboard with cushioning material (PPP-C-843) (8135-855-6969), 22" x 36".		
19	Clean, dry, preserve and package Basic Issue Items in accordance with Table A-41-2 and as specified herein.		
20	Wrap item 4 (Table A-41-2) with volatile paper (MIL-P-3420) (8135-985-7242), 6" x 10".		
21	Place items 2, 3, and 4 (Table A-41-2) in a barrier bag (MIL-B-131) (8135-282-0565), 8" x 10".		
22	Close bag by heat sealing.	İ	
23	Insert four (4) sets of packaged Basic Issue Items in container with the weapons.		
24	Cover bagged items with cushioning material (PPP-C-843) (8135-855-6969), 22" x 36".		
25	Close box and seal with pressure sensitive tape, (PPP-T-60) (8135-890-9873) 2" x 34" (2 pcs required).		
26	The following marking shall be applied to each unit container with ink, marking, stencil, black (TT-I-559) (7510-161-0811): 1010-691-1382		
	Launcher, Grenade, 40 Millimeter, M79, W/E		
	4 Each		
	Preserved on (month-day-year) for a maximum of 180 days Gross Weight: 38.60 Cube: 19.202		
27	Assemble shipping container (see Figure A-41) 50" x 44" x 32" utilizing 8D nails (FF-N-105) (5315-010-6507).		
28	Pack twenty (20 Launcher) containers, unit packaged as above, in assembled shipping container.		
29	Close container with 8D nails (FF-N-105) (5315-010-6507).		
30	Apply steel strapping (QQ-S-781) (8135-283-0669) %" x 168" (3 pcs required).		
31	Secure strapping with seals (8135–239–5293) 3 required.		
32	The following marking shall be applied to each shipping container with minimum size 1" letters using ink, marking, stencil, black (TT-I-559) (7510-161-0811): 1010-691-1382		
	Launcher, Grenade, 40 Millimeter, M79 W/E 80 Each		
	Preserved on (month-day-year) for a maximum of 180 days Gross Weight: 958.00 Cube: 40.80		
33	Preparation instructions sheet shall be completed and placed in a waterproof envelope (MIL-B-131) (8135-282-0565), size 10" x 12" and secured to the item/container in a conspicuous location.		

Step	Function	Mech	Insp
	<ul> <li>c. Deprocessing.</li> <li>Prior to placing this item in service, following receipt, deprocessing action will be in reverse of check list above.</li> </ul>		

### Table A-41-1. Packaging Materials List

FSN	Item description	Unit of use qty
**1010-474-5466	Brush, Cleaning: Bore	
**5315-010-6507	Nail, General Purpose (FF-N-105) 8D, 2¾" Lg., 50 Pound Carton	⅓ lb.
**5315-010-6511	Nail, General Purpose (FF-N-105) 16D, 3¼" Lg., 50 Pound Carton	⅓ lb.
**5315-161-8607	Nail, General Purpose (FF-N-105) 6D, 1%'' Lg., 50 Pound Carton	1/4 lb.
**5510-220-6078	Lumber, Soft Wood (MM-L-751) 1" x 4"	8 bf.
**5510-220-6226	Lumber, Soft Wood (MM-L-751) 4" x 4"	
6850-285-8012	Solvent, Dry Cleaning (P-D-680) 55 Gallon Drum	1 pt.
6850-753-4806	Cleaning Compound Solvent (MIL-C-372) 55 Gallon Drum	1 pt.
7510-161-0811	Ink, Marking, Stencil, Black (TT-I-559) 1 Gallon Can	(***)
7920-205-3570	Rag, Wiping (DDD-R-30) 50 Pound Bale	(***)
*8135-132-9067	Fiberboard, Corrugated (PPP-F-320) 48" x 96" Sheet	$24\frac{1}{2}$ sf.
**8135-239-5293	Seal, Strapping, Closed Type W/O Ears ¾'', 1.7812 x 0.8075 Wide, 5,000 Per Box	3 ea.
8135-282-0565	Barrier Material, Water-Vaporproofed, Flexible (MIL-B-131) 36" x 200 Yard Roll	1 yd.
**8135-282-0565	Barrier Material, Water-Vaporproofed, Flexible (MIL-B-131) 36" x 200 Yard Roll	⅓ yd.
**8135-283-0669	Strapping, Steel, Nailless, (QQ-S-781) 3/11 x 0.02311 100 Pound Coil	42 ft.
8135-855-6969	Cushioning Material, Cellulosic (PPP-C-843), 34"x 24" x 167 Feet Per Package	2¼ ft.
*8135-855-6969	Cushioning Material, Cellulosic (PPP-C-843), 3/11 x 2411 x 167 Feet Per Package	8¼ ft.
8135-890-9873	Pressure Sensitive Tape (PPP-T-60) 2" x 60 Yard Roll	
*8135-890-9873	Pressure Sensitive Tape (PPP-T-60) 2" x 60 Yard Roll	
8135-985-7242	Paper, Volatile, Packaging (MIL-P-3,420) 36" x 100 Foot Roll	2 ft.
9150-281-2007	Corrosion, Preventative Compound, Lubricating Oil, General Purpose (VV-L-800) 55 Gallon Drum.	1 pt.
9310-160-7858	Board, Stencil, UU-S-625 100 sh	(***)

<sup>\*</sup>Material requirements for four 4 launchers.

\*\*Material requirements for eighty 80 launchers.

\*\*These items will be required in addition to the packaging materials listed above and will be used as needed.

## WMV5W36SURVIVALEBOOKS.COM

Table A-41-2. Preservation for Basic Issue Items

Item No.	Item description	Qty. req'd	Cleaning	Drying	Preserva- tive	Container	Container size	Container class	Mech	Insp
1 2 3 4	Sling, Small Arms: M1 WebbingCase, Lubricant Care, Small ArmsAccessoriesScrewdriver and Wrench Combination	1 1 1	C-1 C-1 C-1 C-3	D-1						

### EXPLANATION OF CODES

- C-1 Any applicable method not injurious to the item. Normally accomplished by wiping with a dry rag (DDD-R-30) (7920-205-3570).
- C-3 Wipe or scrub item with a rag (DDD-R-30) (7920-205-3570) saturated with dry-cleaning solvent (P-D-680) (6850-285-8012), or dip in solvent and brush clean.
- D-1 Wipe clean rag (DDD-R-30) (7920-205-3570) to insure removal of solvent.
- P-9 Apply a light coat of corrosion preventative compound, lubricating oil, general purpose (VV-L-800) (9150-281-2007) by dipping or brushing.
- P-18 Wrap item with paper volatile corrosion inhibitor (MIL-P-3420) (8135-985-7242). Place dull side of material to the inside and foil side to outside.
- P-19 Apply a light coat of corrosion preventive compound (MIL-C-16173) (8030-526-1604) by dipping or brushing. Allow to dry before handling.

#### NOTE

#### CONTAINERS:

E-Bag—Fabricated from (MIL-B-131) (8135-282-0565).

Box-Fabricated from (PPP-F-320) (8135-132-9067).

Bag closure—Heat seal.

Box closure—RSC Cartons: Seal the center seams of top and bottom with tape (PPP-T-60) (8135-890-9873). OPF Cartons: Seal the top center seam with tape (PPP-T-60) (8135-890-9873).

Name	No. req'd	Material	Dimensions	FSN
Ends	2 2 1 1 4 4 3	Plywood Plywood Plywood Wood	44" x 32" x ¾"	5530-554-8709 5530-554-8709 5530-554-8709 5530-554-8709 5510-220-6078 5510-220-626

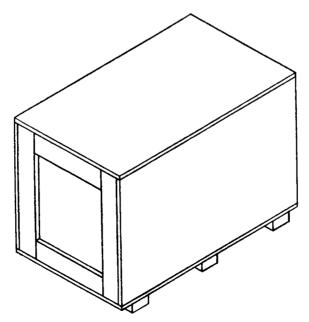


Figure A-41. Shipping Container.

### APPENDIX A-42

	FSN ITEM DESCRIPTION		
[	☐ 1010-912-3014 Launcher, Grenade, 40MM, XM148.		
PRE	SERVED:		
	(Month) (Day) (Year)		
	SERVED FOR A MAXIMUM OF 180 DAYS		
]	Function: Relates to instructions to be accomplished in preparation of the equipment Mech:  For initials of mechanic or responsible processing personnel to indicate completed.  Insp: For initials of inspector certifying that function has been completed as indicate or processing personnel.	function	has beer
Step	Function	Mech	Insp
1 2 3 4	<ul> <li>a. Unit Responsibility.</li> <li>Assure that weapon, and equipment, are in operating condition prior to movement to processing site.</li> <li>Certify that weapon, magazines and containers are free of ammunition.</li> <li>Deliver weapon, complete with tools and equipment, to designated processing site.</li> <li>Unit Commander, or representative, will remain with weapons unit acceptance by responsible preservation site personnel.</li> </ul>		
	b. Cleaning, Preservation, Packaging, Packing, and Marking.		
	WARNING		
	Before cleaning and packaging, BE SURE WEAPON IS CLEAR. Do not actuate trigger until weapon has been cleared. Inspect chamber to insure that it is empty and check to see that no ammunition is in position to be introduced. Avoid having live ammunition in vicinity of work area.		
1	Remove sight from launcher body and disassemble weapon, as necessary, prior to cleaning.		
2	Clean barrel bore, chamber and any parts, subjected to burned powder residues with a metallic brush (1010-474-5466) saturated with solvent cleaning compound (MIL-C-372) (6850-753-4806).		
3	Further cleaning of all metal parts shall be accomplished by complete immersion in solvent (P-D-680) (6850-285-8012), accompanied by scrubbing and agitation, or with solvent saturated rags (DDD-R-30) (7920-205-3570).		
4	Rinse parts with clean solvent (P-D-680) (6850-285-8012).		
5	Drain, and dry clean parts with dry compressed air, or with rags (DDD-R-30) (7920-205-3570).		
6	The barrel bore and chamber shall be dried with swabs (1005–288–3565).		
7	Cleaning of canvas, webbing, synthetic materials and wood, shall be by any process, or combination of processes, which will accomplish thorough cleaning without damage to the item(s). Clean by brushing, wiping, etc.		
8			

## WTMV5W36SURVIVALEBOOKS.COM

Step	Function	Mech	Insp
9	Metallic surfaces of weapons shall be coated with corrosion preventative compound (VV-L-800) (9150-281-2007), applied by dipping.		
10	Drain excess oil from weapon, changing draining position, as necessary, to accomplish thorough drainage.		
11	Position trigger to carrying position.		
12	Wrap weapon with a piece of volatile paper (MIL-P-3420) (8135-985-7242) size 18" x 24".		
13	Cushion wrapped weapon with cushioning material (PPP-C-843) (8135-855-6969) size 24" x 24" (2 pieces).		
14	Secure cushioning material with tape (PPP-T-60) (8135-890-9873) 2" x 24".		
15	Cushion handguard with a piece of cushioning material (PPP-C-843) (8135-855-6969) size 12" x 18".		
16	Wrap a piece of volatile paper, (M1L-P-3420) (8135-985-7242) size 2" x 24" over sight assembly and insert sight into sight carrying case and close case.		
17	Clean, dry and preserve and package basic issue items in accordance with Table A-42-2 and as specified herein:		
18	Wrap items 1 thru 6 in a piece of volatile paper (MIL-P-3420) (8135-985-7242) size 9" x 18".		
19	Place four packaged launchers, including handguards and sights, together with four (4) sets of basic issue in a fiberboard unit container (PPP-F-320) (8135-132-9067) size 20" x 16" x 4".		
20	Cushion packaged items with 2 pieces of cushioning material (PPP-C-843) (8135-855-6969) size 24" x 24".		
21	Seal all seams and joints of unit container with tape (PPP-T-60) (8135-890-9873) size 2" x 128".		
22	The following marking shall be applied to each unit container with ink, marking, stencil, black (TT-I-559) (7510-161-0811): 1010-912-3014		
	Launcher, Grenade, 40MM, XM148 4 each		
	Preserved on (month-day-year) for a maximum of 180 days Gross Weight: 20.00 Cube: .867		
23	Assemble a shipping container 33%" x 27%" x 20%" (Fig. A-42) with 8D nails (FF-N-105) (5315-010-6507), 10D nails (FF-N-105) (5315-101-6509) and 6D		
4	nails (FF-N-105) (5315-161-8607).		
5	Place twelve (12) unit containers in shipping container.		
$\frac{5}{6}$	Secure lid with 8D nails (FF-N-105) (5315-010-6507).		
7	Apply steel strapping (QQ-S-781) (8135-283-0669) 3/" x 112" (2 pieces required). Secure strapping with seals (8135-239-5293) (2 req'd).		
8	The following marking shall be applied to each shipping container with minimum		
	size 1" letters, using ink, marking, stencil, black (TT-I-559) (7510-161-0811): 1010-912-3014		
	Launcher, Grenade, 40MM, XM148 48 Each		
	Preserved on (month-day-year) for a maximum of 180 days Gross Weight: 330.00 Cube: 15.00		
9	Preparation instructions sheets shall be completed and placed in a waterproof envelope (MIL-B-131) (8135-282-0565), size 10" x 12" and secured to the item/container in a conspicuous location.		
	c. Deprocessing.		
	Prior to placing the item in service, following receipt, deprocessing action in reverse of checklist must be completed.		

Table A-42-1. Packaging Materials List

FSN	Item description	Unit of use qty
1005-288-3565	Swab, Small Arms Cleaning, 2½" x 2½", 1,000 Per Package	3 ea.
*1010-474-5466	Brush Rore	1 ea.
*5315-010-6507	Nail, General Purpose (FF-N-105), 8D, 2\%'' long, 50 Pounds Per Carton	⅓ lb.
*5315-010-6509	Nail General Purnose (FF-N-105), 10D, 2%" long, 50 Pounds Per Carton	⅓₀ lb.
3013	Nail, General Purpose (FF-N-105), 6D, 1%" long, 50 Pounds Per Carton	1/4 lb.
*5315-161-8607	Lumber, Soft Wood (MM-L-751), 1" x 4"	4½ bf.
*5510-220-6078	Lumber, Soft Wood (MM-L-751), 3" x 4"	5 bf.
*5510-220-6214	Plywood, Soft Wood (NN-P-530), 3/" x 48" x 96" Sheet	30 sf.
*5530-554-8709	Solvent, Dry Cleaning (P-D-680), 55 Gallon Drum	1 pt.
6850-285-8012	Cleaning Compound Solvent (MIL-C-372), 55 Gallon Drum	1 pt.
6850-753-4806	Ink, Marking, Stencil, Black (TT-I-559), 1 Gallon Can	(***)
7510–161–0811	Rag, Wiping (DDD-R-30), 50 Pound Bale	, ,
7920-205-3570	Rag, Wiping (DDD-R-30), 50 Pound Bale	10½ sf.
**8135-132-9067	Fiberboard, Corrugated (PPP-F-320), 48" x 96" Sheet.	2 ea.
*8135-239-5293	Seal, Strapping, Closed Type W/O Ears, 3/4", 1.7812 x 0.8075 Wide, 5,000 Per Box.	1/3 yd.
*8135-282-0565	Barrier Material, Water-Vaporproofed, Flexible (MIL-B-131), 36" x 200 Yard Roll.	193/ ft
*8135-283-0669	Strapping, Steel, Nailless (QQ-S-781), 3/4" x 0.023", 100 Pound Coil.	434 ft.
8135-855-6969	Cushioning Material, Cellulosic (PPP-C-843), 3/" x 24" x 167 Foot Package	4.54 16.
**8135-855-6969	Cushioning Material, Cellulosic (PPP-C-843), 3/" x 24" x 167 Foot Package	4 ft.
8135-890-9873	Tape, Pressure Sensitive (PPP-T-60), 2" x 60 Yard Roll.	2⁄3 yd.
**8135-890-9873	Prossure Sensitive Tane (PPP-T-60), 2" x 60 Yard Roll.	3½ ya.
8135-985-7242	Paper Volatile Packaging (MIL-P-3420), 36" x 100 Foot Roll	1 1/3 IU.
9150-281-2007	Corrosion, Preventative Compound, Lubricating Oil, General Purpose (VV-L-800), 55 Gallon	1 pt.
0100 DOL 2001	Drum.	1
9310-160-7858		_ (***)

<sup>\*</sup>Material requirements for 48 weapons.

### Table A-42-2. Preservation for Basic Issue Items.

Step	Item description	Qty	Cleaning	Drying	Preserva- tive	Container & class	Container size	Remarks	Mech	Insp
1 2 3 4 5 6	Wrench Assembly	1 1 1 1 1	C-3 C-3 C-3 C-1 C-1 C-1	D-1 D-1 D-1 (**) (**) (**)						

### EXPLANATION OF CODES

- Any applicable method not injurious to the item. Normally accomplished by wiping with a dry rag (DDD-R-30) (7920-C-1 205-3570).
- Wipe or scrub item with a rag (DDD-R-30) (7920-205-3570) saturated with dry-cleaning solvent (P-D-680) (6850-C-3285-8012), or dip in solvent and brush clean.
- Wipe with clean rag (DDD-R-30) (7920-205-3570) to insure removal of solvent. D-1

Note. Dry by using dry compressed air.

- Apply a light coat of corrosion preventative compound, lubricating oil, general purpose (VV-L-800) (9150-281-2007) by P-9 dipping or brushing.
- Wrap item with paper volatile corrosion inhibitor (MIL-P-3420) (8135-985-7242). Place dull side of material to the P-18 inside and foil side to outside.
- P-19 Apply a light coat of corrosion preventative compound (MIL-C-16173) (8030-526-1604) by dipping or brushing. Allow to dry before handling. NOTE

#### CONTAINERS:

 $\hbox{E-Bag---Fabricated from (MIL-B-131) (8135-282-0565)}.$ 

Box-Fabricated from (PPP-F-320) (8135-132-9067).

Bag closure—Heat seal.

Box closure—RSC Cartons: Seal the center seams of top and bottom with tape (PPP-T-60) (8135-890-9873). OPF Cartons: Seal the top center seam with tape (PPP-T-60) (8135-890-9873).

<sup>\*\*</sup>Material requirements for 4 weapons.

<sup>\*\*\*</sup>These items will be required in addition to the packaging materials listed above and will be used as needed.

## WTMV50V36SURVIVALEBOOKS.COM

Name	No. req'd	Material	Dimensions	FSN
Ends	4	Plywood Wood Wood	27¼'' x 20¾'' x ¾''	5530-554-870 5530-554-870 5530-554-870 5530-554-870 5510-220-6073 5510-220-6073 5510-220-6214

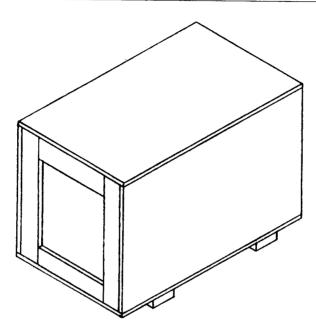


Figure A-42. Shipping container.

### APPENDIX A-43

	FSN ITEM DESCRIPTION  1055-575-0064 Launcher, Rocket 3.5 (M20) W/E  1055-591-0217 Launcher, Rocket 3.5 (M20B1) W/E  1055-840-1841 Launcher, Rocket 3.5 (M20A1) W/E  1055-840-1842 Launcher, Rocket 3.5 (M20A1B1) W/E		
PRE	SERVED:		
	Function: Relates to instructions to be accomplished in preparation of the equipment Mech:  For initials of mechanic or responsible processing personnel to indicate completed.  Insp:  For initials of inspector certifying that function has been completed as indicate or processing personnel.	function	has beer
Step	Function	Mech	Insp
1 2 3 4	<ul> <li>a. Unit Responsibility.</li> <li>Assure that weapon and equipment are in good operating condition.</li> <li>Certify that weapon is free of ammunition.</li> <li>Deliver complete weapon to designated processing area.</li> <li>Unit commander or representative will remain with equipment until acceptance by responsible preservation site personnel.</li> </ul>		
	b. Cleaning, Preservation, Packaging, Packing, and Marking.		
	WARNING		
	Before cleaning and packaging, BE SURE WEAPON IS CLEAR. Do not actuate trigger until weapon has been cleared. Inspect chamber to insure that it is empty and check to see that no ammunition is in position to be introduced. Avoid having live ammunition in vicinity of work area.		
1 2 3 4	Disassemble front barrel from the rear barrel assembly. Clean all metallic surfaces by wiping with rag (DDD-R-30) (7920-205-3570). Clean barrel bores by wiping (DDD-R-30) (7920-205-3570). All ferrous metal surfaces shall be cleaned with a dry cleaning solvent (P-D-680) (6850-285-8012).		
	CAUTION		
	Care shall be exercised to protect mechanism electrical firing assembly and sight reflecting assembly from any solvent or oil.		
5	Dry with compressed air or wiping rag (DDD-R-30) (7920-205-3570) as necessary to accomplish thorough drying.		
6	All cleaned surfaces shall be thoroughly dried prior to preservation.		
7 8	Preserve unpainted surfaces only (VV-L-800) (9150-281-2007).  The sight assembly shall be individually wrapped with barrier material (MIL-B-121) (8135-226-3124) Size 9" x 9" with rubber eyepiece adjacent to the launcher		
9	barrel.  Care shall be exercised when applying barrier material to prevent eyepiece from becoming distorted.		

## W<sub>1</sub>W<sub>2</sub>W<sub>3</sub>SURVIVALEBOOKS.COM

10 11 12 13 14 15	Secure barrier material (MIL-B-121) (8135-226-3124) with (PPP-T-60) tape (8135-890-9873) Size 1" x 16".  Wrap the firing mechanism only with (MIL-B-121) (8135-226-3124) Size 5" x 12".  Secure wrapped firing mechanism with (PPP-T-60) tape (8135-890-9873) Size 2" x 12".  Fabricate a fiberboard box size 33" x 13" x 7" (PPP-F-320) (8135-132-9067).  Cushioning material 2 pieces 13" x 7" (4 required) (MIL-C-7769) (8135-132-9568) shall be located in each end of container.  Cushioning material 2 pieces 13" x 29" (MIL-C-7769) (8135-132-9568) shall be located in bottom of fiberboard container.  Basic Issue Items shall be preserved and packaged as specified in Table A-43-2.	
12 13 14 15	Secure wrapped firing mechanism with (PPP-T-60) tape (8135-890-9873) Size 2" x 12".  Fabricate a fiberboard box size 33" x 13" x 7" (PPP-F-320) (8135-132-9067).  Cushioning material 2 pieces 13" x 7" (4 required) (MIL-C-7769) (8135-132-9568) shall be located in each end of container.  Cushioning material 2 pieces 13" x 29" (MIL-C-7769) (8135-132-9568) shall be located in bottom of fiberboard container.	
14 15 16	Fabricate a fiberboard box size 33" x 13" x 7" (PPP-F-320) (8135-132-9067).  Cushioning material 2 pieces 13" x 7" (4 required) (MIL-C-7769) (8135-132-9568) shall be located in each end of container.  Cushioning material 2 pieces 13" x 29" (MIL-C-7769) (8135-132-9568) shall be located in bottom of fiberboard container.	
16	Cushioning material 2 pieces 13" x 29" (MIL-C-7769) (8135-132-9568) shall be located in bottom of fiberboard container.	
	Duble 155de rooms blair be preserved und packaged as specimed in 1 asie 11 15	
17	Locate items 1 through 4, see Table A-43-2 into a bag (MIL-B-131) (8135-282-0565) 10" x 12".	
18	Heat seal bag.	
19	Secure bag to barrel rear, shoulder piece with (PPP-T-60) (8135-890-9873) tape  2" x 15" (2 pieces required).	
$\begin{bmatrix} 20 \\ 21 \end{bmatrix}$	Locate barrel rear with BII equipment in cushioned container (PPP-F-320) (8135-132-9067).  Separator of cellulosic material, 13" x 29" (PPP-C-843) (8135-855-6969) shall be	
21	located over barrel rear and BII equipment.	
22	Locate barrel front on top of cushioning material (PPP-C-843) (8135-855-6969).	
23	Cushioning material, 2 pieces, 13" x 29" (MIL-C-7769) (8135-132-9568) shall be put on top of boxed rocket launcher.	
24	Close container with pressure sensitive tape (PPP-T-60) (8135-890-9873) 2" x 36" (2 pieces required).	
25	Apply the following information on each fiberboard container with stencil ink, (TT-I-559) (7510-161-0811):	
	Federal Stock Number Item description	
	1 Each	
	Preserved on (month-day-year) for a maximum of 180 days Gross Weight 18.00 Cube 1.960	
26	Assemble a shipping container 54½" x 33¾" x 37¾" (see Figure A-43) with 8D nails (FF-N-105) (5315-010-6507) 6D nails (FF-N-105) (5315-161-8607) and apply skids with 10D nails (FF-N-105) (5315-010-6509).	
27	Pack twenty (20) launcher rockets in assembled shipping container.	
28	Close container with 8D nails (FF-N-105) (5315-010-6507).	
29	Apply three (3) straps girthwise around shipping container (QQ-S-781) (8135-283-0669) %" x 159".	
30 31	Secure strapping with three (3) seals (8135–239–5293).  Apply the following marking in 1" letters on cleated plywood box with stencii ink (TT-I-559) (7510–161–0811):	
	Federal Stock Number Item description 20 Each	
	Preserved on (month-day-year) for a maximum of 180 days Gross Weight 450 lbs Cube 45	
<b>32</b>	Preparation instructions sheet shall be completed and placed in a waterproof envelope (MIL-B-131) (8135-282-0565) 10" x 12" and secured to the item/container in a conspicuous location.	
	c. Deprocessing. Prior to placing this item in service, following receipt, deprocessing action will be in	

Table A-43-1. Packaging Materials List

FSN	Item description	Unit of use qty
*5315-010-6507 *5315-010-6509 *5315-161-8607 *5510-220-6078 *5510-220-6214 *5530-554-8709 6850-285-8012 7510-161-0811 7920-205-3570 8135-132-9568 8135-226-3124 *8135-239-5293 8135-282-0565 *8135-282-0565 *8135-283-0669 8135-855-6969 8135-890-9873 9150-281-2007	Nail, General Purpose (FF-N-105), 8D, 2%" Lg., 50 Pounds Per Carton Nail, General Purpose (FF-N-105), 10D 2%" Lg., 50 Pounds Per Carton Nail, General Purpose (FF-N-105), 6D 1%" Lg., 50 Pounds Per Carton Lumber, Soft Wood (MM-L-751) 1" x 4" Lumber, Soft Wood (MM-L-751) 3" x 4" Plywood, Soft Wood (NN-P-530), ¾" x 48" x 96" Sheet Solvent, Dry Cleaning (P-D-680) 55-Gallon Drum Ink, Marking, Stencil, Black (TT-I-559) 1 Gallon Can Rag, Wiping (DDD-R-30), 50-Pound Bale Fiberboard, Corrugated, (PPP-F-320) 48" x 96" Sheet Cushioning, Bound Fiber (MIL-C-7769) 24" x 72" Sheet Barrier Material, Greaseproof, Waterproof Flexible (MIL-B-121) 36" x 200-Yard Roll Seal, Strapping, Closed Type W/O Ears, ¾", 1.7812 x 0.8075 Wide, 5,000 Per Box Barrier Material, Water-Vaporproofed, Flexible (MIL-B-131) 36" x 200-Yard Roll Barrier Material, Water-Vaporproofed, Flexible (MIL-B-131) 36" x 200-Yard Roll Strapping, Steel, Nailless (QQ-S-781) ¾" x 0.023", 100-Pound Coil Cushioning Material, Cellulosic (PPP-C-843) ¾" x 24" x 167-Foot Package Pressure Sensitive Tape (PPP-T-60) 2" x 60-Yard Roll Corrosion, Preventative Compound, Lubricating Oil, General Purpose (VV-L-800) 55-Gallon	1 lb. ½ lb. ½ lb. 8 bf. 10 bf. 76 sf. 1 oz. (**) (**) 13½ sf. 6½ ft. ½ oyd. 3 ea. ½ yd. ½ yd. 40 ft.

<sup>\*</sup>Material requirements for 20 rocket launchers.

Table A-43-2. Preservation for Basic Issue Items

Item No.	Item Description	Qty	Cleaning	Drying	Preservative	Container size	Container class	Remarks	Mech	Insp
1 2 3 4	Sling, Small Arms Wrench, Combination Tech Manual—TM 9 Tech Manual	1 1 1	C-1 C-1 C-1 C-1		None P-9 None. None	Bag, 4 x 6 Bag, 4 x 6 Bag.				

### EXPLANATION OF CODES

- C-1 Any applicable method not injurious to the item. Normally accomplished by wiping with a dry rag (DDD-R-30) (7920-205-3570).
- C-3 Wipe or scrub item with a rag (DDD-R-30) (7920-205-3570) saturated with dry-cleaning solvent (P-D-680) (6850-285-8012), or dip in solvent and brush clean.
- D-1 Wipe with clean rag (DDD-R-30) (7920-205-3570) to insure removal of solvent.
- P-9 Apply a light coat of corrosion preventative compound, lubricating oil, general purpose (VV-L-800) (9150-281-2007) by dipping or brushing.
- P-18 Wrap item with paper volatile corrosion inhibitor (MIL-P-3420) (8135-985-7242). Place dull side of material to the inside and foil side to outside.
- P-19 Apply a light coat of corrosion preventive compound (MIL-C-16173) (8030-526-1604) by dipping or brushing. Allow to dry before handling.

#### NOTE

#### CONTAINERS:

E-Bag—Fabricated from (MIL-B-131) (8135-282-0565).

Box-Fabricated from (PPP-F-320) (8135-132-9067).

Bag Closure—Heat seal.

Box Closure—RSC Cartons: Seal the center seams of top and bottom with tape (PPP-T-60) (8135-890-9873). OPF Cartons: Seal the top center seam with tape (PPP-T-60) (8135-890-9873).

<sup>\*\*</sup>These items will be required in addition to the packaging materials listed above and will be used as needed.

# WTM SURVIVALEBOOKS.COM

Name	No. req'd	Material	Dimensions	FSN
Ends	2 4 4 2 1 1 3	Wood	57½'' x 37¾'' x ¾''	5510-220-6078 5510-220-6078 5530-554-8709 5530-554-8709 5530-554-8709

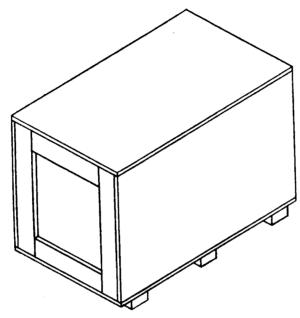


Figure A-43. Shipping container

### APPENDIX A-44

	FSN ITEM DESCRIPTION  1095-726-5657 Pistol, Pyrotechnic AN-M8, W/Mount.		
PRE	SERVED: (Month) (Day) (Year)		
NOT	SERVED FOR A MAXIMUM OF 180 DAYS E: Function: Relates to instructions to be accomplished in preparation of the equipment	for shipn	nent. has been
	Mech: For initials of mechanic or responsible processing personnel to indicate completed.  Insp: For initials of inspector certifying that function has been completed as indicat or processing personnel.		
Step	Function	Mech	Insp
1 2 3	<ul> <li>a. Unit Responsibility.</li> <li>Assure that weapon is in good operating condition.</li> <li>Certify that weapon and containers are free of ammunition and explosives.</li> <li>As directed, weapon complete with tools and equipment will be delivered to designated processing site.</li> <li>Unit Commander, or representative, will remain with equipment until acceptance by responsible preservation site personnel.</li> </ul>		
	b. Cleaning, Preservation, Packaging, Packing, and Marking.		
	WARNING		
	Before cleaning and packaging, BE SURE WEAPON IS CLEAR. Do not actuate trigger until weapon has been cleared. Inspect chamber to insure that it is empty and check to see that no ammunition is in position to be introduced. Avoid having live ammunition in vicinity of work area.		
1	Remove pistol from mount.		
3	Disassemble weapon as necessary to accomplish thorough cleaning. Clean barrel bore, chamber, and other parts of heavy contaminates by wiping with a rag (DDD-R-30) (7920-205-3570), saturated with solvent, cleaning compound (MIL-C-372) (6850-753-4806).		
4	Remove cleaner from bore using swab, small arms cleaning, size $2\frac{1}{2}$ " x $2\frac{1}{2}$ " (1005–288–3565).		
5	Further cleaning of all surfaces shall be accomplished by complete immersion, or, by wiping with rag (DDD-R-30) (7920-205-3570), saturated with solvent, dry cleaning (P-D-680) (6850-285-8012), accompanied by scrubbing and agitation.		
6 <b>7</b>	Position parts to allow complete drainage. Rinse parts in clean solvent, dry cleaning (P-D-680) (6850-285-8012), to remove		
8	residues.  Drain and dry with compressed air, or wipe with a rag (DDD-R-30) (7920-205-3570).		

## W<sub>1</sub>W<sub>2</sub>SURVIVALEBOOKS.COM

Step	Function	Mech	Insp
9	Cleaning of canvas, webbing, synthetic materials, and wood, shall be by any process		
	or combination of processes which will accomplish thorough cleaning without		
	damage to the item(s). Clean by brushing, wiping, etc.		
10	Reassemble weapon.		
11	Metallic surfaces of weapons shall be coated with corrosion preventative compound,		
	lubricating oil, general purpose (VV-L-800) (9150-281-2007), applied by dipping.		
12	Drain excess oil from weapon changing draining position as necessary to accomplish thorough drainage.		
13	Wrap pistol with a 12" x 18" piece of paper, volatile, packaging (MIL-P-3420)		
	(8135-985-7242).		
14	Clean all surfaces of mount by complete immersion, or by wiping with rag (DDD-R-	ļ	
	30) (7920–205–3570), saturated with solvent, dry cleaning (P–D–680) (6850–285–	•	
	8012), accomplished by scrubbing and agitation.		
15	Drain excess solvent from mount.		
16	Rinse mount in clean solvent, dry cleaning (P-D-680) (6850-285-8012), to remove residues.		
17	Drain, and dry with compressed air, or, wipe with rags (DDD-R-30) (7920-205-3570).		
18	The mount shall be coated with corrosion preventative compound, lubricating oil		
	general purpose (VV-L-800) (9150-281-2007), applied by dipping.		
19	Drain excess oil from mount.		
20	Wrap mount with a 6" x 12" piece of paper, volatile, packaging (MIL-P-3420) (8135-985-7242).		
21	Insert wrapped pistol and mount into a 12" x 12" bag (MIL-B-131) (8135-282-0565).		
22	Close bag by heat sealing.		
23	Place sealed bag in a corrugated fiberboard box (PPP-F-320) (8135-132-9067), size 10" x 9\%" x 3\%".		
24	Fill void space of box with cushioning material, cellulosic (PPP-C-843) (8135-855-6969), size 12" x 12" x 3".		
25	Seal center seams of top and bottom with tape, pressure sensitive (PPP-T-60)		
	(8135-890-9873), size 2" x 14" (2 pieces)		
26	Apply the following marking on each unit container with ink, marking, stencil, black (TT-I-559) (7510-161-0811):		
	1095-726-5657		
	Pistol, Pyrotechnic, AN-M8, W/mount		
- [	1 each		
l	Preserved on (month-day-year) for a maximum of 180 days		
	Gross Weight: 4.62 Cube: 0.256		
27	Assemble cleated plywood shipping container, size 31%" x 30%" x 25%", in accord-	[	
	ance with figure A-44, using 8D nails (FF-N-105) (5315-010-6507), 10D nails		
.	(FF-N-105) (5315-010-6509), and 6D nails (FF-N-105) (5315-161-8607).		
28	Place 54 pistols, with mount, unit packaged as above in a shipping container figure A-44.		
9	Close shipping container with 8D nails (FF-N-105) (5315-010-6507).		
30	Secure shipping container with steel strapping (QQ-S-781) (8135-283-0669), size		
	¾" x 128" long, 3 pieces required.		
$1 \mid$	Secure steel strapping with 3 seals, ¾" (8135-239-5293).		

Step	Function	Mech	Insp
32	Apply the following marking on each shipping container with 1" minimum size letters using ink, marking, stencil, black (TT-I-559) (7510-161-0811): 1095-726-5657		
	Pistol, Pyrotechnic, AN-M8, W/mount		
	54 each		
	Preserved on (month-day-year) for a maximum of 180 days		
	Gross Weight 373.00 Cube 19.07		
<b>3</b> 3	Preparation instructions sheets shall be completed and placed in a waterproof envelope (MIL-B-131) (8135-282-0565), size 10" x 12" and secured to the item/container in a conspicuous location.		
	c. Deprocessing.		
	Prior to placing this item in service, following receipt, deprocessing action will be in reverse of checklist above.		

### Table A-44. Packaging Materials List

FSN	Item description	Unit of use qty
1005-288-3565	Swab, Small Arms Cleaning, 2½'' x 2½'', 1,000 per Package	1 ea.
*5315-010-6507	Nail, General Purpose (FF-N-105), 8D, 2%" LG, 50 Pound Carton	⅓ lb.
*5315-010-6509	Nail, General Purpose (FF-N 105), 10D, 2%" LG, 50 Pound Carton	⅓ lb.
*5315-161-8607	Nail, General Purpose (FF-N-105), 6D, 1%" LG, 50 Pound Carton	½ lb.
*5510-220-6078	Lumber, Soft Wood (MM-L-751), 1" x 4"	5 bf.
*5510-220-6214	Lumber, Soft Wood (MM-L-751), 3" x 4"	$5\frac{1}{4}$ bf.
*5530-554-8709	Plywood, Soft Wood, 34" (NN-P-530), 34" x 48" x 96" Sheet	$39  \mathrm{sf}$ .
6850-285-8012	Solvent, Dry Cleaning (P-D-680), 55 Gallon Drum	1 pt.
6850-753-4806	Cleaning Compound Solvent (MIL-C-372), 55 Gallon Drum	1 pt.
7510-161-0811	Ink, Marking, Stencil, Black (TT-I-559), 1 Gallon Can	(**)
7920-205 3570	Rag, Wiping (DDD-R-30), 50 Pound Bale	(**)
8135-132-9067	Fiberboard, Corrugated (PPP-F-320), 48" x 96" Sheet	$4\frac{1}{8}$ sf.
*8135-239-5293	Seal, Strapping, Closed Type W/O Ears, 3/11, 1.7812 x 0.8075 Wide, 5,000 Per Box	3 ea.
8135-282-0565	Barrier Material, Water-Vaporproofed, Flexible (MIL-B-131), 36" x 200 Yard Roll	¼ yd.
*8135-282-0565	Barrier Material water-vaporproofed, Flexible (MIL-B-131), 36" x 200 Yard Roll.	% yd.
*8135-283-0669	Strapping, Steel, Nailless (QQ-S-781), 3/4" x 0.023", 100 Pound Coil	31 ft.
8135-855-6969	Cushioning Material, Cellulosic (PPP-C-843), ¾" x 24" x 167 Foot Per Package	½ ft.
8135-890-9873	Pressure Sensitive Tape (PPP-T-60), 2" x 60 Yard Roll	⅓ ft.
8135-985-7242	Paper, Volatile, Packaging (MIL-P-3420), 36" x 100 Foot Roll	1½ ft.
9150-281-2007	Corrosion, Preventative Compound, Lubricating Oil, General Purpose (VV-L-800), 55 Gallon Drum.	
9310-160-7858	Board, Stencil, UU-S-625, 100 sh	(**)

Name	Qty req'd	Material	Dimensions	FSN
EndSide	2 2 1 1 4 4 2	PlywoodPlywood	, -	5530-554-8709 5530-554-8709 5530-554-8709 5530-554-8709 5510-220-6078 5510-220-6078 5510-220-6214

<sup>\*</sup>Material requirements for 54 pistols w/mount.

\*\*These items will be required in addition to the packaging materials listed above and will be used as needed.

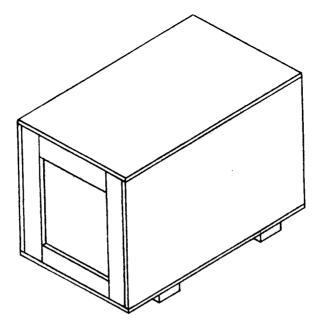


Figure A-44. Shipping container

### APPENDIX A-45

	TOTAL DESCRIPTION		
	FSN ITEM DESCRIPTION		
[	☐ 1095–726–5820 Pistol, Pyrotechnic, AN–M8.		
PRE	SERVED:		
	(Month) (Day) (Year) SERVED FOR A MAXIMUM OF 180 DAYS		
I	E: Function: Relates to instructions to be accomplished in preparation of the equipment Mech: For initials of mechanic or responsible processing personnel to indicate a completed. Insp: For initials of inspector certifying that function has been completed as indicate or processing personnel.	function	has bee
Step	Function	Mech	Insp
	a. Unit Responsibility		
1	Assure that weapon is in good operating condition.		
$egin{array}{c} 1 \\ 2 \end{array}$	Certify that weapon and containers are free of ammunition and explosives.	•	
3	As directed, weapon complete with tools and equipment will be delivered to designated processing site.	l	
4	Unit Commander, or representative, will remain with equipment until acceptance by responsible preservation site personnel.		
	b. Cleaning, Preservation, Packaging, Packing and Marking		
	WARNING		
	Before cleaning and packaging, BE SURE WEAPON IS CLEAR. Do not actuate trigger until weapon has been cleared. Inspect chamber to insure that it is empty and check to see that no ammunition is in position to be introduced. Avoid having live ammunition in vicinity of work area.		
1	Disassemble weapon, as necessary, to accomplish thorough cleaning.		
2	Clean barrel bore, chamber, and other parts, of heavy contaminants, by wiping with rag, wiping (DDD-R-30) (7920-205-3570), saturated with solvent, cleaning compound (MIL-C-372) (6850-753-4806).		
3	Remove cleaner from bore using swab, small arms cleaning, size $2\frac{1}{2}$ x $2\frac{1}{2}$ (1005–288–3565).		
4	Further cleaning of all surfaces shall be accomplished by complete immersion, or, by wiping with rags (DDD-R-30) (7920-205-3570) saturated with solvent, dry cleaning (P-D-680) (6850-285-8012), accompanied by scrubbing and agitation.		
5	Position parts to allow complete drainage.		
6	Rinse parts in clean solvent, dry cleaning (P-D-680) (6850-285-8012), to remove residues.		
7	Drain and dry with compressed air, or, wipe with rag wiping (DDD-R-30) (7920–205-3570).		
8	Cleaning of canvas, webbing, synthetic materials, and wood, shall be by any process, or combination of processes which will accomplish thorough cleaning without damage to the item(s). Clean by brushing, wiping, etc.		
9			

Step	Function	Mech	Insp
10	Metallic surfaces of weapons shall be coated with corrosion preventative compound, lubricating oil, general purpose (VV-L-800) (9150-281-2007), applied	-	
	by dipping.		
11	Drain excess oil from weapon, changing draining position as necessary to accomplish thorough drainage.		
12	Wrap pistol with a 12" x 18" piece of paper, volatile, packaging (MIL-P-3420) (8135-985-7242).		
13	Place each wrapped pistol in a 12" x 12" bag (MIL-B-131) (8135-282-0565).		
14	Close bag by heat sealing.		
15	Place sealed bag in a corrugated fiberboard box (PPP-F-320) (8135-132-9067), size 10" x 9\%" x 3\%".		
16	Fill void space of box with cushioning material, cellulosic (PPP-C-843) (8135-855-6969), size 12" x 12" x "4".		
17	Seal all seams and joints of box with tape, pressure sensitive (PPP-T-60) (8135-890-9873), 2" x 80".		
18	Apply the following markings on each unit container with ink, marking, stencil, black (TT-I-559) (7510-161-0811):		
	1095-726-5820		
	Pistol, Pyrotechnic, AN-M8		
	1 Each		
	Preserved on (month-day-year) for a maximum of 180 days Gross Weight: 3.38 Cube: 0.256		
19	Assemble a cleated plywood shipping container, $31\frac{3}{4}$ x $30\frac{1}{4}$ x $25\frac{3}{4}$ , in accordance		
	with Figure A-45, using 8D nails (FF-N-105) (5315-010-6507), 10D nails (FF-		
	N-105) (5315-010-6509), and 6D nails (FF-N-105) (5315-161-8607).		
20	Place 54 pistols, unit packaged as above, in a shipping container (Figure A-45).		
21	Close shipping container with 8D nails (FF-N-105) (5315-010-6507).		
22	Secure shipping container with steel strapping (QQ-S-781) (8135-283-0669), ¾" x 128" long (3 pieces required).		
3	Secure steel strapping with 3 seals, 3/1" (8135-239-5293).		
24	Apply the following markings on each shipping container with 1" minimum size		
	letters using ink, marking, stencil, black (TT-I-559) (7510-161-0811): 1095-726-5820		
	Pistol, Pyrotechnic, AN-M8		
1	54 Each		
	Preserved on (month-day-year) for a maximum of 180 days Gross Weight: 293.00 Cube: 19.07		
5	Preparation instructions sheets shall be completed and placed in a waterproof envelope (MIL-B-131) (8135-282-0565), size 10" x 12" and secured to the item/container in a conspicuous location.		
	c. Deprocessing.		
	Prior to placing this item in service, following receipt, deprocessing action will be in reverse of check list above.		

Table A-45. Packaging Materials List

FSN	Item description	Unit of use qty
1005-288-3565 *5315-010-6507 *5315-010-6509 *5315-161-8607	Swab, Small Arms, Cleaning, 2½" x 2½", 1,000 per Package	1 ca. - ½ lb. - ½ lb.

TM 750-136

## WWW.SURVIVALEBOOKS.COM

Table A-45. Packaging Materials List-Continued

FSN	Item description	Unit of use qt;
*5510-220-6078	Lumber, Soft Wood (MM-L-751), 1'' x 4''	5 bf.
*5510-220-6214	Lumber, Soft Wood (MM-L-751), 3'' x 4''	5¼" bf.
*5530-554-8709	Plywood, Soft Wood (NN-P-530), 34'' x 48'' x 96'' Sheet	39 sf.
6850-285-8012	Solvent, Dry Cleaning (P-D-680), 55 Gallon Drum	1 pt.
6850-753-4806	Cleaning Compound Solvent (MIL-C-372) 55 Gallon Drum	1 pt.
7510-161-0811	Ink, Marking, Stencil, Black (TT-I-559) 1 Gallon Can	. (**)
7920-205-3570	Rag, Wiping (DDD-R-30), 50 Pound Bale	(**)
8135-132-9067	Fiberboard, Corrugated (PPP-F-320), 48" x 96" Sheet	. 41/8 sf.
*8135-239-5293	Seal, Strapping, Closed Type W/O Ears, 34", 1.7812 x 0.8075 Wide, 5,000 per Box	3 ea.
8135-282-0565	Barrier Material. Water Vaporproofed, Flexible (MIL-B-131), 36'' x 200 Yard Roll	_  ¼ yd.
*8135-282-0565	Barrier Material, Water Vaporproofed, Flexible (MIL-B-131), 36" x 200 Yard Roll.	_ ⅓ yd.
*8135-283-0669	Strapping, Steel, Nailless (QQ-S-781), 34" x 0.023", 100 Pound Coil	_  31 ft.
8135-855-6969	Cushioning Material, Cellulosic (PPP-C-843), 3/11 x 2411 x 167 Foot Package	. ⅓ ft.
8135-890-9873	Pressure Sensitive Tape (PPP-T-60) 2" x 60 Yard Roll	_  ⅓ yd.
8135-985-7242	Paper, Volatile, Packaging (MIL-P-3420) 36" x 100 Foot Roll	_\ 1½ ft.
9150-281-2007	Corrosion, Preventative Compound, Lubricating Oil, General Purpose, (VV-L-800), 55 Gallon	1 pt.
•	Drum	
9310-160-7858	Board, Stencil, UU-S-625 100 sh	_ (**)

Name	No. Req'd	Material	Dimensions	FSN
EndSide	2 2 1 1 4 4 2	Plywood Plywood Wood Wood	1	5530-554-8709 5530-554-8709 5530-554-8709 5530-554-8709 5510-220-6078 5510-220-6214

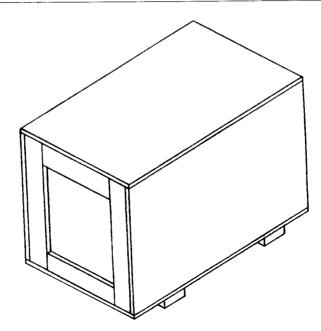


Figure A-45. Shipping container

<sup>\*</sup>Material requirements for 54 pistols.

\*\*These items will be required in addition to the packaging materials listed above and will be used as needed.

### APPENDIX A-46

	FSN ITEM DESCRIPTION  1095-897-8755 Rack Storage, Small Arms.		
PRE	SERVED:		
PRES	SERVED FOR A MAXIMUM OF 180 DAYS		
ľ	Function: Relates to instructions to be accomplished in preparation of the equipment Mech:  For initials of mechanic or responsible processing personnel to indicate a completed.  For initials of inspector certifying that function has been completed as indicate or processing personnel.	lunction	nas deei
Step	Function	Mech	Insp
1 2 3	<ul> <li>a. Unit Responsibility.</li> <li>Assure that arms racks are in good operating condition.</li> <li>Deliver complete arms rack to designated processing site.</li> <li>Unit Commander, or representative will remain with arms rack until acceptance by responsible preservation site personnel.</li> </ul>		
1	b. Cleaning, Preservation, Packaging, Packing, and Marking. Clean grease and any other foreign substance from surfaces of arms rack with rags (DDD-R-30) (7920-205-3570) saturated with solvent, dry cleaning (P-D-680) (6850-285-8012).		
2	Locking bar shall be located in the lower position of the rack assembly, placed in the 45° locking position.		
3	Secure locking bar with wire, 8" long (2 pieces required) (QQ-W-461) (9505-782-5566) placed thru the locking bar hole and the hole provided in the rack.		
4	Apply the following information on a tag (UU-T-81) (8135-178-9193): 1095-897-8755 Rack, Storage, Small Arms 1 Each		
	Preserved on (month-day-year) for a maximum of 180 days Gross Weight: 76. Cube: 19.38		
5	Assemble a pallet, 48" x 69" (for Bill of Materials, see fig. A-46) with 8D nails (FF-N-105) (5315-010-6507).		
6	Pack 4 arms racks flat on pallet.		
7	Place a 48" x 69" x ½" plywood board on top of the 4 racks (NN-P-530) (5530-618-6958).		
8	Apply 4 steel strapping bands (QQ-S-781) (8135-283-0669) two lengthwise, size $3''' \times 240''$ (2 required) and two girthwise, size $3''' \times 192''$ (2 required).		
9	ink (TT-I-559) (7510-161-0811): 1095-897-8755		
	Rack, Storage, Small Arms 4 Each Preserved on (month-day-year) for a maximum of 180 days Gross Weight: 380 Cube: 90		

## \*\*W5W36SURVIVALEBOOKS.COM

Step	Function	Mech	Insp
11	Preparation instructions sheets shall be completed and placed in a waterproof envelope (MIL-B-131) (8135-282-0565) size 10" x 12" and secured to the item/container in a conspicuous location.		
	<ul> <li>c. Deprocessing.</li> <li>Prior to placing this item in service, following receipt, deprocessing action will be in reverse of checklist above.</li> </ul>		

### Table A-46. Packaging Materials List

FSN	Item description	Unit of use qty
*5315-010-6507 *5510-220-6078 *5510-220-6194 *5530-618-6958 6850-285-8012 7510-161-0811 7920-205-3570 8135-178-9193 *8135-239-5293 *8135-282-0565 *8135-283-0669	Nail, General Purpose (FF-N-105), 8D, 23%" Lg., 50 Pound Carton.  Lumber, Soft Wood (MM-L-751), 1" x 4".  Lumber, Soft Wood (MM-L-751), 2" x 4".  Plywood, Soft Wood (NN-P-530), ½" x 48" x 96" Sheet.  Solvent, Dry Cleaning (P-D-680), 55 Gallon Drum.  Ink, Marking, Stencil, Black (TT-I-559), 1 Gallon Can.  Rag, Wiping (DDD-R-30), 50 Pound Bale.  Tag, Blank, Cloth White (UU-T-81), 6½" x 3½", 100 per Package.  Seal, Strapping, Closed Type, W/O Ears, ¾" 1.7812 x 0.8075 Wide, 5,000 per Box.  Barrier Material, Water-vaporproof, Flexible (MIL-B-131), 36" x 200 Yard Roll.  Strapping, Steel, Nailless, ¾" x 0.023" (QQ-S-781), 100 Pound Coil.	6 bf. 46 sf. 1 qt. ½ oz. 1 lb. 4 ea. 4 ea.
9505-782-5566 9310-160-7858	Wire Steel, RD Zinc-Coated (QQ-W-461), 50 Pound Coil  Board, Stencil (UU-S-625) 100 sh	72 ft. ½ yd. (**)

Name	No. req'd	Material	Dimensions	FSN
Stringers Deck Board Frame Members Top	1	Plywood Wood	2" x 4" x 48"	5510-220-6194 5530-618-6958 5510-220-6078 5530-618-6958

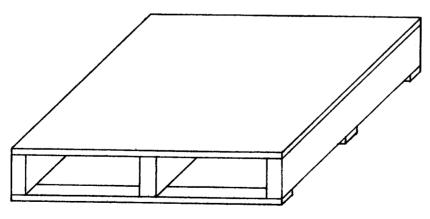


Figure A-46. Shipping Pallet.

<sup>\*</sup>Material requirements are for 4 gun racks.

\*\*These items will be required in addition to the packaging materials listed above and will be used as needed.

## WWW.sclfRhevstrytaAlf.FBrOOKS.COM

W. C. WESTMORELAND, General, United States Army, Chief of Staff.

### Official:

KENNETH G. WICKHAM, Major General, United States Army, The Adjutant General.

### Distribution:

Active Army:

To be distributed in accordance with DA Form 12-34 (qty rqr block No. 28) requirements for TB 750-951-series.

ARNG: None. USAR: None.